

Budapest University of Technology and Economics


Faculty of Transportation Engineering and Vehicle Engineering

Vehicle Engineering Master Programme

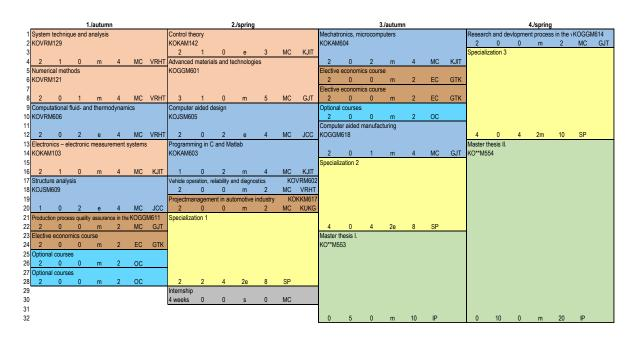
Curriculum

Valid from September 2018

Vehicle Engineering Master Programme start in February



Vehicle Engineering Master Programme start in September



Version: 03. 12. 2019.

Specializations

AArnenaca	VAHICIA	andinaar	specialization
		CHAILICCE	Specialization

										_	,									
														Aircraft KOVRN		s II.				
Advance	-	t Theor	у				Aircraf KOVR	-	and pr	oductio	n II.				.002					
KOKIII	1020				0.5		NOVI					0.0								
2 Aircroft	1 decion o	0	e dustion I	4	SP	VRHT	2 Airorof	0 t analysi	2	е	4	SP	VRHT	2	0	2		7	SP	VRHT
Aircraft (uesigii a	anu proc	JUCUOITI				Alicial	lanaiys	S I.					J	U		m	- 1	or	VKITI
KOVRM	629						KOVR	M631						Project						
														KOVRN	1633					
2	0	2	е	4	SP	VRHT	2	0	2	е	4	SP	VRHT	0	1	2	m	3	SP	VRHT

Automated material handling system specialization

											•	•		Design	of mate	rial han	dling ma	chines	- projec	t
														KOALN	1643					
Simul	ation of te	chnical	systems	;			Desigr	n of mat	erial ha	ndling ı	machin	e desig	ın							
KOAL	M645						KOKA	M627												
														2	2	0	m	5	SP	ALRT
2	1	1	е	4	SP	ALRT								Design	method	ls of mat	terial ha	ndling s	ystems	
Mach	ine Intellig	gence					2	2	1	е	5	SP	ALRT	KOALN	1642					
KOAL	M644						Desigr	n metho	ds of dr	ive syst	ems									
							KOALI	M646												
2	2	0	е	4	SP	ALRT	2	1	0	е	3	SP	ALRT	1	2	1	m	5	SP	ALRT

Automotive vehicle engineer specialization

														Engine KOGGI	-	II.				
Suspen	sion de	sign					Engine	design	ıl.											
KOGJN	/613						KOGG	M670												
														2	0	2	m	5	SP	GJT
2	0	2	е	4	SP	GJT	2	0	2	е	4	SP	GJT	Mechai	tronic de	esign of	vehicle	systems		
Instrum	ental tes	sts for m	otor veh	icles, n	neasure	ment tec	Transr	nission	system	design				KOGGI	M622					
KOGGI	M668						KOGJI	M612												
0	0	4	m	4	SP	GJT	2	0	2	е	4	SP	GJT	2	0	2	m	5	SP	GJT

Mobile machinery and construction equipment engineer specialization

IVIO	DIIG	IIIc		HEI	y a	nu c	OH	รถ บ	ictic	ווו	₹qu	ıpıı	IGH	ı e ii	girit	EEI	She	Ula	IIZa	UOH
														Constru	uction m	achiner	y design	ı - proje	ct	
														KOALN	1674					
Simula	ation of te	chnica	l system:	s			Machi	nes of o	construc	ction ma	aterial p	oroduct	ion							
KOALI	M645						KOALI	M672												
														2	2	0	m	5	SP	ALRT
2	1	1	е	4	SP	ALRT								Constru	uction m	echaniz	zation pr	oject pla	anning i	methods
Machi	ne Intelli	gence					2	2	1	е	5	SP	ALRT	KOALN	1673					
KOALI	M644						Desig	n metho	ds of di	rive syst	ems									
							KOALI	M646												
2	2	0	е	4	SP	ALRT	2	1	0	е	3	SP	ALRT	1	2	1	m	5	SP	ALRT

Naval vehicle engineer specialization

						ı va ı	ai v	Cili	CIC	CIT	9111	CCI	J۲	COIC	11120	atioi					
															Ship hy KOVRI	drodyna 1626	mics				
The	eory o	f Ships	III.					Ship m	otions						Ī						
KO۱	VRM6	616						KOVRI	M624						1	1	1	m	4	SP	VRHT
2	2	1	0	е	3	SP	VRHT								Ship st	rength					
Ship	o des	ign						2	1	1	е	4	SP	VRHT	KOVRI	<i>I</i> 621					
KO۱	VRM6	615						Design	of plea	sure cr	aft										
								KOVRI	M625						1	1	1	m	4	SP	VRHT
															Project	work				KO	VRM628
2	2	2	0	е	5	SP	VRHT	2	1	0	е	4	SP	VRHT	0	1	1	m	2	SP	VRHT

Railway vehicle engineer specialization

		2	m	10	SP	VRHT	KOVRI	M619	0	е	3	SP	VRHT	KOVJM	1409 0	0	е		SP	VRHT
							Tractio		hanics					Operati		ilway vel	nicles			
							3	1	0	е	5	SP	VRHT	3	1	0	е	5	SP	VRHT
							KOVRI		, ou . o u c					KOVRI		, 0,0.0	u j u			
							Diesel	and ele	ectric tra	ection				Railwa	v vehicle	system	dvnami	ns		
KOVRM	607			·																
Design a																				

Road and traffic safety engineer specialization

							••••			., -		• •								
														Accider KOGGI	•	sis II., sir	nulation	method	ds	
Road	safety, led	islative	environ	ment. h	uman fa	ctors	Accide	nt anal	vsis I fo	orensic	proces	ses		1						
KOGO	,, ,	,					KOGG		, ,											
														2	0	2	m	5	SP	GJT
2	0	2	е	4	SP	GJT	2	0	2	е	4	SP	GJT	Vehicle	evaluat	ion, trafl	ic enviro	onment		
Instrur	nental tes	sts for m	notor veh	icles, n	neasure	ment tec	Dynam	ics of v	ehicle,	active-	and pas	ssive sa	fety	KOGJN	1640					
KOGO	6M668						KOGJI	M641												
0	0	4	m	4	SP	GJT	2	0	2	е	4	SP	GJT	2	0	2	m	5	SP	GJT

Vehicle automation engineer specialization

									•	٠ز	g	<i>-</i>	~~`	<i>-</i> 0.0	~					
														Reliabil	ity, Safe	ty and S	ecurity i	n the Ve	hicle In	dustry
														KOKAN	1660					
Environ	ment Se	ensing i	n the Ve	hicle In	dustry		Discre	te Conti	rol Desi	gn				2	0	0	m	3	SP	KJIT
KOKAN	1656						KOKA	M658						Design	of Vehic	le Autor	mation S	Systems		
														KOKAN	1661					
2	0	2	е	4	SP	KJIT	2	0	2	е	4	SP	KJIT							
Vehicle	automa	tion sys	stems				Advan	ced Driv	er Assi:	stance	System	3								
KOGGI	M659						KOGG	M657												
2	0	2	е	4	SP	GJT	2	0	2	е	4	SP	GJT	2	0	4	m	7	SP	KJIT

Vehicle manufacturing and repairing engineer specialization

	٧,	J1 110	,,,,,,,,,,,,,,,,,,,,,,,,,,,,,,,,,,,,,,,	Hai	iuic	iolu	6	j ai	ıu ı	·γ	A11 11	יט ע	,, ,9,		/I V	poo	IUIIZ	·au	<i>)</i>	
														Measu	ement	systems	in vehic	le manı	ufacturir	ng
														KOGGI	M652					
Surface	Engine	ering					Constr	uction o	of vehic	le manu	ıfacturii	ng syste	ems I.	1						
KOGGI	M647						KOGG	M649												
														2	0	2	m	5	SP	GJT
2	0	2	е	4	SP	GJT	2	0	2	е	4	SP	GJT	Constru	iction of	fvehicle	manufa	cturing	systems	s II.
Practice	e in tech	nology	of manu	facturin	ig and m	aterials	Fixing	and sea	aling					KOGGI	M651					
KOGGI	M648						KOGG	M650												
0	2	2	е	4	SP	GJT	2	0	2	е	4	SP	GJT	2	0	2	m	5	SP	GJT

Vehicle structure engineer specialization

																	control	technics			
															KOJSN	1666					
	Mechai	nics of s	uperstru	cture m	aterials	;		Structu	ıral vibr	ations											
	KOJSM	1663						KOJSN	<i>1</i> 665												
															2	0	2	m	5	SP	JSZT
ı	2	0	2	е	4	SP	JSZT	2	0	2	е	4	SP	JSZT	Vehicle	superst	ructure	design			
ſ	Require	ements fo	or super	structur	e desig	ners		Supers	tructur	e prelim	inary d	esign			KOJSN	1667					
	KOJSM	1662						KOJSN	<i>1</i> 664												
	0	2	2	е	4	SP	JSZT	2	0	2	е	4	SP	JSZT	2	0	2	m	5	SP	JSZT

Vehicle system engineer specialization

												•		Vehicle KOVJM	system 1437	informa	ntics			
Measure	ement to	echniqu	es and s	signal p	rocessi	ng in veh	Vehicle	syster	n dynar	nics and	d contro	ol								
KOKAM	635						KOVRI	M636												
														2	0	2	m	5	SP	VRHT
														Vehicle	simulat	tion and	optimis	ation		
														KOVRN	1638					
													KJIT							
4	0	2	е	8	SP	KJIT	3	2	1	е	8	SP	VRHT	2	2	0	m	5	SP	VRHT

Aircraft maintenance and repair specialization

													•		Aircraft M KOVRM6		ice and [Occumer	itation		
,	dvance	d Flight	Theories	and Air	craft Str	uctures		Airwort	niness F	Requirer	nents										
ı	KOVRM	639						KOVRI	<i>1</i> 641												
	1	0	2	V	3	SP	VRHT	0	0	2	f	3	SP	VRHT							
,	Aircraft S	Systems	and Avio	nics				Aircraft	Design	Steps a	and Man	ufacturir	ng		3	0	2	f	6	SP	VRHT
ı	KOVRM	640						KOVRI	<i>1</i> 642						Detailed I	Maintena	nce Prod	cess Pro	cedure		
															KOVRM6	i44					
	1	2	2	٧	5	SP	VRHT	4	0	2	٧	5	SP	VRHT	1	0	2	f	4	SP	VRHT

Version: 03. 12. 2019.

Course description explanation

1. Subject name	official name of the subject
2. Subject name in Hungarian	official name of the subject in Hungarian
3. Role	role of the subject in the curriculum, MC - mandatory; SP - specialization; EC - elective economics; OC - optional course
4. Code	Neptun code of the subject (with BME prefix)
5. Evaluation type	type of academic performance assessment, e - exam grade; m - mid-term grade
6. Credits	credit value of the subject
7. Weekly contact hours	number of weekly (term-based) teaching hours for students by lecture, practice and lab
8. Curriculum	master programs related to the subject,: A - Autonomous Vehicle Control Engineering J - Vehicle Engineering K - Transportation Engineering L - Logistics Engineering
9. Working hours for fulfilling the requirements of the subject	contact hours – personal appearance at classes in a university preparation for seminars – preparation at home for the classes homework – preparation of homework and other assignments for the classes reading written materials – reviewing and understanding the taken lessons at home midterm preparation – recommended preparation time at home for the midterm test during the semester exam preparation – recommended preparation time at home for the exam
10. Department	name of responsible department for managing the subject
11. Responsible lecturer	name of the person in charge of the subject (subject coordinator)
12. Lecturers	name of all lecturers of the subject
13. Prerequisites	predefined criteria for registering the subject
14. Desciption of lectures	detailed content of the lecture type course
15. Description of practices	detailed content of the practice type course
16. Description of laboratory practices	detailed content of the laboratory practice type course
17. Learning outcomes	results to achieve at the end of the learning process, grouped by competence
18. Requirements	requirements for passing the subject, aspects of performance evaluation, way to determine a grade (obtain a signature)
19. Retake and delayed completion	opportunity for repeat/retake and delayed completion
20. Learning materials	notes, textbooks, suggested literature, recommended learning support materials in printed or electronic form

Curriculum Supplement

All questions and conditions that regulate the study progress should be defined in this Supplement to the Curriculum. Thus, the Curriculum Supplement (curriculum appendix) contains the system of subject prerequisites, the rules for the selecting specializations, the description of the conditions for the preparation of the Master thesis and the final examination, as well as the order of the final exam.

The subject prerequisite system expresses the connections between the subjects:

- In the absence of a *strong* or a *weak* prerequisite, it is not possible to enroll in the subject, and no exceptions can be given, as it reflects the professional conditions of effective education. In the case of *co-requisite* subjects (simultaneous enrollment of two subjects in prerequisite connection), if the subject having a co-requisite subject is not fulfilled in the given semester, consequently the co-requisite subject also cannot be completed in that semester.
- In the absence of the *recommended* prerequisite, the course can be enrolled, but it should be noted that the course is preferably assumes knowledge from the recommended prerequisite subject.
- 1. The specific subject prerequisites are included in the subject datasheets.
- 2. There are no general rules for the selection of specialization and for specialization subjects.
- 3. Enrollment rules for the Master thesis subjects in all specializations:

The **prerequisite for enrollment in the Master thesis I. course** are the completion of compulsory courses covering all the basic natural scientific knowledge in the recommended curriculum (i.e. mandatory courses marked with pink background) and the collection of a minimum of 56 credits.

The prerequisite for enrollment in the Master thesis II. course are the completion of compulsory courses covering all the basic natural scientific knowledge included in the recommended curriculum (i.e. mandatory courses marked with pink background) and the collection of a minimum of 84 credits. The Master thesis I. course can be enrolled simultaneously as corequisite, in which case the above cumulative acquired credits must be achieved by completing another subjects according to the recommended curriculum. A further condition is the completion of the 4-week internship in case of full time master study.

4. Criteria for taking the final examination:

Completion of all subjects included in the recommended curriculum, including optional subjects (all together at least 120 credits), submitting the Master thesis and, in the case of a full-time master study, fulfillment of all criterion requirements in the curriculum (4 weeks of internship).

5. Final examination order:

The final examination in front of the Final Examination Board consists of **defending the Master thesis** and **passing oral final exams from three subjects** (or subject groups). The final exam subjects (or subject groups) are assigned by the Department responsible for the specialization. The subjects must be selected partly from the professional core subjects, and from the specialization subjects, so that each subject has a minimum credit value of 3 and the knowledge of the three subjects (or subject groups) is **at least 15 credits in total**.

4. Code	KOGGM654	szakértői eljárások 5. Evaluation type		3. Role	sp
		5. Evaluation type			
7. Weekly contact hours 2	2/40\ looturo		V	6. Credits	4
	2(10) lecture	0(0) practice	2(11) lab	8. Curriculum	J
9. Working hours for fulfilling	g the requiremen	ts of the subject			120 hours
Contact hours	56 hours	Preparation for seminars	18 hours	Homework	18 hours
Reading written materials	8 hours	Midterm preparation	10 hours	Exam preparation	10 hours
10. Department	Department of Au	tomotive Technologies	}		
11. Responsible lecturer	Dr. Török Árpád				
12. Lecturers	Dr. Melegh Gábor	, Dr. Török Árpád, Vida	a Gábor		

14. Description of lectures

Technical causes of accidents, vehicle and engine malfunctions: The most common high-risk vehicle and engine failures, fault finding process based on damage, determination of technical responsibility, conclusions, avoidance options. The role of the vehicles, the interpretation of the technical fault, the analysis of the technical accidents, the influence of the subjective causes. Assessment of Accident Forms: Major Accident Forms and Conclusions from Post-Accident Status. Pedestrian Accidents, Basic Computational Opportunities, step outs like accidents, Accidents in Limited Visual circumstances, proving attempts. Vehicle collisions: The basic contexts of the collision, vehicle deformations and damage patterns, energy grid, basics of collision calculation, edits, main procedures.

15. Description of practices

16. Description of laboratory practices

Applying the relationships and procedures learned during the lectures during the analysis of specific tasks and accidents...

17. Learning outcomes

a) Knowledge:

- The student is familiar with the legal framework needed to understand the legal environment of road safety.
- The student has to know the basic components of the process of legislation and law enforcement.
- The student has to know the basic purpose and means of transport law.
- The student has to know the online and printed aids and applications needed to apply traffic law.

b) Skills:

The student is able to interpret the related legislation. The student is able to apply and use relevant traffic laws.

c) Attitude:

- The student aims to maximize their abilities by making their studies at the highest possible level, proficient and independent.
- The student aims to cooperate with the instructor and the other students to improve knowledge.
- The student aims to continue to imrpove the knowledge of the material parts of the lessons through continuous independent learning. The student aims to provide accurate, error-free and precise work.
- The student aims to use the information technology and computing tools (word processing computer software, mathematical software, image editing software, etc.), but also seeks to use classical devices (paper, ruler, pencil, hand-held calculator, editing, etc.). The student aims to get to know and routinely use the tools needed to solve the tasks.

d) Autonomy and responsibility:

- The student is responsible for setting an example forthe other students rgarding the quality of its work and ethical standards.
- The student applies the knowledge acquired during the course in a responsible manner with regard to their validity limits.
- The student accepts openly the grounded critical remarks.
- The student accepts the framework for cooperation, can do its job independently or as part of a team, depending on the situation.

18. Requirements, way to determine a grade (obtain a signature)

During the semester 1 midterm test has to be completed with more the 50 % of the maximal points. The conditions for obtaining the signature are the completing the midterm test, attending all labs and submitting the homework on accepted level. Final outcome of the subject is defined by the result of the mid-term exam in 30% proportion, the homework in 20% proportion, and the final exam in 50% proportion. All requirements have to be fulfilled to successfully finish the subject.

19. Retake and delayed completion

The midterm test can be retaken once. The homework can be delivered once additionally. One lab can be done once additionally.

20. Learning materials

Slides and presentation notes

2. Subject name in Hungarian	Ralesetelemzés				
3	Dalescicientizes	II, szimulációs módszei	3. Role	sp	
4. Code	KOGGM655	5. Evaluation type	f	6. Credits	5
7. Weekly contact hours	2(10) lecture	0(0) practice	2(11) lab	8. Curriculum	J
9. Working hours for fulfilling	ng the requireme	nts of the subject			150 hours
Contact hours	56 hours	Preparation for seminars	18 hours	Homework	24 hours
Reading written materials	42 hours	Midterm preparation	10 hours	Exam preparation	0 hours
10. Department	Department of A	utomotive Technologies	S		
11. Responsible lecturer	Dr. Török Árpád				
12. Lecturers	Dr. Melegh Gábo	or, Dr. Török Árpád, Vid	a Gábor		

14. Description of lectures

Description of Collision Models Used in Vehicle Dynamic Simulation Software Suitable for Accident Reconstruction. Examination and analysis of complete, regular and irregular vehicle motion processes by simulation methods: determination of the range of required input parameters, delimitation of the questions to be answered based on the available parameters, interpretation of probability statements. Parameter sensitivity analysis of simulation results. Evaluation, analysis, interpretation, and plausibility of the results provided by simulation software.

15. Description of practices

16. Description of laboratory practices

To deepen the knowledge acquired during the lectures by solving real tasks with simulation software.

17. Learning outcomes

a) Knowledge:

- The student is familiar with the legal framework needed to understand the legal environment of road safety.
- The student has to know the basic components of the process of legislation and law enforcement.
- The student has to know the basic purpose and means of transport law.
- The student has to know the online and printed aids and applications needed to apply traffic law.

b) Skills:

The student is able to interpret the related legislation. The student is able to apply and use relevant traffic laws.

c) Attitude:

- The student aims to maximize their abilities by making their studies at the highest possible level, proficient and independent.
- The student aims to cooperate with the instructor and the other students to improve knowledge.
- The student aims to continue to imrpove the knowledge of the material parts of the lessons through continuous independent learning. The student aims to provide accurate, error-free and precise work.
- The student aims to use the information technology and computing tools (word processing computer software, mathematical software, image editing software, etc.), but also seeks to use classical devices (paper, ruler, pencil, hand-held calculator, editing, etc.). The student aims to get to know and routinely use the tools needed to solve the tasks.

d) Autonomy and responsibility:

- The student is responsible for setting an example forthe other students rgarding the quality of its work and ethical standards.
- The student applies the knowledge acquired during the course in a responsible manner with regard to their validity limits.
- The student accepts openly the grounded critical remarks.
- The student accepts the framework for cooperation, can do its job independently or as part of a team, depending on the situation.

18. Requirements, way to determine a grade (obtain a signature)

During the semester 1 midterm test has to be completed with more the 50 % of the maximal points. The conditions for obtaining the signature are the completing the midterm test, attending all labs and submitting the homework on accepted level. Final outcome of the subject is defined by the result of the mid-term exam in 30% proportion, the homework in 20% proportion, and the final exam in 50% proportion. All requirements have to be fulfilled to successfully finish the subject.

19. Retake and delayed completion

The midterm test can be retaken once. The homework can be delivered once additionally. One lab can be done once additionally.

20. Learning materials

Slides and presentation notes

Version: 03. 12. 2019.

BUDAPEST UNIVERSITY OF TECHNOLOGY AND ECONOMICS Faculty of Transportation Engineering and Vehicle Engineering

1. Subject name	Advanced	d Driver Assis	stance S	ystems		
2. Subject name in Hungarian	Vezetéstámogató	ó rendszerek	3. Role	sp		
4. Code	KOGGM657	5. Evaluation type	V	6. Credits	4	
7. Weekly contact hours	2(10) lecture	0(0) practice	2(11) lab	8. Curriculum	J	
9. Working hours for fulfill	ing the requiremen	nts of the subject			120 hours	
Contact hours	56 hours	Preparation for seminars	18 hours	Homework	28 hours	
Reading written materials	8 hours	Midterm preparation	0 hours	Exam preparation	10 hours	
10. Department	Department of Au	utomotive Technologies	<u> </u>			
11. Responsible lecturer	Dr. Tihanyi Viktor	r				
12. Lecturers	Dr. Tihanyi Viktor	r, Dr. Szalay Zsolt, Dr.	Török Árpád			
	()					
13. Prerequisites	-(-),-; -(-),-; -(-)-,					

14. Description of lectures

The target is to present driver assistant systems and automated driving functions. The levels of automation according to SAE. Brief overview about vehicle dynamics. Driver assistance system overview on the stabilization level. Typical DAS systems, like AEBS, LDW, LKA available at present vehicles. Outlook on future advanced driver assistance systems at higher automation levels.

15. Description of practices

16. Description of laboratory practices

The task is to work out an ADAS related topic including realization, testing and documentation.

17. Learning outcomes

- a) Knowledge:
 - Knowledge of ADAS systems.
- b) Skills:
 - Ability to develop ADAS systems.
- c) Attitude:
 - Openness to new opportunities in the field.
- d) Autonomy and responsibility:
 - Participate in solving independent tasks.

18. Requirements, way to determine a grade (obtain a signature)

An individual task fullfilment is required for the signiture. The final mark will be provided taking the exam result and the individual task result into account with weighted average of 60-40%.

19. Retake and delayed completion

Individual taks replacement one.

20. Learning materials

Slides

BUDAPEST UNIVERSITY OF TECHNOLOGY AND ECONOMICS Faculty of Transportation Engineering and Vehicle Engineering

Subject description

Version: 03. 12. 2019.

1. Subject name	Advance	d Flight Theo	ries and	Aircraft Structu	ıres
2. Subject name in Hungarian	Fejlett repüléselr	nélet és repülőgép szei	3. Role		
4. Code	KOVRM639	5. Evaluation type	V	6. Credits	3
7. Weekly contact hours	1(5) lecture	0(0) practice	2(10) lab	8. Curriculum	J
9. Working hours for fulfill	ing the requireme	nts of the subject			90 hours
Contact hours	42 hours	Preparation for seminars	4 hours	Homework	0 hours
Reading written materials	14 hours	Midterm preparation	20 hours	Exam preparation	10 hours
10. Department	Department of A	eronautics, Naval Archi	tecture and Ra	ilway Vehicles	
11. Responsible lecturer	Jankovics István				
12. Lecturers	Jankovics István	, Dr. Rohács József, Dr	. Beneda Károl	ly	

14. Description of lectures

Basics of aerodynamics, main principles, aero coefficients. Theory of operation of gas turbine engines, types of engines (turbofan, turboprop, etc.), systems of engines. Basics of flight mechanics, aircraft controls (primary, secondary), stability of aircraft. Structures: Airworthines requirements, construction methods. Fuselage, wings, stabilisers, controls, undercarriage systems, engine mount and nacelles.

15. Description of practices

16. Description of laboratory practices

Solving lab based computational tasks connected with the themes of the lectures.

17. Learning outcomes

- a) Knowledge:
 - Understands and knows basic principles of modern aircraft, the relevant physical disciplines, the structures in general, airworthiness requirements and limitations of aircraft.
- b) Skills:
 - Able to estimates the effects of his/her work on operation of aircraft.
- c) Attitude:
 - Open minded, self-confident, focusing on aviation safety.
- d) Autonomy and responsibility:
 - Participate in solving independent tasks.

18. Requirements, way to determine a grade (obtain a signature)

There will be a midterm exam during the semester about the material given by the lecturer till that time. The midterm exam can be repeated once during the semester in case of absence or having grade unsatisfactory. The semester work is accepted and the signature is given only in case of a successfull midterm exam. The subject is finished by exam about the full material given by the lecturer. The final grade is the grade given for the exam.

19. Retake and delayed completion

The midterm exam can be repeated once in a semester in case of absence or unsatisfactory results. There is an extra option to complete the midterm exam in the supplementary week (the week followed by the semester directly) in case of absence or unsatisfactory results besides paying the administration fee.

20. Learning materials

The given materials by the lecturer.

1. Subject name	Advanced	d Flight Theo	ry		
2. Subject name in Hungarian	Fejlett repüléselr	nélet		3. Role	sp
4. Code	KORHM620	5. Evaluation type	V	6. Credits	4
7. Weekly contact hours	2(9) lecture	1(5) practice	0(0) lab	8. Curriculum	J
9. Working hours for fulfill	ing the requireme	nts of the subject			120 hours
Contact hours	42 hours	Preparation for seminars	8 hours	Homework	15 hours
Reading written materials	40 hours	Midterm preparation	0 hours	Exam preparation	15 hours
10 Donartmont	Department of A	oronautica Naval Arabi	tooture and Do	ailway Vahialaa	
	•	•	lecture and Ka	aliway veriicles	
<u> </u>					
10. Department 11. Responsible lecturer 12. Lecturers	Dr. Rohács Józs	eronautics, Naval Archi ef ef, Jankovics István Ró		ailway Vehicles	
13. Prerequisites	-(-),- ; -(-),-;				

14. Description of lectures

Aerodynamic summary: Lift, drag and components, profiles, aerodynamic characterization, finite wing theory, aerodynamics of cylindrical bodies, high-speed aerodynamics, supersonic flight, aerodynamic characterization of aircraft. Flight mechanics summary: characterization of propulsion, airplane performance, load and speed, elevation curves, stability, spatial displacement of aircraft, flight dynamics and control, aeroelastic phenomena. Aerodynamic factors: determination of aerodynamic factors, derivative factors, stationary aerodynamics, aerodynamic models, determination of aerodynamic characteristics by numerical methods. Nonlinear and statistical flight dynamics. Nonlinearities. Parameter Uncertainty System Analyzes. Stochastic, controlled flight mechanics and dynamic models. Critical Flight Modes. Examination and control of airplane post-crash movement. Bifurcation analysis. Practical implementation of thrust control. Investigation of the thrust direction of a controlled airplane after a downhill motion. chaotic attractors. New ways to control aircraft. Passive and active control. Advanced control procedures, student, adaptive, integrated, robust, error tolerant, reconfigurable, stochastic, etc. control procedures. Development of biological-based control: principles of human perception, brain function and thinking, situation analysis examination - decision process modeling, vision-based control, head and eye-driven systems, intelligent systems. Active, endogenous, subjective control of aircraft. Applying the subjective analysis method to investigate the activities of less experienced aircraft drivers. New control options for small aircraft. Safety philosophy of small aircraft driving. Application of MEMS (micro-electro-mechanical systems) for controlling the external and internal flow conditions of the aircraft, active control based on MEMS, special case control, landing for moving platform. Hyperonic flight: effect of dimensions, profile of flight mission, fundamentals of propulsion, propulsion, structural features, projects.

15. Description of practices

The exercise includes three types of tasks: (i) performing short calculations to assist in the theoretical lectures, (ii) analysis of the results of international and domestic research and development projects, (iii) performing an independent research task.

16. Description of laboratory practices

17. Learning outcomes

a) Knowledge:

 Knows and understand the aerodynamics and propulsion of aircraft. He/She knows aerodynamic derivatives and factors. He/She knows the basics of nonlinear statistical flight dynamics. Knows the airplane controls methods. The basics of using MEMS-based systems in flight.

b) Skills:

Can define aerodynamic derivatives and factors and build nonlinear flight dynamics model. Based on his/her knowledge, he/she can learn deeper the more specific knowledge of airplane control techniques and MEMS-based systems.

c) Attitude:

- Interested, responsive.
- d) Autonomy and responsibility:
 - Pro-activity in the solution of professional tasks, the self-standing selection of the solution methods.

18. Requirements, way to determine a grade (obtain a signature)

1 exam measuring the theoretical knowledge, 1 semestrial home work, the final result is the average of the parts. Prerequisite of the exam is handing in a successful home-work for deadline.

19. Retake and delayed completion

Second exam and delayed submission of the homework.

20. Learning materials

The presentation about the lectures; literature.

Master Programme (MSc) transportation.bme.hu Page 12/110 Version: 03. 12. 2019.

Subject description

1. Subject name	Advanced	l materials ar	nd techn	ologies	
2. Subject name in Hungarian	Korszerű anyago	k és technológiák	3. Role	k	
4. Code	KOGGM601	5. Evaluation type	f	6. Credits	5
7. Weekly contact hours	3(17) lecture	1(11) practice	0(0) lab	8. Curriculum	J
9. Working hours for fulfill	ing the requiremen	nts of the subject			150 hours
Contact hours	56 hours	Preparation for seminars	14 hours	Homework	15 hours
Reading written materials	50 hours	Midterm preparation	15 hours	Exam preparation	0 hours
10. Department	Department of Au	utomotive Technologies	3		
11. Responsible lecturer	Dr. Bán Krisztián				
12. Lecturers	Dr. Bán Krisztián	, Dr. Markovits Tamás,	Dr. Lovas Anta	al	
13. Prerequisites	-(-),-; -(-),-; -(-)-,				

14. Description of lectures

The course provides a deeper knowledge of non iron-based structural materials applied in vehicle industry. Modern light metal alloys, elastomers, plastics, composites and ceramics are described. The physical properties, production technologies and peculiarities of manufacturing are described in details of the mentioned structural materials of vehicles. During the course the students are introduced into the basic knowledge necessary for each topic, mentioned above, such as thermodynamic stability, metastability, non-equilibrium systems, the effect of phase relations on material properties, strength enhancement, and material interactions. The characteristics of composites and hybrid materials and their production technologies are presented. Students are introduced to the technological bases of surface modification phenomena and technologies as well as additive manufacturing. Within the scope of the course we discuss the aspects of material selection in the consideration of operating conditions of the vehicles and environmental protection.

15. Description of practices

The aim of the practices to translate the theoretical knowledge of the lecture into practice by examples and solving practical tasks in the topics such as equilibrium transformations, quality certificates, selection of semi-finished products based on specified criteria from metallic and non-metallic raw materials as well as to provide a material model for a real material based on material testing.

16. Description of laboratory practices

17. Learning outcomes

a) Knowledge:

- Knows the characteristics of metallic bonding and what is the role of it in the properties of metallic systems.
- Knows how the phase relationships which can be read from the phase diagram affect the properties.
- Knows the concept and types of metastability. Knows the mechanisms of strength enhancement.
- Knows the classification of light metals based on microstructure characteristics.
- Knows the purpose of the manufacturer's quality certificate and the most important contents of it.
- Knows the most important properties of sheet products in the point of view of technology.
- Knows the phase conditions are formed in metal-gas systems.
- Knows the concept of surface modification, its main goals, and the most important procedures.
- Knows the advantages and disadvantages of using ceramic materials, the major physical properties of ceramics, and the most important aspects of ceramic design.
- Knows the most important steps in the manufacturing of modern technical ceramics.
- Knows the types of composite materials, their structural features and their effect on physical properties.
- Knows the types of plastics and elastomers, their structural features and their impact on physical properties.
- Knows the types of material models.

b) Skills:

- Able to see and explain the relationship between the phase diagram and the physical properties of binary systems.
- Able to see and explain how the types of metastability are related to the possibilities of strength enhancement.
- Able to see and explain the relationship between the strength-enhancing mechanisms and the equilibrium phase conditions (shape of the diagrams). Capable of interpreting any manufacturer's quality certificate.
- Able to select a sheet material based on the deformations given by a sheet forming technology.
- Able to propose a surface modification method to achieve a surface property, analyze its feasibility, advantages and limitations.
- Able to determine a flexible-plastic model by using the results of a tensile test.
- Able to collect literature on a specific topic and compile a summary based on it.

c) Attitude:

Strives to find relationships between the different topics.

- Strives to interpret independently what has been said in lectures and practices (relationships, statements, diagrams), to be open to thinking together with the instructor and his / her students.
- Strives for active participation in lectures and practices.

d) Autonomy and responsibility:

- Accepts the frameworks for completing the subject, and performs its tasks independently and responsibly, in accordance with ethical norms.
- Apply responsibly the knowledge acquired during the course with regard to their validity limits.
- The task is performed independently, according to the designated conditions and ethical norms.

18. Requirements, way to determine a grade (obtain a signature)

Students prepare a literature research about a topic agreed with the lecturer, from which they have to prepare a written summaries and hand in to the end of the semester, or perform a subtask of the research project of the department. During the semester, we have two midterm exams for which the students will be awarded. The result of the submitted manuscript and two midterm exams are the basis for calculating the grade in 50-25-25%.

19. Retake and delayed completion

Both midterm exams can be substitute twice, the supplementation of the written work is possible during the supplementation week.

20. Learning materials

Charles Kittel: Introduction to solid state physics,

Thornton, Calangelo: Fundamentals of engineering materials,

Prentice-Hall, Inc. New Jersey, 1985,

Flinn, Trojan: Engineering Materials and Their Applications,

Auxiliary materials and ppt's downloadable from the department website.

2 Cubicat name in		Aircraft analysis I.							
2. Subject name in Hungarian	Repülőgépek viz	sgálata I.	3. Role	sp					
4. Code	KOVRM631	5. Evaluation type	V	6. Credits	4				
7. Weekly contact hours	2(10) lecture	0(0) practice	2(11) lab	8. Curriculum	J				
9. Working hours for fulfilli	ing the requireme	nts of the subject			120 hours				
Contact hours	56 hours	Preparation for seminars	18 hours	Homework	18 hours				
Reading written materials	18 hours	Midterm preparation	0 hours	Exam preparation	10 hours				
10. Department	Department of A	eronautics, Naval Archi	tecture and Ra	ilway Vehicles					
11. Responsible lecturer	Dr. Beneda Káro	ly							
12. Lecturers	Dr. Beneda Káro	ly, Dr. Sziroczák Dávid	, Dr. Veress Ár _l	pád					

14. Description of lectures

Measurement technics. Powerplant or aircraft practical measurements. Control of aircraft engines based on different control laws. Analysis methods of aircraft engines; application of mathematical models.

15. Description of practices

16. Description of laboratory practices

Design of aircraft engine control system on computer; measurement carried out on engine or on aircraft, establishment of mathematical model and simulation.

17. Learning outcomes

a) Knowledge:

The student knows the mathematical-physical background of aircraft engine control and the methods of aircraft engine analysis, knows the possible mathematical models of different components of an aircraft engine. The student knows the technical terms of measurements, the planning of measurements, the process of data acquisition and interpretation of results.

b) Skills:

The student is able to plan measurement processes, perform data acquisition and process the acquired data. able to design an aircraft engine control system based on computer simulation, able to carry out measurements on an aircraft engine, able to develop different depth mathematical models evaluating the acquired data.

c) Attitude:

The student looks self-supporting for creative solutions considering the available resources; cooperates with the teacher and the
colleagues; aims the precise documentation of his/her work; able to obey the safety regulations during the work nearby an aircraft
engine.

d) Autonomity and responsibility:

The student can choose one from the existing methods with different precision considering the goals and available resources;
 accepts the frame of cooperation

18. Requirements, way to determine a grade (obtain a signature)

Design of measurement task, data acquisition (power plant or aircraft, one task chosen by the student), processing and evaluation of measurement data. The outcome of the task is a project report (in MS Word or PowerPoint format). The deadline of completing this document and delivering to the lecturer is the last week of the semester. The students will get grade to the analysis task. The requirement for the signature is the delivered and accepted analysis task. The final grade of the subject is the mathematical average of the grade given for the exam and for the analysis tasks.

19. Retake and delayed completion

If measurement task is not delivered in time, it is also possible to deliver the documentation in the supplementary week besides paying administration fee.

20. Learning materials

- K. Beneda: Measurement techniques of gas turbines slides
- A. Giampaolo: Gas Turbine Handbook Principles and Practices. Taylor & Francis, 2006, ISBN 0-88173-516-7
- M. P. Boyce: Gas Turbine Engineering Handbook. Elsevier, 2017, ISBN 978-0-7506-7846-9

1. Subject name	Aircraft a	nalysis II.			
2. Subject name in Hungarian	Repülőgépek viz	sgálata II.	3. Role	sp	
4. Code	KOVRM632	5. Evaluation type	f	6. Credits	7
7. Weekly contact hours	3(17) lecture	0(0) practice	2(11) lab	8. Curriculum	J
9. Working hours for fulfill	ing the requiremen	nts of the subject			210 hours
Contact hours	70 hours	Preparation for seminars	20 hours	Homework	50 hours
Reading written materials	58 hours	Midterm preparation	12 hours	Exam preparation	0 hours
10. Department	Department of A	eronautics, Naval Archi	tecture and Ra	ilway Vehicles	
11. Responsible lecturer	Dr. Sziroczák Dá	vid			
12. Lecturers	Dr. Beneda Káro	ly, Dr. Sziroczák Dávid	, Dr. Veress Ár	pád	
11. Responsible lecturer	Dr. Sziroczák Dá	vid		•	
13. Prerequisites	•	nd production I. (KOVR I. (KOVRM631), strong	, ,		

14. Description of lectures

Coordinate systems. Orientation and rotation. Matrix transformations. Euler angles, quaternions, Rodriguez equations. Linear and angular momentum. Euler's equation. Small disturbance theory. State space representation. Complete differentials. Longitudinal and lateral aerodynamic coefficients. Control coefficients. Multibody systems. Simulators, flight control. RPAS technology. Static stability and controllability. Pitching moment. Stick fixed and stick free cases. Trim. CG location and change. Virtual prototyping and analysis of gas turbine components designed within the framework of subject Aircraft design and production I.: CFD simulation of a compressor or turbine stage, structural stress analysis of spool (disc) and blade, eigenfrequency and PSD analysis. Furthermore, in case of interest, CFD analysis of combustion chamber, heat transfer analysis (insulation of the nacelle, turbine blade cooling, secondary flows, etc.) and fatigue assessment (blade, disc and spool).

15. Description of practices

16. Description of laboratory practices

Demonstration of aircraft analysis methods.

17. Learning outcomes

a) Knowledge:

The student knows the preparation of fluid dynamics and structural stress analysis related simulation tasks (CFD simulation of a compressor or turbine stage, structural stress analysis of spool (disc) and blades, eigenfrequency and PSD analysis), the theoretical and practical aspects of the used methods and the evaluation criterions of the results. The student knows the approaches, methods of the analysis process, the characteristics and connections between them. The student knows the used coordinate systems, knows the forms of general equations of motion and the role of Euler's equation.

b) Skills:

The student is able to complete CFD simulations, structural stress and vibration analysis using spatially distributed modelling approaches including verification and plausibility check of the results. The student can specify aircraft analysis procedures, determine necessary inputs and outputs and critically evaluate results. The student is able to estimate aerodynamic and control derivatives using literature and simulate aircraft motion in a chosen programming language.

c) Attitude:

The student aims to complete his/her specified simulation tasks at the highest level, under the shortest time, by providing his/her knowledge and capacity at the best to obtain knowledge for deep and independent professional work. The student cooperates with professors and mates during the studies. The student continuously increases his/her knowledge independently by having information from the external literature to complete his/her studies given by the lectures.

d) Autonomy and responsibility:

The student takes responsibility for guiding mates by the quality of his/her work and by keeping ethic norms. The student takes responsibility for applying the knowledge in line with the studied conditions, limitations and constraints. The student can friendly accept the well-established constructive criticism and can utilize that in future. The student can accept the form of the cooperation; he/she can work alone or in a team member depends on the actual situation.

18. Requirements, way to determine a grade (obtain a signature)

Gas turbine analysis: Simulations of gas turbine engine components (2 tasks: compressor or turbine CFD and FEM simulations) based on the steps defined in the subject description via weekly consultations. The outcome of the task is a project report (in MS Word or PowerPoint format). The deadline of completing this document and delivering to the lecturer is the last week of the semester. The students will get

Master Programme (MSc) transportation.bme.hu Page 16/110 Version: 03. 12. 2019.

grade to the analysis task. The requirement for the midterm grade is the delivered and accepted analysis task. The final grade of the subject equals to the grade given for the analysis tasks.

19. Retake and delayed completion

The delivery date of the calculation documentation is the last week of the semester. If it is not delivered in time, it is also possible to deliver the simulation documentation in the supplementary week besides paying the administration fee.

20. Learning materials

J.D. Mattingly: Elements of Gas Turbine Propulsion, McGraw-Hill, 200-

B.K. Sultanian: Gas Turbines: Internal Flow Systems Modeling. Cambridge Aerospace Series, 20-

A. Boiko, Y. Govorushchenko, A. Usaty: Optimization of the Axial Turbines Flow Paths. Science Publishing Group, 2016, ISBN 978-1-940366-67-8

1. Subject name	Aircraft d	esign and pro	oduction	1.	
2. Subject name in Hungarian	Repülőgépek terv	vezése, gyártása I.		3. Role	sp
4. Code	KOVRM629	5. Evaluation type	V	6. Credits	4
7. Weekly contact hours	2(10) lecture	0(0) practice	2(11) lab	8. Curriculum	J
9. Working hours for fulfill	ing the requiremen	nts of the subject			120 hours
Contact hours	56 hours	Preparation for seminars	18 hours	Homework	26 hours
Reading written materials	10 hours	Midterm preparation	0 hours	Exam preparation	10 hours
10. Department	Department of A	eronautics, Naval Archi	tecture and Ra	ilway Vehicles	
11. Responsible lecturer	Dr. Rohács Dánie	el			
12. Lecturers	Dr. Beneda Károl	y, Prof. Rohács József	, Dr. Sziroczák	Dávid, Dr. Veress Árpád	
13. Prerequisites	-(-),-; -(-),-; -(-)-,				

14. Description of lectures

Aircraft development philosophy. Role of aviation in economy. Problems to be solved in the fields of aviation and aircraft. Fundamental equations of aircraft development. Goodness and economic factors. Change of factors as a function of development philosophies. General description of development. Technology protection and the role of technology transfer. Aircraft development and design methods. Control of the development process. Role of aircraft structures and systems. Determination of loads and power requirements. Preliminary design based on estimated loads, sizing of main elements. Preliminary design of aircraft as group project. Aerospace materials, manufacturing technology and good design practice. Basic composite calculations. Basics of CAD design. CATIA specifics. Solid parts, assemblies, surfaces modelling. Theoretical and practical aspects of gas turbine engine design: thermodynamic cycle analysis, determination of the main geometrical sizes, mean line design, blade twisting, 3D component design and creating 3D CAD models.

15. Description of practices

16. Description of laboratory practices

Preliminary design of aircraft, sizing of main components. Gas turbine engine design. Learning CATIA, and application of knowledge for design tasks

17. Learning outcomes

a) Knowledge:

 The student knows the steps of preliminary aircraft design and the aerodynamic design of gas turbine engines (determination of loads, sizing of main components, thermodynamic cycle analysis, determination of the main geometrical sizes, mean line design, blade twisting,3D component design and creating 3D CAD models) and the theoretical and practical aspects of each design step.

b) Skills:

 The student is able to complete a gas-turbine design task with supervision, the student is able to generate preliminary level design of an aircraft component as a group task.

c) Attitude:

The student aims to complete his/her specified tasks at the highest level, under the shortest time, by providing his/her knowledge and capacity at the best to obtain knowledge for deep and independent professional work. The student cooperates with professors and mates during the studies. The student continuously increases his/her knowledge independently by having information from the external literature to complete his/her studies given by the lectures.

d) Autonomy and responsibility:

The student takes responsibility for guiding mates by the quality of his/her work and by keeping ethic norms. The student takes responsibility for applying the knowledge in line with the studied conditions, limitations and constraints. The student can friendly accept the well-established constructive criticism and can utilize that in future. The student can accept the form of the cooperation; he/she can work alone or in a team member depends on the actual situation.

18. Requirements, way to determine a grade (obtain a signature)

Design task: Design of gas turbine engine based on the steps defined in the subject description via weekly consultations. The outcome of the design process is the calculation table (in Excel, Matlab, Mathcad, Mathematica, etc. environment) and project report (in MS Word format). There is also a group project involving the preliminary design of an aircraft component as a group project. Mid-term requirement: Delivery of design task until one week before examination period of semester. The final grade of the subject is the mathematical average of the grade given for the exam and for the design task.

19. Retake and delayed completion

The delivery date of the calculation documentation is the last week of the semester. If it is not delivered in time, it is also possible to deliver the simulation documentation in the supplementary week besides paying the administration fee.

20. Learning materials

The presentation about the lectures; literature.

1. Subject name	Aircraft d	esign and pro	oduction	II.	
2. Subject name in Hungarian	Repülőgépek terv	vezése, gyártása II.	3. Role	sp	
4. Code	KOVRM630	5. Evaluation type	V	6. Credits	4
7. Weekly contact hours	2(10) lecture	0(0) practice	2(11) lab	8. Curriculum	J
9. Working hours for fulfill	ing the requiremen	nts of the subject			120 hours
Contact hours	56 hours	Preparation for seminars	18 hours	Homework	19 hours
Reading written materials	17 hours	Midterm preparation	0 hours	Exam preparation	10 hours
10. Department	Department of A	eronautics, Naval Archi	tecture and Ra	ilway Vehicles	
11. Responsible lecturer	Dr. Sziroczák Dá	vid			
12. Lecturers	Dr. Sziroczák Dá	vid			
12. Lecturers 13. Prerequisites		vid nd production I. (KOVR	M629),strong;		

14. Description of lectures

Aircraft development process. Conceptual level design. Requirements definition. Geometry specification. Powerplant selection. Mission specification. Mass breakdown methods (e.g. statistical). Fuel fraction method. Iterative mass determination. Aerodynamics estimation. IVHM, crashworthiness, rotor burst, lightning protection. Optimisation and applied methods. Design of special air vehicles.

15. Description of practices

16. Description of laboratory practices

Presentation and use of required tools.

17. Learning outcomes

a) Knowledge:

- The student knows the aircraft design process.
- The student understands the procedure of conceptual level aircraft design, the relevant fields of knowledge and tools.
- The student knows the practical application of optimisation methods.

b) Skills:

 The student is able to independently complete a conceptual level aircraft design taking into account the relevant requirements and constraints. The student is able to link multidisciplinary processes and use optimization tools.

c) Attitude:

- The student aims to complete his/her specified simulation tasks at the highest level, under the shortest time, by providing his/her knowledge and capacity at the best to obtain knowledge for deep and independent professional work.
- The student cooperates with professors and mates during the studies.
- The student continuously increases his/her knowledge independently by having information from the external literature to complete his/her studies given by the lectures.

d) Autonomy and responsibility:

- The student takes responsibility for guiding mates by the quality of his/her work and by keeping ethic norms.
- The student takes responsibility for applying the knowledge in line with the studied conditions, limitations and constraints.
- The student can friendly accept the well-established constructive criticism and can utilize that in future.
- The student can accept the form of the cooperation; he/she can work alone or in a team member depends on the actual situation.

18. Requirements, way to determine a grade (obtain a signature)

Design task: Conceptual level design of an aircraft performed independently with weekly regular consulting support. The deadline of completing this document and delivering to the lecturer is the last week of the semester. The students will get grade to the analysis task. The requirement for the signature is the delivered and accepted analysis task. The final grade of the subject is the mathematical average of the grade given for the exam and for the analysis tasks.

19. Retake and delayed completion

If design task is not delivered in time, it is also possible to deliver the documentation in the supplementary week besides paying administration fee.

20. Learning materials

Related national and international scientific literature

1. Subject name	Aircraft D	Aircraft Design Steps and Manufacturing				
2. Subject name in Hungarian	Repülőgépek tervezési lépései és gyártása 3. Role					
4. Code	KOVRM642	5. Evaluation type	V	6. Credits	5	
7. Weekly contact hours	4(20) lecture	0(0) practice	2(10) lab	8. Curriculum	J	
9. Working hours for fulfill	ing the requireme	nts of the subject			150 hours	
Contact hours	84 hours	Preparation for seminars	4 hours	Homework	20 hours	
Reading written materials	12 hours	Midterm preparation	0 hours	Exam preparation	30 hours	
10. Department	Department of A	eronautics, Naval Archi	tecture and Ra	ilway Vehicles		
11. Responsible lecturer	Dr. Sziroczák Dá	ivid				
12. Lecturers	Dr. Sziroczák Dá	ivid, Dr. Rohács József				
12. Lecturers		vid, Dr. Rohács József Theories and Aircraft S		/RM639).strona:		
13. Prerequisites		and Avionics (KOVRM				

14. Description of lectures

Aircraft design process, design philosophy. Revision of the design process; steps of the aircraft design process; requirements, conceptual design, preliminary design, detailed design, manufacturing and testing. Theoretical and computational methods of aircraft design and manufacturing. Fundamentals of aircraft manufacturing; primary structural materials, manufacturing principles and processes, metallic materials, composite materials and manufacturing processes. Details of manufacturing processes; cold forming, sheet and plate forming, extrusions, high energy forming and joining processes, tube and duct forming, welding technology for aerospace applications, metal cutting and machining technology, abrasive machining, chemical machining and chemical processing of metallic parts. Metallic fasteners, repair of composite structures, composite joining processes, emerging additive manufacturing technologies (e.g. 3D printing). Basic measurement and inspection methods in aerospace manufacturing.

15. Description of practices

16. Description of laboratory practices

Solve aircraft design and analysis problems in the departmental computer lab. Observation of manufacturing processes in an industrial environment, hands on experience during lab excersises.

17. Learning outcomes

a) Knowledge:

- The student is familiar with the process of aircraft design.
- The student is familiar with manufacturing processes used in the aerospace industry and their developments.

b) Ability:

- The student is able to independently and skillfully use computational tools in aircraft design and manufacturing and is able to critically appraise results from such tools.
- The student knows the metallic and composite manufacturing technologies used in the aerospace industry and is able to select the appropriate methods to solve engineering tasks.

c) Attitude:

- The student is self motivated to learn and undestrand new methods and technologies with appropriate guidance.
- The student delivers the highest quality work whether working individually or as a group.
- The student connects the taught material and self-learnt knowldege to the requirements of industrial application and uses the acquired knowledge.
- The student delivers the assigned tasks at the higest possible quality within the allocated time and other constraints.

d) Autonomy and responsibility:

- The student understands and applies the relevant fire, health and safety regulations and the regulations of industrial environments.
- The student is responsible for the quality of work and for the compliance with keeping ethical regulations whether working
 individually or as part of a group.
- The student openly accepts constructive criticism and observations, and to the highest extent possible uses them for personal improvement.
- The student is able to critically appraise other persons' work, define constructive criticism and be able to, within the extent of their knowledge, determine the validity of acquired information.

18. Requirements, way to determine a grade (obtain a signature)

Master Programme (MSc) transportation.bme.hu Page 20/110 Version: 03. 12. 2019.

To pass the subject, the students must succesfully complete the examination at the end of the semester. The requirements for taking the examination are the submitting of assignments provided during the semester and the attendance of all the lab excersises.

19. Retake and delayed completion

The in-term assignments can be re-submitted by the end of the re-submission period. Laboratory excersises due to their nature might not be repeated. Retake of failed examinations as per the university regulations.

20. Learning materials

The lecture notes, supplementary materials and example problems will be provided during the lectures.

2. Subject name in	Aircraft Maintenance and Documentation					
Hungarian	Repülőgépek karbantartása és dokumentációi 3. Role					
4. Code	KOVRM643	5. Evaluation type	f	6. Credits	6	
7. Weekly contact hours	3(15) lecture	0(0) practice	2(10) lab	8. Curriculum	J	
9. Working hours for fulfilling	ng the requireme	nts of the subject			180 hours	
Contact hours	70 hours	Preparation for seminars	14 hours	Homework	30 hours	
Reading written materials	66 hours	Midterm preparation	0 hours	Exam preparation	0 hours	
10. Department	Department of A	eronautics, Naval Archi	tecture and Ra	ilway Vehicles		
11. Responsible lecturer	Dr. Veress Árpáo	j				
12. Lecturers	Galvácsy Károly					

14. Description of lectures

Getting basic knowledge about aircraft maintenance types, specifications and processes via following topics: Analyses: Destructive and non destructive (NDT), Enhanced Zonal Analyses procedure (EZAP), L/HIRF, CPCP; Standard maintenance tasks: Check for over all conditions, leaks (CHK), Lubrication (LU) Cleaning (CLN), Sealing, Conservation and deconservation, Drain, Servicing, Replenishment, Rigging, Restoration (RS), Discard (DS), Painting and paint removal, surface preparation, Data read out, Data Base /S/W upload; Inspection methods: Zonal, Visual check (VC), General Visual (GVI), Detailed (DET), Special Detailed (SDI), Boroscope Inspection (BSI, HSI); Checks: Circuit continuity, isolation, short to GND, bonding, Fluid reserve, fluid level, Pressure, Compression, decompression; Tests: Operational (OPC), Functional (FNC), System test, Maintenance message read out, Data readout (Fault history, Vibration data, ...); Ad-Hoc maintenance tasks: Parking, Mooring, Deicing, antiicing, Volcanic ash treatment, Bird strike, Lighting strike, ..., Trouble shooting (T/S), Fault isolation, fixing; Repair methods: Temporary protection, Final ..., (SRM, SWPM); Good practices, Clean-as-you-go, Protection, Periodical cleaning; Authority originated: Fuel Tank Safety (FTS), Critical Design Configuration Control Limitation (CDCCL), Airworthiness Limitations (AWL, ALI, FAL, ...); Basic Operational knowledges: Low Visibility Operation (LVO), Performance Based Navigation (PBN), RVSM and ETOPS. Built up basic knowledge about aircraft maintenance documentation via next topics: Manufacturer provided basic documentation: AMM (CMM), WDM, IPC, TC, SB, SL/SIL, OAT, ..., MMEL; MRO/Operator originated documentation: WP, Summary, Tally, WO, TC, JC, JO, EO, ..., NRC-s, DR, JS, ..., NDT report, Boroscope report, MEL, HIL, ...

15. Description of practices

16. Description of laboratory practices

Access, opening, reading/revising, understanding and analysing of manufacturer, MRO/Operator originated documentations in printed and electronic formats.

17. Learning outcomes

a) Knowledge:

The student knows and understands the methods of inspection and different types of maintenances, their processes and procedures together with the documentations given by the aircraft manufacturers and MROs/operators.

b) Skills:

The student can understand, complete / develop tasks / methodologies in conjunction with maintenance processes and procedures by using available and relevant specifications/norms.

c) Attitude:

- The student aims to complete his/her studies at the highest level, under the shortest time, by providing his/her knowledge and capacity at the best to obtain knowledge for deep and independent professional work.
- The student cooperates with professors and mates during the studies.
- The student continuously increases his/her knowledge independently by having information from the external literature to complete his/her studies given by the lectures.

d) Autonomy and responsibility:

- The student takes responsibility for guiding mates by the quality of his/her work and by keeping ethic norms.
- The student takes responsibility for applying the knowledge in line with the studied conditions, limitations and constraints.
- The student can friendly accept the well-established constructive criticism and can utilize that in future.
- The student can accept the form of the cooperation; he/she can work alone or in a team member depends on the actual situation.

18. Requirements, way to determine a grade (obtain a signature)

Master Programme (MSc) transportation.bme.hu Page 22/110 Version: 03. 12. 2019.

The condition for fulfilling the subject is to get a mark at the end of the semester. The mark is given by the lecturer for the quality of the completed task(s) during the semester and the performance of all the lab exercises. The requirement for getting mark is the attendance of all the lab exercises.

19. Retake and delayed completion

The in-term assignments can be re-submitted by the end of the re-submission period. Laboratory excersises due to their nature might not be repeated. Retake of failed examinations as per the university regulations.

20. Learning materials

The lecture notes, supplementary materials and documentations will be provided during the semester.

1. Subject name	Aircraft S	Aircraft Systems and Avionics				
2. Subject name in Hungarian	Repülőgép rend	szerek és avionika		3. Role		
4. Code	KOVRM640	5. Evaluation type	V	6. Credits	5	
7. Weekly contact hours	1(5) lecture	2(10) practice	2(10) lab	8. Curriculum	J	
9. Working hours for fulfill	ing the requireme	ents of the subject			150 hours	
Contact hours	70 hours	Preparation for seminars	8 hours	Homework	10 hours	
Reading written materials	12 hours	Midterm preparation	0 hours	Exam preparation	50 hours	
10. Department	Department of A	eronautics, Naval Archi	tecture and Ra	ilway Vehicles		
11. Responsible lecturer	Dr. Bicsák Györ	gy				
12. Lecturers	Dr. Bicsák Györ	gy, Rácz János, Hámori	György			

14. Description of lectures

Introduction of mechanic and avionic systems of an aircraft according to the ATA chapter ranking. During the demonstration of the systems, the recently used applications, most widespread solution technics and architecture are presented. The disappearing technical solutions are only mentioned as curiosums. Durint the lecture, each system goal, function, general structure, most important system components and their operation, most commonly emerging maintenance processes, and most frequent problems. The following mechanical systems are introduced: air conditioning, equipment and furnishing, fire protection, flight control, fuel system, hydraulic system, ice and rain protection, landing gear, oxygen system and emergency equipment, pneumatic system, water and waste system, inert gas system, auxiliary power unit, structures, powerplant systems. The demonstrated avionic systems are the following: autopilot, communication, electrical power, indication and instrumentation, lights, navigation, on-board maintenance system and air traffic management system.

15. Description of practices

During the semester aircraft visit is organized in order to demonstrate the aircraft systems in practice. In a hangar, the students can observe the known systems, their components and if possible, their operation.

16. Description of laboratory practices

During the semester aircraft-systems visit is organized in order to show them in practice. In a demonstration lab, the students can observe the known systems, their components and if possible, their operation.

17. Learning outcomes

a) Knowledge:

 The student knows the recently most widespread systems applied on aircraft, their goals, functions, structure and operation principles.

b) Skills:

- The student can realize and understand an unknown aircraft system, based on aircraft documentation, the function of different components, their effect on each other and their dependence.
- The student can point out on the system weaknesses.

c) Attitude:

- The student aims to complete his/her studies at the highest level, under the shortest time, by providing his/her knowledge and capacity at the best to obtain knowledge for deep and independent professional work.
- The student cooperates with professors and mates during the studies.
- The student continuously increases his/her knowledge independently by having information from the external literature to complete his/her studies given by the lectures.

d) Autonomy and responsibility:

- The student takes responsibility for guiding mates by the highest quality of his/her work and by keeping ethic norms.
- The student takes responsibility for applying the knowledge in line with the studied conditions, limitations and constraints.
- The student can friendly accept the well-established constructive criticism and can utilize that in future.
- The student can accept the form of the cooperation; he/she can work alone or in a team member depends on the actual situation.

18. Requirements, way to determine a grade (obtain a signature)

Criteria of completing the semester and so getting the signature: participating in 2 aircraft visits and writing a report about them. The final grade is given by examination in the examination period.

19. Retake and delayed completion

Participating in the aircraft visit is obligatory, there is no extra occasion.

20. Learning materials

The presentation about the lectures, simulation guide lines and tutorials provided by the lecturer.

1. Subject name	Airworthi	Airworthiness Requirements				
2. Subject name in Hungarian	Légügyi előírások			3. Role		
4. Code	KOVRM641	5. Evaluation type	f	6. Credits	3	
7. Weekly contact hours	0(0) lecture	J				
9. Working hours for fulfill	ing the requireme	ents of the subject			90 hours	
Contact hours	28 hours	Preparation for seminars	14 hours	Homework	20 hours	
Reading written materials	28 hours	Midterm preparation	0 hours	Exam preparation	0 hours	
10. Department	Department of A	eronautics, Naval Archi	tecture and Ra	ilway Vehicles		
11. Responsible lecturer	Dr. Veress Árpá	d				
12. Lecturers	Galvácsy Károly	,				
12. 200001010		Theories and Aircraft S	tructures (KOV	/RM639) etrona:		
13. Prerequisites	•	and Avionics (KOVRM	`	Trivious, suring,		

14. Description of lectures

System and the content of the airworthiness requirements. Regulations for aircraft design, production, repair and maintenance; Basic Regulations /(EU)2018/1139 /; Implementing Regulations: Initial Airworthiness /(EU)748/2012/ Part 21 "CS-25" (Certification Specification for Large Aeroplanes); Additional airworthiness specifications /(EU)2015/640/; Part-26 CS-26; Continuing Airworthiness /(EU)1321/2014/, Part –M, Part-145, Part-66, Part-147, Part-T), Airport incl. Security Requirements (EK 300/2008), Special military requirements for air force applications (EMAR).

15. Description of practices

16. Description of laboratory practices

Access, opening, reading, revising, understanding, analysing and developing (if it is relevant) of documents about airworthiness requirements in printed and electronic formats.

17. Learning outcomes

a) Knowledge:

 The student knows and understands the system, processes and the methodology of the airworthiness requirements for having certificate of airworthiness.

b) Skills:

- The student can understand and apply airworthiness requirements.
- he/he can complete and develop tasks, processes and procedures in case of need in conjunction with airworthiness requirements by using available and relevant specifications.

c) Attitude:

- The student aims to complete his/her studies at the highest level, under the shortest time, by providing his/her knowledge and capacity at the best to obtain knowledge for deep and independent professional work.
- The student cooperates with professors and mates during the studies.
- The student continuously increases his/her knowledge independently by having information from the external literature to complete his/her studies given by the lectures.

d) Autonomy and responsibility:

- The student takes responsibility for guiding mates by the quality of his/her work and by keeping ethic norms.
- The student takes responsibility for applying the knowledge in line with the studied conditions, limitations and constraints.
- The student can friendly accept the well-established constructive criticism and can utilize that in future.
- The student can accept the form of the cooperation; he/she can work alone or in a team member depends on the actual situation.

18. Requirements, way to determine a grade (obtain a signature)

The subject closes with the mark given for the performance during the semester. It includes the compulsory participation in the laboratory practice and the evaluation of the performance turned for the task(s) given by the lecturer.

19. Retake and delayed completion

The participation in laboratory practices is compulsory. The replacement is according to the TVSZ (Studying and Examination Regulations).

20. Learning materials

Lecture notes, materials and documentations in printed and/or electronic version given by the lecturer.

1. Subject name	Computational fluid- and thermodynamics				
2. Subject name in Hungarian	Hő- és áramlásta	ni számítások		3. Role	k
4. Code	KOVRM606	5. Evaluation type	V	6. Credits	4
7. Weekly contact hours	2(10) lecture	0(0) practice	2(11) lab	8. Curriculum	J
9. Working hours for fulfill	ing the requiremen	nts of the subject			120 hours
Contact hours	56 hours	Preparation for seminars	18 hours	Homework	20 hours
Reading written materials	10 hours	Midterm preparation	6 hours	Exam preparation	10 hours
10. Department	Department of A	eronautics, Naval Archi	tecture and Rai	ilway Vehicles	
11. Responsible lecturer	Dr. Veress Árpád				
12. Lecturers	Dr. Veress Árpád				
13. Prerequisites	-(-),-; -(-),-; -(-)-,				

14. Description of lectures

Introduction to CFD via industrial applications, Approaches for modelling and conditions for applications, Flow modelling by means of continuum mechanics, System of Navier-Stokes equations, The subject of the CFD; actuality, advantages and application areas, Turbulence and simulation techniques for handling turbulence (DNS, LES and RANS), Reynolds and Favre averaged system of Navier-Stokes equations, Reynolds stress and Eddy viscosity models, Turbulence modelling, k-omega and SST turbulence modelling, Modelling approaches close to the wall; logarithmic-based Wall function and Near-wall resolving approach, Placement of the first cell at the wall, Turbulence boundary conditions at the inlet, Description and characteristics of the most widespread turbulence models, Introduction to discretisation techniques (Finite Difference, Finite Element and Finite Volume Methods), Finite volume method for solving governing equations, The main steps of a CFD simulation tasks; geometry model preparation and simplification, meshing and mesh metrics, material properties, boundary conditions and their definitions, convergence characteristics, visualisation and presentation of the results in qualitative and in quantitative manner, Completing tutor-guided simulation tasks in ANSYS CFX environment with especial care for heat transfer, compressible and incompressible flow and for supersonic flow.

15. Description of practices

16. Description of laboratory practices

The students can get experiences in the practical computational steps of the studied CFD methodology by participating in laboratory practices. The following guided simulation tasks are performed during the exercises for example: Flow modelling around a wing profile, CFD analysis of a centrifugal compressor, Numerical flow simulation of particle separation, Free surface flow modelling, CFD analysis of processes developed in combustion chamber, Simulation of turbine stage.

17. Learning outcomes

a) Knowledge:

 The student knows the advantages, conditions, application ranges and the theoretical and practical aspects of the most widespread CFD (Computational Fluid Dynamics) methodologies.

b) Skills:

- The student can solve CFD simulation tasks independently with especial care for the highest level approximation of the reality and/or at the best "computational cost/accuracy" ratio with verification, plausibility check and validation (in case of interest).
- The student can recognise the fluid and heat transfer phenomena to be improved for increasing the effectivity, can perform the necessary modifications and can check the results of the developments.

c) Attitude:

- The student aims to complete his/her studies at the highest level, under the shortest time, by providing his/her knowledge and capacity at the best to obtain knowledge for deep and independent professional work.
- The student cooperates with professors and mates during the studies.
- The student continuously increases his/her knowledge independently by having information from the external literature to complete his/her studies given by the lectures.

d) Autonomy and responsibility:

- The student takes responsibility for guiding mates by the quality of his/her work and by keeping ethic norms.
- The student takes responsibility for applying the knowledge in line with the studied conditions, limitations and constraints.
- The student can friendly accept the well-established constructive criticism and can utilize that in future.
- The student can accept the form of the cooperation; he/she can work alone or in a team member depends on the actual situation.

18. Requirements, way to determine a grade (obtain a signature)

Different CFD simulation task (homework) – specified by the lecturer – should be completed by each student via weekly consultations and a project report should be prepared according to the given specifications and format. There will be a midterm exam during the semester about the material given by the lecturer till that time. The midterm exam can be repeated once during the semester in case of absence or

Master Programme (MSc) transportation.bme.hu Page 26/110 Version: 03. 12. 2019.

having grade unsatisfactory. The homework must be completed till the end of the semester and a grade will be given for that also. The students will get semester grade and so signature for their semester performance as mathematical average of the grade given by the midterm exam and homework in case of these grades are not available or unsatisfactory. The semester work is accepted and the signature is given only in case of the semester grade is exist and is not unsatisfactory. The subject is finished by exam about the full material given by the lecturer. The final grade is the mathematical average of the semester grade and the grade given for the exam if these are exists and these are not unsatisfactory. If one of these results are not exist or unsatisfactory the final grade is unsatisfactory.

19. Retake and delayed completion

The midterm exam can be repeated once in a semester in case of absence or unsatisfactory results. There is an extra option to complete the midterm exam in the supplementary week (the week followed by the semester directly) in case of absence or unsatisfactory results besides paying the administration fee. The delivery date of the homework is the last week of the semester. If it is not delivered in time, it is also possible to deliver the homework in the supplementary week besides paying the administration fee.

20. Learning materials

The presentation about the lectures, simulation guide lines and tutorials provided by the professor.

John D. Anderson, JR.: Computational Fluid Dynamics, New York, ISBN-10: 0071132104, ISBN-13: 978-0071132107, McGraw-Hill Higher Education; International edition (1995),

Hirsch, Charles: Numerical Computation of Internal and External Flows, Volume 1 and 2, ISBN-10: 0471923850, ISBN-13: 978-0471923855, John Wiley and Sons (2001),

Veress, Á. and Rohács, J.: Application of Finite Volume Method in Fluid Dynamics and Inverse Design Based Optimization, DOI: - 5772/38786, ISBN 978-953-51-0445-2 (2012) http://www.intechopen.com/books/finite-volume-method-powerful-means-of-engineering-design/application-of-finite-volume-method-influid-dynamics-and-inverse-design-based-optimization

ANSYS, Inc., ANSYS CFX-Solver Theory Guide, Release - 2, ANSYS, Inc. Southpointe, 275 Technology Derive Canonsburg, PA15317, ansysinfo@ansys.com, http://www.ansys.com, USA, 2012

1. Subject name	Computer	aided desig	n		
2. Subject name in Hungarian	Számítógéppel tá	mogatott tervezés (CA	D)	3. Role	k
4. Code	KOJSM605	5. Evaluation type	V	6. Credits	4
7. Weekly contact hours	2(10) lecture	0(0) practice	2(11) lab	8. Curriculum	J
9. Working hours for fulfill	ing the requiremen	nts of the subject			120 hours
Contact hours	56 hours	Preparation for seminars	18 hours	Homework	20 hours
Reading written materials	12 hours	Midterm preparation	4 hours	Exam preparation	10 hours
10. Department	Department of Ve	ehicle Elements and Ve	ehicle-Structure	Analysis	
11. Responsible lecturer	Dr. Lovas László				
12. Lecturers	Dr. Márialigeti Já	nos, Devecz János			

14. Description of lectures

In this subject, a large spectrum of the advanced computer assisted design tools is presented. Short overview of the parametric 3D CAD systems. Introduction to the top-down design theory. Presentation of reference transmission rules. Surface handling tools: merging, cutting, conversion to solid. Kinetical and kinematical model analysis presentation. Selection possibilities for edges and surfaces, their copy. Setting and verification of the surface slope. Surface loft through various sections. Presentation of curve and surface properties. Building and command of a simple mechanism. Correction of holes, patching. Presentation of lofted unions. Drawing making. Role of the safety theory in the vehicle industry. Notion of failure probability, theoretical and practical estimation of its background. Basic modelling and measuring of irregular load processes. Treatment methods of measured results. Basics of lifetime estimation based on probability theory. Notion of the load collective, its types, standards. Notion of the lifetime curve, its connection to the fatigue curve. Failure probability definition for different load models. Palmgren-Miner and Corten-Dolan methods. Explication of the safety factor based on the probability theory. Lifetime analysis based on the increase of the plastic zone. Methods based on the nominal stress and on the local stress and strain. Cyclic stress-strain curve, cyclic softening and hardening. Strain-lifetime curves and their application in the lifetime computation based on the local deformation process. Bases of the linear elastic fracture mechanics. Handling of structural elements with fractures. Fracture propagation, estimation of remaining lifetime. Fail-safe, safe-life and damage tolerant philosophies.

15. Description of practices

16. Description of laboratory practices

Individual and guided practice lessons.

17. Learning outcomes

a) Knowledge:

- The student knows the structure of parametric 3D CAD softwares.
- Knows the Top Down design theory.
- Knows the principle and tools of surface handling.
- Knows the basic rules of kinematic and kinetic analysis.
- The student knows the theory of random load process.
- Knows the load analysis tools and the different definitions of failure.
- Knows the basic rules of small cycle fatigue.
- Knows the basic rules of linearly elastic fracture mechanics.

b) Skills:

- The student is able to work in a 3D CAD environment, to build models, and to work on the model of other colleagues.
- Is able to repair other's models, and to note errors of file conversion.
- Is able to build animated models.
- The student is able to handle a random load process.
- Is able to find the structure's caracteristic load type form measured data.
- Is able to analyse load, find the caracteristic values and to estimate lifetime with.
- lis able to estimate lifetime of a part with a rupture.
- Is able to work in team.

c) Attitude:

- The student makes an effort to gather all the available informations in a given domain.
- Cooperates with his fellow students and the teacher.
- Is open minded towards new and innovative ideas and researches.
- Uses informatical and computational devices for his work.

d) Autonomy and responsibility:

The student is conscient about his responsibility towards the society and his company.

Master Programme (MSc) transportation.bme.hu Page 28/110 Version: 03. 12. 2019.

- Asks for the colleagues' expertise and judgement when working.
- Considers challenges with responsibility.

18. Requirements, way to determine a grade (obtain a signature)

1 semestrial project (teamwork), 1 non-compulsory midterm test, 1 shorter homework, 1 exam. Details for computing the final mark can be find in the subject requirements.

19. Retake and delayed completion

Second test possibility for those not present on the test, possibility of delayed deadline for project work and for the homework.

20. Learning materials

Slides and examples in electronic format.

1. Subject name	Computer	Computer aided manufacturing				
2. Subject name in Hungarian	Számítógéppel tá	mogatott gyártás (CAN	Л)	3. Role	k	
4. Code	KOGGM618	5. Evaluation type	f	6. Credits	4	
7. Weekly contact hours	2(10) lecture	0(0) practice	1(11) lab	8. Curriculum	J	
9. Working hours for fulfill	ing the requiremen	nts of the subject			120 hours	
Contact hours	42 hours	Preparation for seminars	18 hours	Homework	22 hours	
Reading written materials	26 hours	Midterm preparation	12 hours	Exam preparation	0 hours	
10. Department	Department of Au	utomotive Technologies	3			
11. Responsible lecturer	Dr. Pál Zoltán					
12. Lecturers	Dr. Markovits Tar	nás, dr. Pál Zoltán				

14. Description of lectures

Overview the possibilities of Computer Aided Manufacturing systems (CAM). Application of CAM in case of different production processes. Generation of moving paths and determination of technological data. Different manufacturing strategies. CNC technology and programing. Simulation of production. Reverse Engineering. Additive manufacturing.

15. Description of practices

16. Description of laboratory practices

Planning the some part of the production in CAM systems. CNC programing. Simulation of manufacturing.

17. Learning outcomes

a) Knowledge:

- The student knows the structure of parametric 3D CAD softwares. Knows the Top Down design theory.
- Knows the principle and tools of surface handling.
- Knows the basic rules of kinematic and kinetic analysis.
- The student knows the theory of random load process.
- Knows the load analysis tools and the different definitions of failure.
- Knows the basic rules of small cycle fatigue.
- Knows the basic rules of linearly elastic fracture mechanics.

b) Skills:

- The student is able to work in a 3D CAD environment, to build models, and to work on the model of other colleagues.
- Is able to repair other's models, and to note errors of file conversion.
- Is able to build animated models. The student is able to handle a random load process.
- Is able to find the structure's caracteristic load type form measured data.
- Is able to analyse load, find the caracteristic values and to estimate lifetime with.
- Is able to estimate lifetime of a part with a rupture. Is able to work in team.

c) Attitude:

- The student makes an effort to gather all the available informations in a given domain.
- Cooperates with his fellow students and the teacher.
- Is open minded towards new and innovative ideas and researches.
- Uses informatical and computational devices for his work.

d) Autonomy and responsibility:

- The student is conscient about his responsibility towards the society and his company.
- Asks for the colleagues' expertise and judgement when working.
- Considers challenges with responsibility.

18. Requirements, way to determine a grade (obtain a signature)

During the semester 1 midterm test has to be completed with more the 50 % of the maximal points. The requirements for obtaining the signature are the taking part on labs, submit the independent task in satisfactory level, completing the midterm test. The grade can be obtained from the written exam.

19. Retake and delayed completion

The midterm test and the submission of individual task can be retaken once.

20. Learning materials

Slides and presentation notes

BUDAPEST UNIVERSITY OF TECHNOLOGY AND ECONOMICS Faculty of Transportation Engineering and Vehicle Engineering

transportation.bme.hu

Subject description

Version: 03. 12. 2019.

1. Subject name	Construct	ion machine	ry desig	n - project	
2. Subject name in Hungarian	Építőgép projekt			3. Role	sp
4. Code	KOALM674	5. Evaluation type	f	6. Credits	5
7. Weekly contact hours	2(10) lecture	2(11) practice	0(0) lab	8. Curriculum	J
9. Working hours for fulfilli	ing the requiremer	nts of the subject			150 hours
Contact hours	56 hours	Preparation for seminars	12 hours	Homework	30 hours
Reading written materials	36 hours	Midterm preparation	16 hours	Exam preparation	0 hours
10. Department	Department of Ma	aterial Handling and Lo	gistics System	S	
11. Responsible lecturer	Dr. Bohács Gábo	r			
12. Lecturers	Dr. Bohács Gábo	r, Dr. Gyimesi András			
13. Prerequisites	-(-),-; -(-),-; -(-)-,				

14. Description of lectures

Overview of Deep Construction Technologies. Construction of earthmoving machinery, including intermittent and continuous diggers, earthworks and conveyors. Theoretical foundations of soil compaction. Requirements for selecting compaction equipment, comparison of compression modes. Choice of operating parameters for pavement-loading machines. Investigation of human-machine-environment in foundation and utility engineering technologies. Modern environmentally friendly construction technologies. Construction of a mobile hydraulic machine drive system, diagnostic test methods for hydraulic systems. Technical, economic and environmental aspects of the selection of civil engineering machinery.

15. Description of practices

Presentations are presented in the context of examples. Consultation on planning task.

16. Description of laboratory practices

17. Learning outcomes

a) Knowledge:

- Know the characteristics of earthworks and fundation construction works.
- Comprehensive knowledge of the excavator and machine tools for chipping technologies.
- Know the process and technologies of soil compaction.
- Know the technologies and equipment of paving, civil engineering and specialized civil engineering.
- Know the typical demands of machines and their design principles.
- Know the operation parameters of the machines required for construction processes and the related methods.
- Know the diagnostic methods needed to operate machines.

b) Skills:

- Able to apply your skills effectively and integrally. Consciously apply the learned methods. It has original, innovative ideas.
- It is capable of process planning and dimensioning tasks using technological parameters. Apply diagnostic tools.
- Is able to solve the problems that have arisen alone or in a team, to pass on his knowledge effectively.

c) Attitude:

- Work at a high level in a group and independently.
- Searching for relationships with other subjects.
- Open to use math tools.
- Seek to get to know and routinely use the tools needed for solutions.
- Strive for accurate and error-free task solving.

d) Autonomy and responsibility:

- Develops solutions independently.
- Pay attention to the effects and consequences of your decisions.
- Apply the systemic approach in your thinking.

18. Requirements, way to determine a grade (obtain a signature)

During the semester, a midterm test is taken. The end of semester signing is a minimum to provide a sufficient level of two semi-annual planning tasks and at least a satisfactory outcome of the midterm test. The exam pass is 20% at home, 30% for homework and 50% for written examination, which students can, if necessary orally.

19. Retake and delayed completion

The homeworks' submission and the midterm test can both be resubmitted once.

20. Learning materials

Students can download the subject notes in pdf format via Moodle.

BUDAPEST UNIVERSITY OF TECHNOLOGY AND ECONOMICS Faculty of Transportation Engineering and Vehicle Engineering

transportation.bme.hu

Subject description

Version: 03. 12. 2019.

1. Subject name	Construc	tion mechani	zation p	roject planning	methods
2. Subject name in Hungarian	Építés gépesítés tervezése			3. Role	sp
4. Code	KOALM673	5. Evaluation type	f	6. Credits	5
7. Weekly contact hours	1(5) lecture	2(11) practice	1(5) lab	8. Curriculum	J
9. Working hours for fulfill	ing the requireme	ents of the subject			150 hours
Contact hours	56 hours	Preparation for seminars	17 hours	Homework	30 hours
Reading written materials	31 hours	Midterm preparation	16 hours	Exam preparation	0 hours
10. Department	Department of N	Material Handling and Lo	gistics System	s	
11. Responsible lecturer	Dr. Bohács Gáb	or			
12. Lecturers	Dr. Bohács Gáb	or, Dr. Gyimesi András			
13. Prerequisites	-(-),-; -(-),-; -(-)-,				

14. Description of lectures

General features and application of project management in the construction industry. Construction project management tasks in construction project management. Construction machine systems, machine chains assembling. Resource and time planning in construction engineering. Determination of working parameters of earthmoving machinery and other construction machines with calculation and IT tools. Use of operating parameters in construction project management.

15. Description of practices

Solving calculation tasks, defining operating parameters, and machine matching tasks. Create and process a construction project project in a project management software environment.

16. Description of laboratory practices

Presentation of working practices of industrial partners during plant visits.

17. Learning outcomes

a) Knowledge:

- Know the concept of the project, the characteristics of the projects.
- Comprehensive knowledge of project management methods and the skills required.
- Know the project-related tasks of construction machinery engineering.
- Know the characteristics and operating parameters of building machine systems and machine chains.
- Know the IT tools of project management and construction management.

b) Skills:

- Able to apply its knowledge efficiently and in an integrated manner in project management engineering tasks.
- Consciously apply the learned optimization methods. It is capable of project planning tasks using technological parameters.
- Able to apply IT tools in project management.
- Is able to solve the problems that have arisen alone or in a team, to pass on his knowledge effectively.
- It has original, innovative ideas.

c) Attitude:

- Work at a high level in a group and independently.
- Searching for relationships with other subjects.
- Open to use math tools.
- Seek to get to know and routinely use the tools needed for solutions.
- Strive for accurate and error-free task solving.

d) Autonomy and responsibility:

- Develops solutions independently.
- Pay attention to the effects and consequences of your decisions.
- Use your systemic approach in your thinking.

18. Requirements, way to determine a grade (obtain a signature)


During the semester, a midterm test is taken. The end of semester signing is a minimum to provide a sufficient level of two semi-annual planning tasks and at least a satisfactory outcome of the midterm test. The exam pass is 20% a at home, 30% for homework and 50% for written examination, which students can, if necessary orally.

19. Retake and delayed completion

The homeworks' submission and the midterm test can both be resubmitted once.

20. Learning materials

Students can download the subject notes in pdf format via Moodle.



BUDAPEST UNIVERSITY OF TECHNOLOGY AND ECONOMICS Faculty of Transportation Engineering and Vehicle Engineering

Subject description

Version: 03. 12. 2019.

1. Subject name	Construction of vehicle manufacturing systems I.					
2. Subject name in Hungarian						
4. Code	KOGGM649	5. Evaluation type	V	6. Credits	4	
7. Weekly contact hours	2(10) lecture	0(0) practice	2(11) lab	8. Curriculum	J	
9. Working hours for fulfill	ing the requireme	nts of the subject			120 hours	
Contact hours	56 hours	Preparation for seminars	18 hours	Homework	16 hours	
Reading written materials	16 hours	Midterm preparation	4 hours	Exam preparation	10 hours	
10. Department	Department of A	utomotive Technologies	3			
11. Responsible lecturer	Dr. Markovits Ta	más				
12. Lecturers	Dr. Markovits Ta	más, Dr. Dömötör Fere	nc			

14. Description of lectures

Design procedure of typical manufacturing process parameters, based on plastic deformation of structural materials. Design of machine elements (preliminary products, fitting allowance of technology). Sequence of technological process, selection of machines, selection of individual operations, concentration of operations, cost analysis of the procedure. Structure of manufacturing tools, used in automotive industry. Harmony of the requirements (size, dimensions of the tools). Spring type reaction of the structural material, use of deep drawing method in the automotive industry, special features of deep drawing technology. Planning processes and system elements for thermal or beam joining (point, arc, laser welding, soldering) technologies for body, vehicle chassis and vehicle elements. Design steps for system components and processes in welding technology. Introducing internal connections (materials, devices, tools, equipment).

15. Description of practices

16. Description of laboratory practices

Independent design of system, system components and processes in case of plasting forming and joining processes.

17. Learning outcomes

- a) Knowledge:
 - Knows the relations in case of forming and welding processes.
- b) Skills:
 - Ability to develop the processes.
- c) Attitude:
 - Openness to the new possibilities of the field.
- d) Autonomy and responsibility:
 - Participate in individual problem solving.

18. Requirements, way to determine a grade (obtain a signature)

During the semester 1 midterm test has to be completed with more the 50 % of the maximal points. The requirements for obtaining the signature are the taking part on labs, submit the independent task in satisfactory level, completing the midterm test. The grade can be obtained from the written exam.

19. Retake and delayed completion

Midterm exam can be substitute once, the supplementation of the labs and planing tasks is possible once during the supplementation week.

20. Learning materials

Presentation notes.

1. Subject name	Construction of vehicle manufacturing systems II.				
2. Subject name in Hungarian	Járműgyártás és	gyártórendszer tervezé	és II.	3. Role	sp
4. Code	KOGGM651	5. Evaluation type	f	6. Credits	5
7. Weekly contact hours	2(10) lecture	0(0) practice	2(11) lab	8. Curriculum	J
9. Working hours for fulfill	ing the requireme	nts of the subject			150 hours
Contact hours	56 hours	Preparation for seminars	18 hours	Homework	30 hours
Reading written materials	38 hours	Midterm preparation	8 hours	Exam preparation	0 hours
10. Department	Department of A	utomotive Technologies	3		
11. Responsible lecturer	Dr. Pál Zoltán				
12. Lecturers	Dr. Takács Jáno	s, Dr. Göndöcs Balázs,	Dr. Szmejkál A	attila, Dr. Weltsch Zoltán	
13. Prerequisites	-(-),-; -(-),-; -(-)-,				

14. Description of lectures

Survey of materials of cutting tools and the direction of development. Planning of manufacturing system and system elements for vehicle part-production. In this topic are the followings: planning methods of cutting tools (geometrical planning: chip-space planning, chip disposal planning, cooling solution planning, minimal-greasing), tool production methods: slotmilling, backing off turning, backing off grinding, spark manufacturing. Special tools for hard manufacturing of hybrid materials. Defects: deformations, flash appearence, wearing measurement, renovation of edges, tool sharpening. Tool management systems and economical analyses. Stucture of devices and planning method. Orientation, grip, driving, function, and manufacturing accuracy. manufacturing and renovation of devices. Technological operations, choosing method of machines, machine systems, planning of operation and centralisation of operation and cost analysation. Tooling of machines and devices. Factory planning: method of technical development, planning methods of vehicle production and repair workshops and workplaces on base of project management and requirements of industry - 0. In this topic are the followings: planning of casting-, cutting-, forming-, assembly-, cleaning-, painting-, and repairing workshops and workplaces. New requirements and points of view for building of the future factory.

15. Description of practices

16. Description of laboratory practices

Studying operating vehicle manufacturing systems. Calibration of tools.

17. Learning outcomes

a) Knowledge:

- Knows the cutting tools and tool systems. Knows the tool planning methods.
- Knows the tool production methods. Knows the new tool materials, use fields, advantages, disadvantages.
- Knows the planning methods of devices. Knows the factory of vehicle production and the workplaces in the factories.
- Knows the new points of view and planning methods of industry -0.
- Knows the new developments trends and the new requirements.

b) Skills:

 The students can choose the correct engineering method with engineer creativity and can plan cutting tool, device, new workshop, and workplace.

c) Attitude:

- The student wants to learn the knowledgement of subject, he cooperate with the lecturer.
- in the preparing of excercise, she/he is open to use the newest results of information technology in her/his study and open for use of the new result of industry - 0, and use the new literature in her/his study.
- d) Autonomy and responsibility:
 - The student feels responsibility for use of the knowledgement in quality.
 - She/he use the knowledgement with responsibility and regularly develop his study.

18. Requirements, way to determine a grade (obtain a signature)

The students during of semester get homeworks of every part-topic: tool planning, technology planning, device planning, workshop and workplace planning. During the semester the students write one midterm exam. The requirement of the subject: successful midterm exam and the giving of successful home-works for deadline. The final grade is the average of midterm test (50%) and home-works (50%) results.

19. Retake and delayed completion

The midterm exam can be substituted once, the supplementation of one planning work is possible during the supplementation week.

20. Learning materials

E-books and materials provided by the Department.

Serope Kalpakjian: Manufacturing Manufacturing Engineering and Technology (2013)

Master Programme (MSc) transportation.bme.hu Page 34/110 Version: 03. 12. 2019.

Subject description

2. Subject name in Hungarian 4. Code KOKAM142 5. Evaluation 7. Weekly contact hours 2(9) lecture 1(5) practice 9. Working hours for fulfilling the requirements of the subject of t	e 0(0) lab 8. Curriculum JK
7. Weekly contact hours 2(9) lecture 1(5) practice 9. Working hours for fulfilling the requirements of the subj	e 0(0) lab 8. Curriculum JK
Working hours for fulfilling the requirements of the subject	(1)
Prenaration	ect 90
Contact hours Preparation	
Contact hours 42 hours seminars	for 8 hours Homework 0 h
Reading written materials 13 hours Midterm preparation	12 hours Exam preparation 15
10. Department Department of Control for Trans	portation and Vehicle Systems
11. Responsible lecturer Dr. Gáspár Péter	
12. Lecturers Dr. Gáspár Péter	

14. Description of lectures

Introduction. Recap on the basic concepts of control theory and stability theory (stability conditions, stability of closed loop systems). State space theory (state space representations and properties, transformations). Continuous state space of linear time-variant dynamic systems. Control in state space. State feedback design. Optimal controls. Linear Quadratic Controller Design (LQR). Computer controlled systems. Designing discrete controls. Observability, controllability properties. Stability. State estimation. Kalman filtering. Problems from different means of transport :road, air, logistics. Presentation of design tasks through vehicle, transport and logistic examples. Computer-oriented control theory tasks. Outlook (introductory, problematic). Postmodern techniques. Predictive controls. Error detection and importance in transport. MIMO systems. Nonlinear systems.

15. Description of practices

Implementation of the methods learned during the lectures.

16. Description of laboratory practices

17. Learning outcomes

a) Knowledge:

- Knows the basic dynamic system modeling paradigms, their mathematical background.
- Knows the time and frequency range description of linear time-variant systems.
- Knows the principles of regulation, their quantitative and qualitative criteria.
- Is familiar with various simple feedback control methods.
- Knows the basics of modern control theory, the principles of quadratic regulation.
- Knows the methods of filter design.

b) Skills:

- Capable of modeling of a specified system.
- Is able to independently design a specific system model.
- Is able to apply the estimation design methods independently.
- Is able to handle the most common control design softwares.

c) Attitude:

- Is interested in a mathematical solution to control problems.
- Endeavor to effectively apply the word technology knowledge through practical problems.
- Acquires system-level thinking.

d) Autonomy and responsibility:

- Can independently provide quality and quantity parameters for a system's performance, enabling them to make decisions about system redesign.
- Can independently describe a particular system, use the appropriate mathematical formalisms.
- Is able to make decisions on the appropriate methods of solving the control task.

18. Requirements, way to determine a grade (obtain a signature)

Two midsemester exams, min. 70% presence on lectures and seminars, which are the prerequisite of the final exam. The final grade depends only on the final exam.

19. Retake and delayed completion

Both midsemester exams can be retried once.

20. Learning materials

Lecture Notes, Kailath: Linear Systems, Prentice Hall

0.0.11	Design and testing of railway vehicle systems						
2. Subject name in Hungarian	Vasúti járművek tervezése és vizsgálata			3. Role	sp		
4. Code	KOVRM607	5. Evaluation type	f	6. Credits	10		
7. Weekly contact hours	4(19) lecture	0(0) practice	2(9) lab	8. Curriculum	J		
9. Working hours for fulfilli	ing the requireme	nts of the subject			300 hours		
Contact hours	84 hours	Preparation for seminars	22 hours	Homework	60 hours		
Reading written materials	122 hours	Midterm preparation	12 hours	Exam preparation	0 hours		
10. Department	Department of A	eronautics, Naval Archi	tecture and Ra	ilway Vehicles			
11. Responsible lecturer	Dr. Szabó András						
12. Lecturers	Dr. Zobory István, Dr. Kolonits Ferenc, Dr. Szabó András						

14. Description of lectures

Standard features of the rail vehicle design. Excitation effect of the track. Systemtechnical analysis of railway vehicles. The planning a running facility. Usig movement simulation in the planning procedure. Documentation of the plannind results. Consideration of the operating environment of the vehicle operation. Energetical, mass-stream and info-stream attributions in the planning. Consideration of the vehicle load-conditions. Real-time simulation methods. Optimization of the components in the vehicle system. Strength computation of the vehicle systems by FEM method. Railway vehicle design project.

15. Description of practices

16. Description of laboratory practices

The design project connected with the subject needs laboratory work: structure planning (autoCAD), stress analysis (VEM) and solving of further calculation tasks.

17. Learning outcomes

a) Knowledge:

- Understands and applies the mathematical and scientific principles and procedures of the design and analysing of the railway vehicle. Understands and can apply in a wide circle the theories and terminologies elaborated for professional area of railway vehicles design and analysis.
- Knows and understands the analysing methods and development possibilities of the railway vehicle-technique.
- Knows and understands the methodology and problem solving techniques of the design and research of railway vehicles.

b) Skills:

Able to apply in innovative way the required mathematical and scientific principles and procedures for solving the problems connected with the railway vehicles design and analysis. Able to analyze, to evaluate, to document and to develop the methods and informations applied in the railway vehicle design and analysis. Able to global design of the railway vehicles like a complex system on the base of the system approach and the process oriented mentality. Able to execute the condition surveys connected with railway vehicles, and based on this able to elaborate the evaluation and the proposal.

c) Attitude:

- Open and receptive to know and to accept the developments and innovations which are taken place on the field of the speciality
 of railway vehicles. Accepts the professional and ethical values-system connected with the professional area of the railway.
- Pursuing to use complex and on system-oriented mentality based approach in the work.

d) Autonomy and responsibility:

- Pro-activity in professional work, the self-standing selection of the relevant solution methods. Making decision circumspectly.

18. Requirements, way to determine a grade (obtain a signature)

During the semester there is a midterm test for evaluation of achievements in knowledge and ability. During the semester the FEM task and the complex vehicle design project must be solved (evaluation of knowledge, attitude, autonomy). The marks of the individual tasks are included in the final classification by weight 50%. Final evaluation in knowledge and ability are in framework of the examination at the end of semester. The criterion to participate at the examination are the complete achievement of the midterm test and individual tasks.

19. Retake and delayed completion

Possibility to refit the control works and the homeworks, to repeat the examination, properly to the Study and Exam Regulations.

20. Learning materials

Zobory-Győrik: A maximumelv és a vonatmozgás optimális irányítása. Department's publication.. Bp. 198-, (2- oldal)

Zobory-Zábori: A hullámok terjedése anyagi pontok és rugók által egy hosszú vonatot reprezentáló egyirányban végtelen láncban. Department's publication.. Bp. 198- (- old.)

Győrik: Energetikai szempontból optimális vonatirányítás közelítő meghatározása. Department's publication.. Bp. 199- (20.oldal) Department's publication for planning.

BUDAPEST UNIVERSITY OF TECHNOLOGY AND ECONOMICS Faculty of Transportation Engineering and Vehicle Engineering

Subject description

Version: 03. 12. 2019.

2. Subject name in Hungarian	Haitórendszerek						
i idiigai idii	Hajtórendszerek méretezése			3. Role	sp		
4. Code	KOALM646	5. Evaluation type	V	6. Credits	3		
7. Weekly contact hours	2(9) lecture	1(0) practice	0(5) lab	8. Curriculum	J		
9. Working hours for fulfilling	ng the requireme	nts of the subject			90 hours		
Contact hours	42 hours	Preparation for seminars	11 hours	Homework	20 hours		
Reading written materials	3 hours	Midterm preparation	4 hours	Exam preparation	10 hours		
10. Department	Department of M	aterial Handling and Lo	gistics System	s			
11. Responsible lecturer	Dr. Bohács Gábor						
12. Lecturers	Dr. Bohács Gábor, Dr. Gyimesi András, Gáspár Dániel						

14. Description of lectures

Design and selection of conventional electric drives. DC drives and components implementing them. Application in construction and material handling machines. AC drives: Frequency converter, and servo drives. Setting options for frequency inverters. Hydraulic and hydrostatic propulsion systems. Traction and lifting drives. Elements of a special drive chain for construction and handling equipment, specifically illustrated examples. Design dimensions and design characteristics of the learnt drives.

15. Description of practices

16. Description of laboratory practices

Presentation of working practices of industrial partners during plant visits. Parameter testing of electro-hydraulic system components. Testing of a regulated electric drive system.

17. Learning outcomes

a) Knowledge:

- Knowing typical drive systems in constructional and materials handling machines.
- Having comprehensive knowledge about the dimensioning and application of the drive systems.

b) Skills:

- Being able to select the most appropriate drive solution.
- Being able dimension appropriately the drives.

c) Attitude:

- Working efficiently alone as a qualified responsible engineer.
- Seeking for relations to other subjects.
- Being open to use mathematical and informatic tools.
- Seeking to know and learn the neccesary tools.

d) Autonomy and responsibility:

- Finding solutions alone.
- Taking into considereations the effects of the decisions.
- Applying systematic approach.

18. Requirements, way to determine a grade (obtain a signature)

During the semester, a midterm test is taken. The end of semester signing is a minimum to provide a sufficient level of two semi-annual planning tasks and at least a satisfactory outcome of the midterm test. The exam pass is 20% at home, 30% for homework and 50% for written examination, which students can, if necessary orally.

19. Retake and delayed completion

The homeworks' submission and the midterm test can both be resubmitted once.

20. Learning materials

Students can download the subject notes in pdf format via Moodle.

Version: 03. 12. 2019.

BUDAPEST UNIVERSITY OF TECHNOLOGY AND ECONOMICS Faculty of Transportation Engineering and Vehicle Engineering

1. Subject name	Design methods of material handling systems						
2. Subject name in Hungarian	Anyagmozgató rendszerek tervezése			3. Role	sp		
4. Code	KOALM642	5. Evaluation type	f	6. Credits	5		
7. Weekly contact hours	1(5) lecture	2(11) practice	1(5) lab	8. Curriculum	J		
9. Working hours for fulfill	ing the requireme	ents of the subject			150 hours		
Contact hours	56 hours	Preparation for seminars	17 hours	Homework	30 hours		
Reading written materials	47 hours	Midterm preparation	0 hours	Exam preparation	0 hours		
10. Department	Department of M	laterial Handling and Lo	gistics System	s			
11. Responsible lecturer	Dr. Bohács Gáb	or					
12. Lecturers	Gáspár Dániel, S	Szabó Péter, Odonics B	oglárka, Dr. Ri	nkács Angéla			
12. Lecturers	-(-),-;	SZADO I EIEI, OUOIIICS D	ogiarka, Dr. Ki	TIRACS Allyela			
13. Prerequisites	-(-),-; -(-)-,						

14. Description of lectures

Grouping and typical tasks and role of material handling systems in production systems. Characteristics of its structure and operation. The material handling systems' process design. General and detailled design. Comparison of design variations based on value in use, economic considerations and risks. Layout design. Design of communication between system elements, issues of mechanical alignment of system components. Introduction to Automation Issues. Methods for determining bottlenecks; throughput, partial frontier performance testing. Strategical planning of the material handling system. Material handling safety technology. Reliability of material handling systems.

15. Description of practices

Exploration of system design conditions (design input parameters, demand assessment). Overview and practical implementation of automation technology basics and network control overhead communications. Introducing system management tools. Developing operational strategies. Homework consultation.

16. Description of laboratory practices

Presentation of working practices of industrial partners during plant visits.

17. Learning outcomes

- a) Knowledge:
 - Knowledge of material handling systems structure and operation.
 - Knowledge of material system design relationships.
- b) Skills:
 - Ability to apply the above knowledge and related professional knowledge in the design of new systems.
- c) Attitude:
 - Strives to provide with the best knowledge and skills to work with the instructors.
- d) Autonomy and responsibility:
 - In the use of the acquired knowledge the student carries out independent, responsible engineering work.

18. Requirements, way to determine a grade (obtain a signature)

Requirements for signature: acceptance of 1 homework (30% for the final submission). Exam (70%).

19. Retake and delayed completion

The final submission can be resubmitted once.

20. Learning materials

transportation.bme.hu

Subject description

Version: 03. 12. 2019.

 Subject name in Hungarian Code KOKAN Weekly contact hours 2(11) le Working hours for fulfilling the re 	cture 2(11) practice	oe v 1(6) lab	3. Role 6. Credits 8. Curriculum	sp 5
7. Weekly contact hours 2(11) le	cture 2(11) practice			
		1(6) lab	8. Curriculum	
9. Working hours for fulfilling the re	autromente of the cubicat			J
	quirements of the subject			150 hours
Contact hours 70 hours	Preparation for seminars	19 hours	Homework	30 hours
Reading written materials 11 hours	Midterm preparation	0 hours	Exam preparation	20 hours
10. Department Departn	nent of Material Handling and	Logistics System	s	
11. Responsible lecturer Dr. Boh	ács Gábor			
12. Lecturers Odonics	Boglárka, Győrváry Zsolt			

14. Description of lectures

Design issues and standardization background for material handling machines. Bulk materials, modeling and testing capabilities. Methods for determining the carrying capacity and performance requirements of bulk material handling machines. Design of discontinuous operating material handling machines, with particular reference to hoisting machines (cranes, forklifts).

15. Description of practices

Construction of lifting mechanism, drive mechanism and conveyors.

16. Description of laboratory practices

Laboratory Measurements: testing of Bulk Materials, portal Crane Measurement, measurement of grid structures, dynamic Test with lifted load.

17. Learning outcomes

- a) Knowledge:
 - Knowledge of equipment that makes up material handling systems.
 - Knowledge of equipment design relationships.
- b) Skills:
 - Ability to apply the above knowledge and related professional knowledge in the design of new equipment / components.
- c) Attitude:
 - Strives to provide with the best knowledge and skills to work with the instructors.
- d) Autonomy and responsibility:
 - In the use of the acquired knowledge the student carries out independent, responsible engineering work.

18. Requirements, way to determine a grade (obtain a signature)

The requirement of the signature is to fulfill the homeworks and the acceptance of test protocols. The homework (30%), the exam result (70%) are included in the final grade.

19. Retake and delayed completion

The homeworks' final submission and the albor practices can both be retaken once each.

20. Learning materials

transportation.bme.hu

Subject description

Version: 03. 12. 2019.

1. Subject name	Design of material handling machines - project						
2. Subject name in Hungarian	Anyagmozgatógép projekt			3. Role	sp		
4. Code	KOALM643	5. Evaluation type	f	6. Credits	5		
7. Weekly contact hours	2(10) lecture	2(11) practice	0(0) lab	8. Curriculum	J		
9. Working hours for fulfill	ing the requireme	nts of the subject			150 hours		
Contact hours	56 hours	Preparation for seminars	12 hours	Homework	30 hours		
Reading written materials	52 hours	Midterm preparation	0 hours	Exam preparation	0 hours		
10. Department	Department of M	aterial Handling and Lo	gistics System	S			
11. Responsible lecturer	Dr. Bohács Gábo	or					
12. Lecturers	Gáspár Dániel, Szabó Péter, Odonics Boglárka						

14. Description of lectures

Material handling machine design project goal, steps, documents. Theoretical basics of scaling of material handling machines, presentation of the relevant standardization background. Overview of scales for lifting machines. Conditions for installing conveyor systems. Based on the special demands of the industry's machines, solving a complex machine design task.

15. Description of practices

Presentations are presented in the context of examples. Consultation on planning task.

16. Description of laboratory practices

17. Learning outcomes

a) Knowledge:

Knowledge of materials handling systems projects in terms of structure and activities.

b) Skills:

- He is able to assess solutions to a certain problem.
- Capable of implementing his work in the framework of a project.

c) Attitude:

Strive to maximize their abilities to make their studies at the highest possible level, with a profound and independent knowledge, accurate and error-free, in compliance with the rules of the applicable tools, in collaboration with the instructors.

d) Autonomy and responsibility:

Takes responsibility for the quality of the work and the ethical standards that set an example for the classmates, using the knowledge acquired during the course.

18. Requirements, way to determine a grade (obtain a signature)

Signature: submitting 1 homework. Verbal exam: presentation of homework. Final grade comes from the final presentation (50%) and from the documentation (50%).

19. Retake and delayed completion

The projects final submission can be retaken once each.

20. Learning materials

Master Programme (MSc) transportation.bme.hu Page 40/110 Version: 03. 12. 2019.

Subject description

1. Subject name	Design of pleasure craft						
2. Subject name in Hungarian	Kishajó tervezés			3. Role	sp		
4. Code	KOVRM625	5. Evaluation type	V	6. Credits	4		
7. Weekly contact hours	2(9) lecture	1(5) practice	0(0) lab	8. Curriculum	J		
9. Working hours for fulfill	ing the requireme	nts of the subject			120 hours		
Contact hours	42 hours	Preparation for seminars	8 hours	Homework	15 hours		
Reading written materials	40 hours	Midterm preparation	0 hours	Exam preparation	15 hours		
10. Department	Department of A	eronautics, Naval Archi	tecture and Ra	ailway Vehicles			
11. Responsible lecturer	Dr. Simongáti G	yőző					
12. Lecturers	Dr. Simongáti Gy	yőző					

14. Description of lectures

General arrangement of pleasure craft. Hull form optimisation. Design and specification of sail plan and machinery. Aesthetics. Documentation. Case studies.

15. Description of practices

Practice of sub-tasks for pleasure craft design.

16. Description of laboratory practices

17. Learning outcomes

a) Knowledge:

 Know and understand the theory and practice of pleasure craft design, know the input parameters and boundary conditions, and the calculations and procedures for the preliminary design.

b) Skills:

- Based on the knowledge above the student is able to determine the main dimensions of a vessel for a given generally described scope of work, able to prepare a general arangement drawing, preliminary technical description, lines plan and other drawings repateed to preliminary design.
- Able to use the Internet and CAD software for his/her work.

c) Attitude:

- Interested, responsive, take care for the deadlines.
- d) Autonomy and responsibility:
 - The student makes responsible decisions, asks for the professional opinions of others, and takes care of the challenges responsibly.

18. Requirements, way to determine a grade (obtain a signature)

Requirements for signature: 1 semestrial home work, 1 exam measuring the theoretical knowledge, the final result is the average of the parts.

19. Retake and delayed completion

Second exam and delayed submission of the homework.

20. Learning materials

Dr. Simongáti: Kishajók (in Hungarian)

Dr. Simongáti: Kishajók II. (2018)(in Hungarian)

Sailing Yacht design: Theory Sailing Yacht design: Practice Larson: Principles of Yacht Design

1. Subject name	Design of Vehicle Automation Systems						
2. Subject name in Hungarian	Járműautomatizálási rendszerek tervezése			3. Role	sp		
4. Code	KOKAM661	5. Evaluation type	V	6. Credits	7		
7. Weekly contact hours	2(9) lecture	0(0) practice	4(19) lab	8. Curriculum	J		
9. Working hours for fulfill	ing the requireme	ents of the subject			210 hours		
Contact hours	84 hours	Preparation for seminars	32 hours	Homework	84 hours		
Reading written materials	0 hours	Midterm preparation	0 hours	Exam preparation	10 hours		
10. Department	Department of C	Control for Transportation	n and Vehicle S	Systems			
11. Responsible lecturer	Dr. Bécsi Tamás	3					
12. Lecturers	Dr. Gáspár Péte	r, Dr. Bécsi Tamás, Dr.	Aradi Szilárd				
13. Prerequisites	-(-),-; -(-),-; -(-)-,						

14. Description of lectures

The main purpose of the subject is to apply the knowledge gained in performing an independent design laboratory task. This is done by the student under the support and supervision of a consultant. Students cover either their own project idea or the full development cycle of the task assigned by the lecturers. On the basis of their knowledge acquired during the course, the students are engaged in a research or development process. The steps are as follows:

- Understanding the problem, studying existing solutions and methods.
- Specification, choose a project schedule and platform.
- Development in which the goal is to develop the task
- Testing, verification and validation.
- Documentation and presentation, during which the student prepares the documentation of the whole development process and presents the presentation about the completed task.

During this exercise, the student will hold a weekly consultation with his / her consultant, who will monitor and evaluate the progress.

15. Description of practices

16. Description of laboratory practices

The student will attend weekly consultation with his / her consultant, who will monitor and evaluate the progress.

17. Learning outcomes

- a) Knowledge and Skills:
 - Capable of breaking down a project task into elements based on specification.
 - Is able to design a development process.
 - Is able to track and document a development process.
- b) Attitude:
 - Is open to independently carry out development tasks.
- c) Autonomy and responsibility:
 - Is able to make responsible decisions in a development project.

18. Requirements, way to determine a grade (obtain a signature)

The completed and documented work will be presented by the student at the verbal exam, which determines the final grade. The prerequisite of the exam is the successful fulfilment of the individual task.

19. Retake and delayed completion

The individual task cannot be delayed completed.

20. Learning materials

Subject description

Version: 03. 12. 2019.

1. Subject name	Detailed Maintenance Process Procedure						
2. Subject name in Hungarian	Karbantartási folyamat eljárásrendszere			3. Role			
4. Code	KOVRM644	5. Evaluation type	f	6. Credits	4		
7. Weekly contact hours	1(5) lecture	0(0) practice	2(10) lab	8. Curriculum	J		
9. Working hours for fulfill	ing the requiremer	nts of the subject			120 hours		
Contact hours	42 hours	Preparation for seminars	14 hours	Homework	30 hours		
Reading written materials	34 hours	Midterm preparation	0 hours	Exam preparation	0 hours		
10. Department	Department of A	eronautics, Naval Archi	tecture and Ra	ilway Vehicles			
11. Responsible lecturer	Dr. Veress Árpád						
12. Lecturers	Galvácsy Károly						
12. Lecturers		Theories and Aircraft S	tructures (KOV	/RM639), strona:			
13. Prerequisites		quirements (KOVRM64					

14. Description of lectures

Having information, knowledge and experiences in processes, procedures and methods of maintenance and repair via the following topics: Evolution of Aircraft Maintenance Program Development, MSG-3 Document, Maintenance Review Board Report, Operators Aircraft Maintenance Program, Compilation of an Actual Aircraft Maintenance Work Pack and Maintenance Plan.

15. Description of practices

16. Description of laboratory practices

Accessing, opening, reading, revising, understanding, analysing, developing (if it is relevant) and filling (in case of need) of documents about maintenance process procedures in printed and electronic formats.

17. Learning outcomes

a) Knowledge:

The student knows and understands the system, processes, procedures, methods and their conditions for applications including the corresponding documentations of aircraft maintenance and repair.

b) Skills:

The student can understand, apply, use and develop (in case of interest) processes, procedures and methods of aircraft maintenance including the relevant documentations.

c) Attitude:

- The student aims to complete his/her studies at the highest level, under the shortest time, by providing his/her knowledge and capacity at the best to obtain knowledge for deep and independent professional work.
- The student cooperates with professors and mates during the studies.
- The student continuously increases his/her knowledge independently by having information from the external literature to complete his/her studies given by the lectures.

d) Autonomy and responsibility:

- The student takes responsibility for guiding mates by the quality of his/her work and by keeping ethic norms.
- The student takes responsibility for applying the knowledge in line with the studied conditions, limitations and constraints.
- The student can friendly accept the well-established constructive criticism and can utilize that in future.
- The student can accept the form of the cooperation; he/she can work alone or in a team member depends on the actual situation.

18. Requirements, way to determine a grade (obtain a signature)

The condition for fulfilling the subject is to get a mark at the end of the semester. The mark is given by the lecturer for the quality of the completed task(s) during the semester and the performance of all the lab exercises. The requirement for getting mark is the attendance of all the lab exercises.

19. Retake and delayed completion

The participation in laboratory practices is compulsory. The replacement and last possibility for completing the task is according to the TVSZ (Studying and Examination Regulations).

20. Learning materials

Lecture notes, materials and documentations in printed or electronic version.

1. Subject name	Diesel and electric traction						
2. Subject name in Hungarian	Dízel- és villamo	3. Role	sp				
4. Code	KOVRM610	5. Evaluation type	V	6. Credits	5		
7. Weekly contact hours	3(16) lecture	1(5) practice	0(0) lab	8. Curriculum	J		
9. Working hours for fulfill	ing the requireme	nts of the subject			150 hours		
Contact hours	56 hours	Preparation for seminars	10 hours	Homework	10 hours		
Reading written materials	42 hours	Midterm preparation	12 hours	Exam preparation	20 hours		
10. Department	Department of A	eronautics, Naval Archi	tecture and Rai	ilway Vehicles			
11. Responsible lecturer	Dr. Szabó Andrá	s					
12. Lecturers	Dr. Szabó Andrá	s, Hillier István, Kiss Cs	saba				

14. Description of lectures

Design properties of railway Diesel engines, dynamical processes of injection and control systems. Turbocharging systems of railway diesel engines. Analysing of the vibrations caused by powertrain elements. Functional properties of Diesel-hydraulic and Diesel-electric powertrain systems, machine-group optimization, transient operation processes. Energy supply of the electric vehicles, pantograph systems, protection and safety-technique features. Electro-mechanical and controlled systems of the electric traction units. Analysis of the work done and energy-consumption of Diesel and electric traction units.

15. Description of practices

In the framework of practical lessons solving tasks connected with the themes of the lectures. Suiting of the transmission systems elements, determination of the interaction curves.

16. Description of laboratory practices

17. Learning outcomes

a) Knowledge:

- Understands and applies the upload systems of railway diesel engines and the theoretical background of their operation.
- Understands and can apply the mathematical procedures which are appropriate to solve the problems of the railway power transmission. Understands and competently applies the methods which are appropriate to determine the characteristics of the energetic and environment-load of railway traction.

b) Skills:

- Able to apply the required mathematical and technological knowledge for solving the problems of the railway traction.
- Able to identify, to evaluate and manage by system-approach the effect mechanism of the railway traction systems and processes. Able to execute the condition surveys connected with diesel and electric traction, and based on this able to elaborate the complex developing proposals.

c) Attitude:

- Open and receptive to know the development possibilities and knowledges which are taken place on the field of the railway traction. Accepts the professional and ethical values-system connected with the professional area of the railway.
- Pursuing to develop of new the methods and tools connected with the railway traction.
- Pursuing to use complex and on system-oriented mentality based approach in the work.

d) Autonomy and responsibility:

Pro-activity in the solution of professional tasks, the self-standing application of the knowledges.

18. Requirements, way to determine a grade (obtain a signature)

During the semester there is necessary the individual solving of some tasks (ability, attitude, responsibility). The criterion of signature is both the active participation at the class (attitude), and the complete solving of the semester's tasks (knowledge, ability, autonomy). During the semester there is necessary to successfully write two midterm tests (knowledge, ability, autonomy). In the fields of attitudes and autonomy the results achieved in the semesters are included in the final classification by weight 50%. At the end of semester there is an examination (knowledge, ability, attitude).

19. Retake and delayed completion

Possibility to refit the control works and the homeworks, to repeat the examination, properly to the Study and Exam Regulations.

20. Learning materials

Gábor P.: Villamos vasutak. Department's publication.; Varga J. (sz): Vasúti Diesel-vontatójárművek, Technical Pulisher, Bp. 197-

Szüle D.: Hidrodinamikus erőátvitel. Techical Publisher, Budapest, 197-;

Zobory I.: Hidrodinamikus erőátvitel. Department's publication. BME VJT, Bp. 200-

Szabó A.: Villamos erőátvitel. Department's publication, BME VJT, Bp. 200- ; Varga Jenő: Vasúti diesel vontatójárművek. Bp. 197-

Other department's publications.

transportation.bme.hu

Subject description

Version: 03. 12. 2019.

1. Subject name	Discrete Control Design						
2. Subject name in Hungarian	Diszkrét irányítások tervezése		3. Role	sp			
4. Code	KOKAM658	5. Evaluation type	v	6. Credits	4		
7. Weekly contact hours	2(10) lecture	0(0) practice	2(11) lab	8. Curriculum	J		
9. Working hours for fulfill	ing the requireme	nts of the subject			120 hours		
Contact hours	56 hours	Preparation for seminars	18 hours	Homework	20 hours		
Reading written materials	8 hours	Midterm preparation	8 hours	Exam preparation	10 hours		
10. Department	Department of C	ontrol for Transportation	n and Vehicle S	Systems			
11. Responsible lecturer	Dr. Gáspár Péte	r					
12. Lecturers	Dr. Gáspár Péte	r, Dr. Bécsi Tamás					
13. Prerequisites	-(-),-; -(-),-; -(-)-,						

14. Description of lectures

System Theory, Theory of Linear Time-Variable Dynamic Discrete Time Systems. Z-transformation. Dynamics and mathematical description of discrete time systems. Design of P, PI and PID controllers. State feedback. Designing observers. In the second half of the subject, high-level control planning and optimization techniques are described. Soft Computing Methods, Fuzzy Theory, Genetic Algorithms, Optimization.

15. Description of practices

16. Description of laboratory practices

Implementation of the methods learned during the lectures, by using MATLAB, Simulink and embedded platforms.

17. Learning outcomes

a) Knowledge:

- Is familiar with the theory of describing discrete time linear systems.
- Knows the basic discrete regulatory design and monitoring design principles.
- Knows the basics of Fuzzy systems.
- Knows the basics of genetic algorithms.

b) Skills:

- Is able to design and analyze discrete linear controllers.
- Is able to apply basic soft-computing techniques.

c) Attitude:

- Is interested in modern IT solutions.
- Capable of algorithmic thinking that can be applied in other areas.

d) Autonomy and responsibility:

In addition to known environments, it is able to acquire other unknown program languages and development tools in autodidact.

18. Requirements, way to determine a grade (obtain a signature)

Two midsemester exams, which are the prerequisite of the final exam. The final grade depends only on the final exam.

19. Retake and delayed completion

Both midterm exams can be retried once.

20. Learning materials

Lecture Notes

1. Subject name	Dynamics of vehicle, active- and passive safety						
2. Subject name in Hungarian	Járműdinamika, aktív- és passzív járműbiztonság			3. Role	sp		
4. Code	KOGJM641	5. Evaluation type	V	6. Credits	4		
7. Weekly contact hours	2(10) lecture	0(0) practice	2(11) lab	8. Curriculum	J		
9. Working hours for fulfill	ing the requireme	ents of the subject			120 hours		
Contact hours	56 hours	Preparation for seminars	18 hours	Homework	10 hours		
Reading written materials	18 hours	Midterm preparation	8 hours	Exam preparation	10 hours		
10. Department	Department of A	utomotive Technologies	3				
11. Responsible lecturer	Dr. Török Árpád						
12. Lecturers	Dr. Melegh Gáb	or, Dr. Török Árpád, Vid	a Gábor				
12. Lecturers		or, Dr. Torok Arpau, Viu	a Gaboi				
13. Prerequisites	-(-),-; -(-),-; -(-)-,						

14. Description of lectures

Force on the wheel of the vehicle, modern wheel models, static and dynamic geometric characteristics of the wheel from the point of view of road safety. Analyzing the torque and force ratios of the power transmission system, examining its dynamic characteristics. Geometric design of wheel suspension, use of individual suspension elements. The vibration analysis of the vehicle is the element of the suspension. Dynamic testing of the braking of the vehicle, methods of dividing the braking force per axle, the basic schemes of the braking system, the characteristic use of each element. Dynamic analysis of steering, typical use of individual elements (trapezoidal arm, track bar, steering wheel, steering wheel and shaft, ball joints). Presentation of software suitable for the development of vehicle dynamics models, longitudinal and transverse vehicle dynamics, tools of regulation. Dynamic analysis and modeling of rollover processes. The elements of active and passive vehicle safety are: the presentation of vehicle dynamical control systems, systems for mitigating the consequences of accidents, and familiarizing them with their operational characteristics. A detailed description of the sensors and actuators required for the operation of the above systems, the possibilities of using the data stored in these and their control units in the investigation of accidents, during the reconstruction of the vehicle's movement.

15. Description of practices

16. Description of laboratory practices

Creating dynamic models using theoretical knowledge, critical analysis of selected vehicle or vehicle unit, subsystem based on traffic safety considerations.

17. Learning outcomes

a) Knowledge:

- The student has to know the basic system components defining the dynamic properties of the vehicle.
- The student has to know the basic relationships of vehicle dynamics.
- The student has to know the most important methods of vehicle dynamics models.
- The student has to know the road safety effects of vehicle dynamics.
- The student has to be familiar with the operation of the related passive road safety systems.
- The student has to be familiar with the operation of related active traffic safety systems.

b) Skills:

- The student is able to build a simplified dynamic vehicle model. The student is capable of describing and using vehicle dynamic equations.
- The student is capable of employing applications to determine vehicle dynamic characteristics.

c) Attitude:

- The student aims to maximize their abilities by making their studies at the highest possible level, proficient and independent.
- The student aims to cooperate with the instructor and the other students to improve knowledge.
- The student aims to continue to imrpove the knowledge of the material parts of the lessons through continuous independent learning.
- The student aims to use the information technology and computing tools (word processing computer software, mathematical software, image editing software, etc.), but also seeks to use classical devices (paper, ruler, pencil, hand-held calculator, editing, etc.).
- The student aims to get to know and routinely use the tools needed to solve the tasks.
- The student aims to provide accurate, error-free and precise work.

d) Autonomy and responsibility:

- The student is responsible for setting an example forthe other students rgarding the quality of its work and ethical standards.
- The student applies the knowledge acquired during the course in a responsible manner with regard to their validity limits.
- The student accepts openly the grounded critical remarks.
- The student accepts the framework for cooperation, can do its job independently or as part of a team, depending on the situation.

Master Programme (MSc) transportation.bme.hu Page 46/110 Version: 03. 12. 2019.

18. Requirements, way to determine a grade (obtain a signature)

During the semester 1 midterm test has to be completed with more the 50 % of the maximal points. The conditions for obtaining the signature are the completing the midterm test, attending all labs and submitting the homework on accepted level. Final outcome of the subject is defined by the result of the mid-term exam in 30% proportion, the homework in 20% proportion, and the final exam in 50% proportion. All requirements have to be fulfilled to successfully finish the subject.

19. Retake and delayed completion

The midterm test can be retaken once. The homework can be delivered once additionally. One lab can be done once additionally.

20. Learning materials

1. Subject name	Electronics – electronic measurement systems						
2. Subject name in Hungarian	Elektronika - elek	Elektronika - elektronikus mérőrendszerek		3. Role	k		
4. Code	KOKAM103	5. Evaluation type	f	6. Credits	4		
7. Weekly contact hours	2(9) lecture	1(5) practice	0(0) lab	8. Curriculum	JK		
9. Working hours for fulfill	ing the requireme	nts of the subject			120 hours		
Contact hours	42 hours	Preparation for seminars	8 hours	Homework	0 hours		
Reading written materials	52 hours	Midterm preparation	18 hours	Exam preparation	0 hours		
10. Department	Department of C	ontrol for Transportatio	n and Vehicle S	Systems			
11. Responsible lecturer	Dr. Szabó Géza						
12. Lecturers	Dr. Szabó Géza,	Dr. Szabó Géza, Dr. Hrivnák István, Dr. Borbás Lajos					
13. Prerequisites	-(-),-; -(-),-; -(-)-,						

14. Description of lectures

It provides engineering knowledge (and develops BSc knowledge further) about the basic theory of electronics and electronic measurement systems, about modeling them, and about their use in transport systems. Introduces students to the operating principles of the basic elements of electronics and measurement technology, the modeling and analysis methodology of circuitry with active circuit elements. It reviews the methods of measuring various electrical and mechanical quantities and the possibilities of processing the measurement results. It illustrates the possibilities of use through various examples of transport sectors. Topics: Basics of network analysis, Four Pole Theory; analysis rules for circuit elements and networks. Use of active electronic devices in switching mode, analyzing switched operation. Use of active electronic devices in linear operation; small signal AC models of components and networks and analyzing such networks. The use of operational amplifiers (OpAmps). Frequency dependency, frequency dependent amplifiers.

Basics of measurement technology, measurement theory. Measurement of signals and signal parameters. Measurement characteristics of signaling and signal transformation. Measurement characterization of signal sources. Signal analysis tools. Review of measurement errors in measurement systems, failure analysis and measurement accuracy issues. Transmitters and transducers of the measuring system. Measuring circuits. Features and tools for signal processing and data storage. Measurement of basic electrical parameters. Voltage measurement, current measurement. Frequency and time measurement. Measuring instruments and measuring tools, calibration. Time and frequency domain. Measurements in the frequency domain. Possibilities of electronic measurement of mechanical quantities. Application of computerized measurement environments for measurement, data collection tasks; signal processing methods. Practical demonstration and active measurement with a special mechanical tension and strain gauge. Failure analysis of equipment and subsystems containing rotating elements using noise and vibration tests.

15. Description of practices

Application of the principles presented on the lectures.

16. Description of laboratory practices

17. Learning outcomes

a) Knowledge:

 Understand and can apply the circuit analysis techniques of electronic circuits; has knowledge of measurement and measurement theory related to transport and vehicle engineering.

b) Skills:

 Able to analyze or specify electronic sub-systems (eg. motor control or safety traffic control devices) in the field of transport and vehicle.

c) Attitude:

 To participate in solving electric problems in the field of transport or vehicle, to work efficiently and willingly with specialists of other fields (in particular: electrical engineering).

d) Autonomy and responsibility:

 He/she is aware of and treats the responsibility associated with the task solution during electronic system analysis and specification.

18. Requirements, way to determine a grade (obtain a signature)

Two midterm tests. The final result based on the average of the tests.

19. Retake and delayed completion

One test can be retried at the end of the semester.

20. Learning materials

Lecture Notes

4. Code	Motortervezés I. KOGGM670 2(10) lecture	5. Evaluation type	v	3. Role	sp
		5. Evaluation type	v	0.0.114	
7. Weekly contact hours	2(10) lecture		•	6. Credits	4
	_(,	0(0) practice	2(11) lab	8. Curriculum	J
9. Working hours for fulfilling	g the requiremen	nts of the subject			120 hours
Contact hours	56 hours	Preparation for seminars	18 hours	Homework	0 hours
Reading written materials	28 hours	Midterm preparation	8 hours	Exam preparation	10 hours
10. Department	Department of Au	tomotive Technologies	}		
11. Responsible lecturer	Dr. Zöldy Máté				
12. Lecturers	Nyerges Ádám, V	ass Sándor, Bárdos Á	dám		

14. Description of lectures

Grouping motor simulations. Acoustic motor simulation models, basic equations. Flow, pressure loss and heat transfer in suction and exhaust systems. Acoustic effects and their utilization. Flow junctions. Valve flows, geometry and construction of the combustion chamber. Aspects of hole-stroke ratio, valve dimensions and compression ratio selection. Modeling of combustion processes, main parameters. Laws of Wall Loss. Modeling the motor's mechanical loss. Determining the engine fill pressure and the required fuel dose to achieve the specified power target. Fitting and cooperating with the internal combustion engine. Reduced Characteristics of Uploaders. Regulation of Uploaders. Mechanical and thermal stress on the engine piston. Design and geometry of the piston. The main aspects and methods of scaling. Plunger studs and loads, design procedures.

15. Description of practices

16. Description of laboratory practices

Planning the combustion space of the engine to be designed, preparing the main workflow simulation, and analyzing the piston's structure.

17. Learning outcomes

- a) Knowledge:
 - Knowledge of vehicle testing methods.
- b) Skills:
 - Ability to develop Vehicle Test Methods.
- c) Attitude:
 - Openness to new opportunities in the field.
- d) Autonomy and responsibility:
 - Participate in solving independent tasks.

18. Requirements, way to determine a grade (obtain a signature)

During the semester 1 midterm test has to be completed with more the 50 % of the maximal points. The conditions for obtaining the signature are the completing the midterm test. Final grade equals to the result of the written exam.

19. Retake and delayed completion

The midterm test can be retaken once.

20. Learning materials

Version: 03. 12. 2019.

BUDAPEST UNIVERSITY OF TECHNOLOGY AND ECONOMICS Faculty of Transportation Engineering and Vehicle Engineering Subject description

1. Subject name	Engine de	Engine design II.						
2. Subject name in Hungarian	Motortervezés II.			3. Role	sp			
4. Code	KOGGM671	5. Evaluation type	f	6. Credits	5			
7. Weekly contact hours	2(10) lecture	0(0) practice	2(11) lab	8. Curriculum	J			
9. Working hours for fulfill	ing the requiremen				150 hours			
Contact hours	56 hours	Preparation for seminars	18 hours	Homework	0 hours			
Reading written materials	58 hours	Midterm preparation	18 hours	Exam preparation	0 hours			
10. Department	Department of Au	utomotive Technologies	3					
11. Responsible lecturer	Dr. Zöldy Máté							
12. Lecturers	Nyerges Ádám, \	/ass Sándor, Bárdos Á	dám					
13. Prerequisites	Engine design I(-),-; -(-)-,	(KOGGM670), strong;						

14. Description of lectures

Theoretical questions of engine design. Conditions for cylinder design, engine block selection. Crankshaft Engine Structure. Features of its components, solutions used in automotive engines. Crankshaft, flywheel dimensioning. Methods of mass balancing. Usual solutions. Main bearing cover design, material selection. Essential aspects of valve control, customary solutions, design features. Sizing and selecting material for cylinder head. Technical documentation for the engine design. Typical design, design, dimensioning of engine parts. Developing your lubricating, cooling and starting system.

15. Description of practices

16. Description of laboratory practices

Calculating, drawing and consulting parts based on the engine's main workflow calculation.

17. Learning outcomes

- a) Knowledge:
 - Knowledge of engine design.
- b) Skills:
 - Ability to design an internal combustion engine.
- c) Attitude:
 - Openness to new opportunities in the field.
- d) Autonomy and responsibility:
 - Participate in solving independent tasks.

18. Requirements, way to determine a grade (obtain a signature)

In the course of the semester, 1 midterm test shall be completed. The result of your closure matched if more than 50% of the maximum score was achieved. The condition for obtaining a signature is a qualified midterm test. Final grade equals to the result of written exam.

19. Retake and delayed completion

The midterm test can be retaken once.

20. Learning materials

Subject description

Version: 03. 12. 2019.

4. Code	Járműipari környe	1		3. Role	sp
	KOKAM656				
7. Weekly contact hours		5. Evaluation type	v	6. Credits	4
y contact near	2(10) lecture	0(0) practice	2(11) lab	8. Curriculum	J
9. Working hours for fulfilling	g the requiremer	nts of the subject			120 hours
Contact hours	56 hours	Preparation for seminars	18 hours	Homework	0 hours
Reading written materials	24 hours	Midterm preparation	12 hours	Exam preparation	10 hours
10. Department	Department of Co	ontrol for Transportation	n and Vehicle S	ystems	
11. Responsible lecturer	Dr. Bécsi Tamás				
12. Lecturers	Dr. Bécsi Tamás,	Dr. Aradi Szilárd, Törő	o Olivér		

14. Description of lectures

The course aims the studying of the technologies developed for the tasks of environment sensing of an automated vehicle, the currently available technologies and the corresponding signal processing techniques. First, the course introduces the inner sensors of the vehicles, such as position, velocity, translation or rotation, basics of their physical operation and their limitations. After this, the main principles of environment sensing, such as ultrasonic, radar, lidar and machine vision systems are introduced through application examples. To strengthen the robustness of the collected data, several typical sensor fusion techniques are also studied.

15. Description of practices

16. Description of laboratory practices

During the laboratory courses of the subject, The main goal is the software implementation of the knowledge and methods learned during the lecture and the examination of the known algorithms .

17. Learning outcomes

a) Knowledge:

- Is familiar with the sensors for measuring vehicle status, their operating principles.
- Is familiar with the possibilities and limitations of environmental sensors used today (Radar, Lidar, Ultrasound, Camera Systems).
- Is familiar with the sensory fusion techniques used in environmental sensing.
- Is familiar with the methods of processing the data of environmental sensors.

b) Skills:

- Can interpret the data of different sensors.
- Is able to design an algorithm for simple determination of the environmental situation based on sensor data.
- Is able to select an appropriate sensor architecture for the implementation of a designated driving support / autonomous vehicle function.

c) Attitude:

- Is interested in the latest developments of automotive sensors.
- Is interested in the algorithmization aspect of the sensor information processing tasks.

d) Autonomy and responsibility:

Being able to work in a team responsibly to design an autonomous vehicle function.

18. Requirements, way to determine a grade (obtain a signature)

Final exam can be taken in case the two midsemester exams are succesful.

19. Retake and delayed completion

One exam can be retried at the end of the semester.

20. Learning materials

Lecture Notes

Subject description

Version: 03. 12. 2019.

	Fixing an	d sealing			
2. Subject name in Hungarian	Kötés és tömítés	technológia		3. Role	sp
4. Code	KOGGM650	5. Evaluation type	V	6. Credits	4
7. Weekly contact hours	2(10) lecture	0(0) practice	2(11) lab	8. Curriculum	J
9. Working hours for fulfilli	ing the requireme	nts of the subject			120 hours
Contact hours	56 hours	Preparation for seminars	14 hours	Homework	12 hours
Reading written materials	24 hours	Midterm preparation	4 hours	Exam preparation	10 hours
10. Department	Department of A	utomotive Technologies	3		
11. Responsible lecturer	Dr. Bán Krisztián	1			
12. Lecturers	Dr. Markovits Ta	más, dr. Göndöcs Balá:	ZS		

14. Description of lectures

Advanced joining technologies used in vehicle productions. Laser joining and other processes. Methods and tools for testing the defects of the joints. Materials, constructions and assembly technologies of the applied static and dynamic seals in vehicle components. Methods and tools of tightness test and troubleshooting.

15. Description of practices

16. Description of laboratory practices

Realisation and test of the joining techniques. Implementating sealing solutions and performing sealing test. Development of adhesive technology in independent student task.

17. Learning outcomes

- a) Knowledge:
 - Understanding the presented sealing and joining processes.
- b) Skills:
 - Ability to develop the technologies.
- c) Attitude:
 - Openness to the new possibilities of the field.
- d) Autonomy and responsibility:
 - Participate in individual problem solving.

18. Requirements, way to determine a grade (obtain a signature)

During the semester 1 midterm test has to be completed with more the 50 % of the maximal points. In the semester participation in labs is mandatory and the planning task is required to be delivered to an acceptable level. The condition of the signature is the correspondingly qualified midterm exam, fulfilment of all lab activities and task submission. The result of the exam give the basis for the final grade.

19. Retake and delayed completion

The midterm test can be retaken once. The planning task can be delivered once additionally. One lab can be done once additionally.

20. Learning materials

Version: 03. 12. 2019.

BUDAPEST UNIVERSITY OF TECHNOLOGY AND ECONOMICS Faculty of Transportation Engineering and Vehicle Engineering

1. Subject name	Instrumental tests for motor vehicles, measurement technology						
2. Subject name in Hungarian	Gépjárművek m	űszeres vizsgálata		3. Role	sp		
4. Code	KOGGM668	5. Evaluation type	f	6. Credits	4		
7. Weekly contact hours	0(0) lecture	0(0) practice	4(21) lab	8. Curriculum	J		
9. Working hours for fulfill	ing the requireme	ents of the subject			120 hours		
Contact hours	56 hours	Preparation for seminars	28 hours	Homework	30 hours		
Reading written materials	6 hours	Midterm preparation	0 hours	Exam preparation	0 hours		
10. Department	Department of A	Automotive Technologies	3				
11. Responsible lecturer	Dr. Török Árpád						
12. Lecturers	Dr. Török Árpád						

14. Description of lectures

15. Description of practices

16. Description of laboratory practices

In line with the advanced needs of advanced vehicle engineer training, it introduces students to vehicle testing methods and vehiclespecific measurement techniques. Students will learn the methods and tools of dynamic test track measurements. During vehicle dynamics measurements, the behavior of each vehicle system is also focused, such as the braking system, steering system or chassis. According to the development direction of the age, the HIL practices of the test pad are also part of the subject. In addition to vehicle dynamics measurements, it is also important to learn the methods of roadside metering and roller bed benchmarking. Engine brake pad measurements are used to describe the state of the art combustion engine testing methods. But it is not only research that is closely related to development that has been included in the subject matter, but we also introduce the subject's students to the most modern diagnostic systems of our day. Laboratory measurements with test report preparation.

17. Learning outcomes

- a) Knowledge:
 - Knowledge of vehicle testing methods.
- b) Skills:
 - Ability to develop Vehicle Test Methods.
- c) Attitude:
 - Openness to new opportunities in the field.
- d) Autonomy and responsibility:
 - Participate in solving independent tasks.

18. Requirements, way to determine a grade (obtain a signature)

During the semester 1 midterm test has to be completed with more the 50 % of the maximal points. The midterm grade is defined by the result of the mid-term exam in 60% proportion and the homework in 40% proportion. All requirements have to be fulfilled to successfully finish the subject.

19. Retake and delayed completion

The midterm test can be retaken once. The homework can be delivered once additionally.

20. Learning materials

Master Programme (MSc) transportation.bme.hu Page 53/110 Version: 03. 12. 2019.



Subject description

1. Subject name	Machine I	ntelligence			
2. Subject name in Hungarian	Intelligens gépek			3. Role	sp
4. Code	KOALM644	5. Evaluation type	v	6. Credits	4
7. Weekly contact hours	2(10) lecture	2(11) practice	0(0) lab	8. Curriculum	J
9. Working hours for fulfill	ing the requireme	nts of the subject			120 hours
Contact hours	56 hours	Preparation for seminars	12 hours	Homework	15 hours
Reading written materials	17 hours	Midterm preparation	0 hours	Exam preparation	20 hours
10. Department	Department of M	aterial Handling and Lo	gistics Systems	s	
11. Responsible lecturer	Dr. Szirányi Tam	ás			
12. Lecturers	Dr. Szirányi Tam	ás, Bohács Gábor, Róz	zsa Zoltán		
13. Prerequisites	-(-),-; -(-),-; -(-)-,				

14. Description of lectures

The subject has the purpose of extending the knowledge of the students about the following topics: origin and areas of artificial intelligence; expert systems, fuzzy systems, neural networks; basic methods of image processing and shape recognition; basic methods of identification and biometrics; path planning, navigation and control of mobil robots; autonom mobile machines and automated guided vehicles.

15. Description of practices

During the practice the students are solving examples about the topic of the lectures.

16. Description of laboratory practices

17. Learning outcomes

a) Knowledge:

- Knowing the processes, typical structures and elements of intelligent machines. Knowing the fundamental biometrics.
- Having comprehensive knowledge about the different areas of artificial intelligence. Knowing the basiscs of shape recognition.
- Knowing the computational description of images and their fundamental properties. Knowing the topics of gait and speech recognition. Knowing the decision making techniques. Knowing the different types of autonom machines and their properties.
- Having comprehensive knowledge about mobil robot navigation and control.

b) Skills:

- Being able to apply the knowledge in tasks related to mobil robots. Application of decision making methods.
- Being able to apply of different shape recognition algorithms. Being able to solve selection, navigation and routing problems.
- Being able to solve the problems alone or in group and efficiently transfer the knowledge. Having original/innovative ideas.

c) Attitude:

- Working efficiently alone and in group. Seeking for relations to other subjects.
- Being open to use mathematical and informatic tools. Seeking to know and learn the neccesary tools.
- Seeking to solve the problems accurately and error-free.

d) Autonomy and responsibility:

- Finding solutions alone. Taking into considereations the effects of the decisions. Applying systematic approach.

18. Requirements, way to determine a grade (obtain a signature)

The evaluation of the learning results is based on the written (homework) and oral (oral exam) performance. Students must complete a homework assignment during the semester. At the end of the semester, the requirement is to submit the task at a minimum level. The exam pass is 30% based on the homework and 70% on the oral examination. The homework can be corrected until the end of the week of examinations.

19. Retake and delayed completion

The oral exam can be re-take first free of charge. The second and higher re-take of the same subject has charge regulated by the university.

20. Learning materials

Moodle online notes provided by the department; Bernd Jahne: Digital Image Processing, 5st edition, Springer, Heidelberg, 2002; W. K. Pratt: Digital Image Processing, Wiley, 200-; Kató Zoltán, Czúni László: Számítógépes látás, Typotex, 2011; Anil K. Jain, Patrick Joseph Flynn, Arun A. Ross: Handbook of Biometrics, ISBN 978-0-387-71040-2; Horváth Gábor: Neurális hálózatok és műszaki alkalmazásaik, ISBN: 9634205771

1. Subject name	Machines	erial production	1		
2. Subject name in Hungarian	Építőipari gépek	tervezése		3. Role	sp
4. Code	KOALM672	5. Evaluation type	V	6. Credits	5
7. Weekly contact hours	2(11) lecture	2(11) practice	1(6) lab	8. Curriculum	J
9. Working hours for fulfill	ing the requireme	nts of the subject			150 hours
Contact hours	70 hours	Preparation for seminars	19 hours	Homework	30 hours
Reading written materials	5 hours	Midterm preparation	6 hours	Exam preparation	20 hours
10. Department	Department of M	aterial Handling and Lo	gistics System	S	
11. Responsible lecturer	Dr. Bohács Gábo	or			
12. Lecturers	Dr. Bohács Gábo	or, Dr. Rácz Kornélia, R	ózsa Zoltán		

14. Description of lectures

Computer-aided design of crushers, optimal design of the moving mechanism. Equation of motion of vibration fibers, effect of imbalance on the vibration picture. Designing the relationship between mixer design, paddle movement and mixing quality. Sizing of concrete pumps, dynamics of movement of the valve change mechanism. Vibrating and energetic dimensioning of vibrating concrete compactors. Characteristics of scaling and control system of concrete steel processing machines.

15. Description of practices

Presentations are presented in the context of examples. Consultation on planning task.

16. Description of laboratory practices

Presentation of working practices of industrial partners during plant visits.

17. Learning outcomes

a) Knowledge:

- Know the types and structure of crushing and screening machines.
- Comprehensive knowledge of the technological processes of machines.
- Know technological characteristics and their relationships.
- Know the different solutions used in industrial practice.
- Know the design theories.

b) Skills:

- Able to apply the skills efficiently and in an integrated manner to your crushing and screening machines.
- Consciously apply the learned designing methods.
- Capable of determining the required technological parameters of an equipment.
- Able to design equipment that meets the specified parameters
- Able to solve the problems that have arisen alone or in a team, to pass on his knowledge effectively.
- It has original, innovative ideas.

c) Attitude:

- Work at a high level in a group and independently.
- Searching for relationships with other subjects.
- Open to use math tools.
- Seek to get to know and routinely use the tools needed for solutions.
- Strive for accurate and error-free task solving.

d) Autonomy and responsibility:

- Develops solutions independently.
- Pay attention to the effects and consequences of your decisions.
- Apply the systemic approach in your thinking.

18. Requirements, way to determine a grade (obtain a signature)

During the semester, a midterm test is taken. The end of semester signing is a minimum to provide a sufficient level of two semi-annual planning tasks and at least a satisfactory outcome of the midterm test. The exam pass is 20% a at home, 30% for homework and 50% for written examination, which students can, if necessary orally.

19. Retake and delayed completion

The homeworks' submission and the midterm test can both be resubmitted once.

20. Learning materials

1. Subject name	Measurer	nent systems	in vehic	ele manufacturi	ng
2. Subject name in Hungarian	Járműgyártási m	éréstechnika		3. Role	sp
4. Code	KOGGM652	5. Evaluation type	f	6. Credits	5
7. Weekly contact hours	2(10) lecture	0(0) practice	2(11) lab	8. Curriculum	J
9. Working hours for fulfill	ing the requireme	nts of the subject			150 hours
Contact hours	56 hours	Preparation for seminars	18 hours	Homework	18 hours
Reading written materials	46 hours	Midterm preparation	12 hours	Exam preparation	0 hours
10. Department	Department of A	utomotive Technologies	S		
11. Responsible lecturer	Dr. Bánlaki Pál				
12. Lecturers	Dr. Bánlaki Pál				
12. Lecturers					
13. Prerequisites	-(-),-; -(-),-; -(-)-,				

14. Description of lectures

Basic concepts of measurement technology, measurement methods, measurement errors, systematic errors, accidental errors, law of error summing. Measuring instruments: length gauges, constant values (measuring columns, gauges), variable length gauges, mechanics (caliper, micrometer, fine probes, gauges), optical (optometer, length measuring machine, workshop microscope, laser interferometer), angular measuring tools, methods, pneumatic, electrical sensors and measuring systems. Coordinate measuring machines, spatial measurements. Typical measurement tasks and tools: shape failure measurements, position error measurements, surface characteristics (surface roughness, topography), gear measurements, thread measurements. Design of measurement technology, within the system and at the finished piece. Measuring tool management. Automatic size control. Surface digitization. Process measurement technology (temperature, vibration, force, torque, etc.), monitoring systems. Calibration and calibration of measuring instruments. Statistical Process Control (SPC).

15. Description of practices

16. Description of laboratory practices

Complex Measurements (length, shape, surface, 1D, 2D, 3D measurements. 3D surface and shape digitising, scanning methods.

17. Learning outcomes

a) Knowledge:

- The student has to know the basic measurement procedures and equipments used in the course of vehicle manufacturin processes.
- The student has to know the theoretical basics of metrology, the problems to be solved in the XXI. century, and the demands connected tp to Industry 0 progress.

b) Skills:

The student is able to apply the learnt procedures and equipments in a professional way.

c) Attitude:

Strives for active participation in lectures and practices.

d) Autonomy and responsibility:

- Accepts the frameworks for completing the subject, and performs its tasks independently and responsibly, in accordance with ethical norms.
- Apply responsibly the knowledge acquired during the course with regard to their validity limits.

18. Requirements, way to determine a grade (obtain a signature)

The conditions for obtaining the final signature are the completing the midterm test, (20%), taking part on all the labs, and submiting an acceptable individual task (30%). The subject can be fulfilled by an written final exam (50%). There is an opportunity to make up each tasks on the base of ad hoc discussions.

19. Retake and delayed completion

The midterm test and the final test can be retaken once.

20. Learning materials

Version: 03. 12. 2019.

1. Subject name	Measurement techniques and signal processing in vehicles						
2. Subject name in Hungarian	Jármű méréstec	hnika és jelanalízis		3. Role	sp		
4. Code	KOKAM635	5. Evaluation type	v	6. Credits	8		
7. Weekly contact hours	4(19) lecture	0(0) practice	2(9) lab	8. Curriculum	J		
9. Working hours for fulfill	ling the requireme	ents of the subject			240 hours		
Contact hours	84 hours	Preparation for seminars	22 hours	Homework	60 hours		
Reading written materials	42 hours	Midterm preparation	12 hours	Exam preparation	20 hours		
10. Department	Department of C	Control for Transportation	n and Vehicle S	Systems			
11. Responsible lecturer	Dr. Soumelidis A	Alexandros					
12. Lecturers	Dr. Soumelidis A	Alexandros					
13. Prerequisites	-(-),-; -(-),-; -(-)-,						

14. Description of lectures

Instrumental sensing, measurement as a means of obtaining information and cognition. The role of measurements in the design and operation of vehicle systems. The measurement process. Simple and complex sensors, smart sensors. The concept of sensory fusion. Sensor systems, sensor networks Measuring tools, signal transducers, samplers, quantizers, processing devices. Measuring basic physical quantities. Characteristics of measurement, reduction of errors. Measuring the dynamic energy and thermal characteristics of vehicles. Specificity of instruments used for measurement. Construction of measuring systems for laboratory and operational measurements. Treatment of measurement signals using classical and electronic data collection systems. Measurement of complex vehicle systems. Measuring the status of systems. Status estimation and parameter estimation based on system model. The Principle of Kalman Filtering. System parameter estimation, system identification. Methods to increase the reliability of measurement, redundancy, diversity. Classification of signals. Signal representations, time and frequency domain, parametric and nonparametric descriptions. The basic methods of signal analysis. Signal Processing Algorithms. Digital signal processing. Hardware and software tools for embedded computing. Devices for distributed task solving. Communication tools, wired and wireless networks. Communication networks, sensor networks. Application of signal processing in vehicle systems. Object and Event Detection. Application in vehicle control systems.

15. Description of practices

16. Description of laboratory practices

The course is complemented by laboratory measurements that demonstrate the microcomputer realization of basic measurement and signal processing systems.

17. Learning outcomes

- a) Knowledge:
 - Understands and applies circuit analysis techniques for electronic circuits; has knowledge of measurement and measurement theory related to transport, engineering and transport.
- b) Skills:
 - Is capable of analyzing or specifying electronic sub-systems (eg motor control or safety control devices) in the field of transport
- c) Attitude:
 - Participates in solving electrical problems in the field of transport or vehicles, works efficiently and willingly to work with specialists in other fields (especially electrical engineering).
- d) Autonomy and responsibility:
 - Is aware of, and manages the responsibilities associated with, the task solution during electronic system analysis and specification.

18. Requirements, way to determine a grade (obtain a signature)

Two midterm exams and an individual home work which are the prerequisite of the final exam.

19. Retake and delayed completion

The midterm exam can be retried.

20. Learning materials

Lecture Notes

Subject description

Version: 03. 12. 2019.

4. Code 7. Weekly contact hours 2	Szerkezeti anyag KOJSM663 2(10) lecture	5. Evaluation type	v	3. Role 6. Credits	sp
7. Weekly contact hours 2		31	V	6. Credits	4
•	2(10) lecture	O(O) practice			4
		0(0) practice	2(11) lab	8. Curriculum	J
9. Working hours for fulfilling	the requiremer	nts of the subject			120 hours
Contact hours 5	56 hours	Preparation for seminars	18 hours	Homework	20 hours
Reading written materials	12 hours	Midterm preparation	4 hours	Exam preparation	10 hours
10. Department	Department of Ve	ehicle Elements and Ve	ehicle-Structure	Analysis	
11. Responsible lecturer	Dr. Béda Péter				
12. Lecturers	Dr. Béda Péter				

14. Description of lectures

Material modelling. Role of the constitutive equations, their build up and construction. Material law types. Types of behaviour based on material science experiments. Presentation of elastic and plastic bodies, methods for studies. Rheological models, examples of application.

15. Description of practices

16. Description of laboratory practices

Individual and guided practice lessons

17. Learning outcomes

a) Knowledge:

- The student knows the notion and composition of a constitutive equation.
- Knows the material types and the matematical tools needed for their description.
- Knows the modern measuring processes in material study.
- Knows the mathematica tools to describe elastic and plastic bodies.
- Knows the rheological models and their typical field of application.

b) Skills:

- The student is able to identify the type of a given material and to choose the appripriate measuring process.
- Is able to discuss the result of a measurement process.
- Is able to assemble the appropriate constitutive equation based on measurement results.
- Is able to identify the material equation's constants from measurement data.

c) Attitude:

- The student makes an effort to gather all the available informations in a given domain.
- Cooperates with his fellow students and the teacher.
- Is open minded towards new and innovative ideas and researches.
- Uses informatical and computational devices for his work.

d) Autonomy and responsibility:

- The student is conscient about his responsibility towards the society and his company.
- Asks for the colleagues' expertise and judgement when working.
- Considers challenges with responsibility.

18. Requirements, way to determine a grade (obtain a signature)

The requirement of the signature determined by the points from 1 semestrial homework, and additionally 1 non-compulsory test. Final grade from exam (100%).

19. Retake and delayed completion

Second test possibility for those not present on the test, possibility of delayed deadline for homework.

20. Learning materials

Lecture notes

Version: 03. 12. 2019.

BUDAPEST UNIVERSITY OF TECHNOLOGY AND ECONOMICS Faculty of Transportation Engineering and Vehicle Engineering

1. Subject name	Mechatro	systems			
2. Subject name in Hungarian	Gépjármű-mecha	atronikai rendszerek ter	vezése	3. Role	sp
4. Code	KOGGM622	5. Evaluation type	f	6. Credits	5
7. Weekly contact hours	2(10) lecture	0(0) practice	2(11) lab	8. Curriculum	J
9. Working hours for fulfill	ing the requiremen	nts of the subject			150 hours
Contact hours	56 hours	Preparation for seminars	18 hours	Homework	58 hours
Reading written materials	18 hours	Midterm preparation	0 hours	Exam preparation	0 hours
10. Department	Department of A	utomotive Technologies	S		
11. Responsible lecturer	Dr. Tihanyi Viktor	r			
12. Lecturers	Dr. Tihanyi Viktor	r			
13. Prerequisites	-(-),-; -(-),-; -(-)-,				

14. Description of lectures

Elektromechanics fundaments. Electric machine types. Construction of electric machines. Losses, temperature rise and cooling of electric machines. Modeling of electric machines. Power electronics. Losses, temperature rise and cooling of power electronics. Control of actuators. Connectors. Automotive requirements of mechatronic systems. Complex mechatronic systems.

15. Description of practices

16. Description of laboratory practices

Self chosen mechatronic system evaluation.

17. Learning outcomes

- a) Knowledge:
 - Knowledge of Mechatronics.
- b) Skills:
 - Ability to develop mechatronic units.
- c) Attitude:
 - Openness to new opportunities in the field.
- d) Autonomy and responsibility:
 - Participate in solving independent tasks.

18. Requirements, way to determine a grade (obtain a signature)

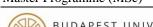
An individual task fullfilment is required for the signiture. The final mark will be provided taking the exam result and the individual task result into account with weighted average of 60-40%.

19. Retake and delayed completion

Individual taks replacement one.

20. Learning materials

Slides



Subject description

Version: 03. 12. 2019.

1. Subject name	Mechatro	5			
2. Subject name in Hungarian	Mechatronika és	mikroszámítógépek		3. Role	k
4. Code	KOKAM604	5. Evaluation type	f	6. Credits	4
7. Weekly contact hours	2(10) lecture	0(0) practice	2(11) lab	8. Curriculum	J
9. Working hours for fulfill	ing the requireme	nts of the subject			120 hours
Contact hours	56 hours	Preparation for seminars	18 hours	Homework	4 hours
Reading written materials	18 hours	Midterm preparation	24 hours	Exam preparation	0 hours
10. Department	Department of C	ontrol for Transportation	n and Vehicle S	Systems	
11. Responsible lecturer	Dr. Gáspár Péte	r		•	
12. Lecturers	Lövétei István				

14. Description of lectures

The developement and disciplines of mechatronics. Theoretical structures of automats (controlled and regulated machines). A historical overwiev of the development of computing. Integrated circiut technology. Generation of microcontrollers, its main types. Main elements of robot controllers (overwiev). Sensors, actuators. Programming of embedded systems. Tools of the hardware engineering (AutoCad, OrCad, Protel). Simulation softwares (Symula, MatLab). Motor controlling, regulation. Pneumatic machines. Transport application examples (cars platoon on public roads, the 75 Hz train controlling system).

15. Description of practices

16. Description of laboratory practices

Microcontroller - type 8051 - programming by Assembly and C languages. Machine and compiled languages in microcomputer programming. Architectures of microcontrollers, push button and led controlling. Programming of cloks, timers, interrupts and AD converters. Programming of virtual display and Num Pad.

17. Learning outcomes

a) Knowledge:

- Knows the basics of building embedded systems.
- Knows the basic serial communication techniques.
- Knows the basic principles of A / D and D / A conversion.
- Knows basic signal processing algorithms.

b) Skills:

- Capable of programming embedded systems.
- Is able to design data collection systems.

c) Attitude:

- Is interested in modern IT solutions.
- d) Autonomy and responsibility:
 - Is able to apply the knowledge acquired here to other similar, yet unknown systems.

18. Requirements, way to determine a grade (obtain a signature)

2 midterm exams from theory and two individual programming task (one ASM code, one C code). The final grade is the mean of the grades of the four tasks.

19. Retake and delayed completion

Both midterm exams can be retried once, both individual tasks can be delayed completed.

20. Learning materials

Chew/Sen Gupta: Embedded Programming, Second Edition, 2008, ISBN: 978-0-9800541-0-1, Lecture notes

1. Subject name	Numerica	l methods			
2. Subject name in Hungarian	Numerikus móds	zerek		3. Role	k
4. Code	KOVRM121	5. Evaluation type	f	6. Credits	4
7. Weekly contact hours	2(9) lecture	0(0) practice	1(5) lab	8. Curriculum	AJK
9. Working hours for fulfill	ing the requiremer	nts of the subject			120 hours
Contact hours	42 hours	Preparation for seminars	11 hours	Homework	20 hours
Reading written materials	35 hours	Midterm preparation	12 hours	Exam preparation	0 hours
10. Department	Department of A	eronautics, Naval Archi	tecture and Ra	ilway Vehicles	
11. Responsible lecturer	Dr. Rohács Józse	ef			
12. Lecturers	Dr. Bicsák Györg	у			
13. Prerequisites	-(-),-; -(-),-; -(-)-,				

14. Description of lectures

Introduction: scope of lectures, content and requirements. System analysis, model generation, modelling and simulation. General models, simplifications. Source of errors, model types and solution possibilities. Analytic, geometric and numerical solutions. Functions, vectors, matrices, basic operations. Classical and floating-point error-calculation. Sensitivity and numerical stability. Investigation of solution technics. Representing the solutions, evaluation. Solution of system of equations. Single variable, non-linear equations. Successive approximation, Newton iteration and secant method. Solution of polynomial equation. Horner method and Newton-method. Numerical solution of linear system of equations. Gauss-elimination and LU decomposition. Numerical solution of Eigenvalue problem. Extremum problems, optimization. Linear programming, simplex method. Optimization of non-linear functions. Non-linear programming. Gradient method. Functions, series of functions, approximation. Taylor series, MacLaurin series, Fourier series. Polynomial-interpolation, Newton, Lagrange and Hermite interpolation. Application of Splines. Generating curves and surfaces with using Splines. Bezier polynomials, NURBS surfaces. Approximation, Chebyshev and Padé approximation. Harmonical analysis, fast Fourier transformation (FFT). Numerical differentiation, integration. Approximation of derivatives using finite difference method. Approximation of derivatives using Lagrange and Newton interpolation formulas. Numerical integration, general quadrature formula. Trapezoidal and Simpson formula. Romberg iteration. Initial value problems, ordinary differential equations. Explicit formulas: Euler method, 4th order Runge-Kutta method, Implicit formulas, predictor-corrector methods. Approximation of partial differential equations. Boundary conditions, finite difference method, finite volume method, finite element method. Stochastic process modelling. System input data generation. Monte-Carlo simulation.

15. Description of practices

16. Description of laboratory practices

MATLAB application of the introduced methods.

17. Learning outcomes

- a) Knowledge:
 - Knowing the fundamentals of numerical approximation methods used in engineering instead of analytic algorithms. Knowing to find and apply the most suitable numerical method for a certain problem.
- b) Skills:
 - Can implement different algorithms to a programming language and to find the best approximation method for a given mathematical problem.
- c) Attitude:
 - Interested, responsive.
- d) Autonomy and responsibility:
 - Can work individually and in teamwork.

18. Requirements, way to determine a grade (obtain a signature)

2 midterm exams from the theoretical part, 50 points / exam. 1 project work for a group of 4-5 students, for n*100 points (n is the number of students). The points can be divided between the group members according to their whish. Grade calculation: summing all the points, the total points gives the final grade as follows: 0 - 79 - 1; 80 - 109 - 2; 110 - 139 - 3; 140 - 169 - 4; 170 - 5

19. Retake and delayed completion

Because of the point-collection system, no minimum points are determined for the midterm exams or for the project work. The retake possibilities are the following: on the replacement week the 1st midterm exam, or the 2nd midterm exam can be tried again for 50 points, or a combined 1st+2nd midterm exam retake for 100 points.

20. Learning materials

Examples, documents and training materials, given out during lectures, presentations; György Bicsák, Dávid Sziroczák, Aaron Latty: Numerical Methods; Ramin S. Esfandiari: Numerical methods for engineers and scientists using MATLAB, ISBN 978-1-4665-8570-6 Erwin Kreyszig: Advanced engineering mathematics, 10th edition, ISBN 978-0-470-45836-5

Master Programme (MSc) transportation.bme.hu Page 61/110 Version: 03. 12. 2019.

Subject description

	Operation	n of railway v	ehicles		
2. Subject name in Hungarian	Vasúti járművek	üzeme		3. Role	sp
4. Code	KOVJM409	5. Evaluation type	V	6. Credits	3
7. Weekly contact hours	2(7) lecture	0(0) practice	0(0) lab	8. Curriculum	J
9. Working hours for fulfilli	ing the requireme	ents of the subject			90 hours
Contact hours	28 hours	Preparation for seminars	4 hours	Homework	0 hours
Reading written materials	36 hours	Midterm preparation	12 hours	Exam preparation	10 hours
10. Department	Department of A	Aeronautics, Naval Archi	tecture and Ra	ilway Vehicles	
11. Responsible lecturer	Dr. Csiba Józse	f			
12. Lecturers	Németh István,	Kisteleki Mihály			

14. Description of lectures

Service processes for railway vehicles. Vehicle input, the actual service timing and vehicle output as components of a random service process. Inventory problems in the operation of railway vehicles, the theory of minimum cost-storing and purchase. Statistical theory of the operating system of railway vehicles based on the technical state. Analysis of the operation reliability of railway vehicles, reliability-based operation/maintenance (RCM system). Railway vehicle diagnostics, vehicle diagnostics and stationary equipments, stations. Systems for identifying of vehicles and their operational modes. Operational properties of braked trains, braking-difficulties, dynamical- and thermal processes.

15. Description of practices

16. Description of laboratory practices

17. Learning outcomes

a) Knowledge:

- Understands and applies the mathematical and scientific principles and procedures of the railway vehicles operation.
- Understands and can apply in a wide circle the theories and terminologies elaborated for professional area of the railway vehicles operation. Knows and understands the basic facts, limits and development possibilities of the railway vehicles operation.
- Knows and understands the traffic, logistic, environment-, work- and fire protection viewpoints of the railway vehicles operation.
- Knows and understands the information and communication techniques which are connected with the railway vehicles operation.

b) Skills:

- Able to apply in innovative way the required mathematical and scientific principles and procedures for solving the problems connected with the vehicles operation.
- Able to apply, to analyze and to evaluate the methods applied in the field of the railway vehicles operation.
- Shows ability to apply integrated knowledges in the field of the railway vehicles operation.

c) Attitude:

- Open and receptive to know and to pass on the developments and innovations which are taken place on the field of the railway vehicles operation. The sense of vocation is depth.
- Accepts the professional and ethical values-system connected with the professional area of the railway.
- Pursuing to use complex and on system-oriented mentality based approach to the processes.

d) Autonomy and responsibility:

- Pro-activity in professional work, the self-standing selection and application of the solution methods.
- Making decision circumspectly and responsibility.
- Takes into account in the decisions the regulations of the environment, the law and the engineering ethics.

18. Requirements, way to determine a grade (obtain a signature)

The criterion of signature is the active participation at the class (attitude). During the semester there is necessary successfully to write two midterm tests (knowledge, ability, autonomy). In the fields of attitudes and autonomy the results achieved in the semesters are included in the final classification by weight 50%. At the end of semester there is an examination (knowledge, ability, attitude).

19. Retake and delayed completion

Possibility to refit the midterm tests, to repeat the examination, properly to the Study and Exam Regulations.

20. Learning materials

Zobory: Megbízhatóságelmélet. Department's publication.. Bp.199- 33 o.

Zobory: Vasúti járművek üzemeltetéselmélete. Department's publication.. Bp.199-48 o.

Kaufmann: Az optimális programozás. MK 198- 415 o.

1. Subject name	Practice in technology of manufacturing and materials in vehicle industry						
2. Subject name in Hungarian	Jármű-anyagted	chnológia projekt		3. Role	sp		
4. Code	KOGGM648	5. Evaluation type	v	6. Credits	4		
7. Weekly contact hours	0(0) lecture	2(10) practice	2(11) lab	8. Curriculum	J		
9. Working hours for fulfill	ing the requireme	ents of the subject			120 hours		
Contact hours	56 hours	Preparation for seminars	22 hours	Homework	26 hours		
Reading written materials	6 hours	Midterm preparation	0 hours	Exam preparation	10 hours		
10. Department	Department of A	Automotive Technologies					
11. Responsible lecturer	Dr. Bán Krisztiá	n					
12. Lecturers	Dr. Bán Krisztiá	n, Dr. Bánlaki Pál, Dr. M	arkovits Tamás	s, Hlinka József, Dr. Takác	s János, Dr. Lovas Anta		
13. Prerequisites	-(-),-; -(-),-; -(-)-,						

14. Description of lectures

15. Description of practices

The student is involved in an industrial R&D process or scientific research related to manufacturing technology or material technology in a department, in a sub-task that is solved with the help of a leading instructor. The student participate in the project meetings and reports held with the customer respectively to have an overview of the whole project process. The student acquires knowledge in the field of research methodology, acquires experimental design, and evaluates the management of measurement data in a computer environment. Student acquires experimental design, handling and evaluating measurement data in a computer environment.

16. Description of laboratory practices

Student carries out experiments, completes measurements as part of a project.

17. Learning outcomes

a) Knowledge:

- Acquires knowledge of the project process and their design, subdivision and timing. Acquires knowledge of experimental design.
- Acquires knowledge of methods for evaluating measurement data.

b) Skills:

- Depending on the complexity of the task, in a workgroup or independently she/he is able to plan a project process, break it down
 into part tasks, and schedule it in time.
- Depending on the complexity of the task, she/he is able to prepare an experimental project in a workgroup or independently.
- Depending on the complexity of the task, she/he is able to design and execute measurements or experiments in a workgroup or independently.
- Depending on the complexity of the task, she/he is able to process and interpret the results in a workgroup or independently.
- Able to provide a written or oral summary of the results of the subtask undertaken.
- Able to collect literature on a specific topic and compile a summary based on it.

c) Attitude:

- Strives to apply the knowledge acquired during the practices in the project task.
- Open to collaborate with the supervisor and his students. Seeks to improve communication.

d) Autonomy and responsibility:

- Accepts the frameworks for completing the subject, and performs its tasks independently and responsibly, in accordance with ethical norms.
- She/he is aware that the success of the project depends on her/him, so she/he is aware of his responsibilities.
- Tries to carry out the task entrusted to him independently and according to his knowledge, and if she/he feels the need, he asks for help from the supervisor.
- Apply responsibly to the knowledge acquired during the course with regard to their validity limits.

18. Requirements, way to determine a grade (obtain a signature)

For fulfilling the requirements of signature, students submit a written summary of the completed task. During the verbal exam they report it verbally also, and the results of report gives the basis for the grade.

19. Retake and delayed completion

The supplementation of the written work and oral report is possible during the supplementation week.

20. Learning materials

Educational materials of the department or, depending on the project task, individually agreed resources.

Version: 03. 12. 2019.

BUDAPEST UNIVERSITY OF TECHNOLOGY AND ECONOMICS Faculty of Transportation Engineering and Vehicle Engineering

1. Subject name	Production process quality assurance in the vehiclindustry						
2. Subject name in Hungarian	Járműipari gyár	tási folyamatok minőség	3. Role	k			
4. Code	KOGGM611	5. Evaluation type	f	6. Credits	2		
7. Weekly contact hours	2(7) lecture	0(0) practice	0(0) lab	8. Curriculum	J		
9. Working hours for fulfill	ing the requireme	ents of the subject			60 hours		
Contact hours	28 hours	Preparation for seminars	4 hours	Homework	0 hours		
Reading written materials	22 hours	Midterm preparation	6 hours	Exam preparation	0 hours		
10. Department	Department of A	Automotive Technologies	S				
11. Responsible lecturer	Dr. Markovits Ta	amás					
12. Lecturers	Ászity Sándor						
	-(-),- ;						
13. Prerequisites	-(-),-; -(-)-,						

14. Description of lectures

Automotive Production Systems and Quality Assurance System - transition from mass production to customer demand production. Custom manufacture, mass production, customer order production. Quality standards - ISO 9001, TS16949 and other automotive quality assurance standards. Quality Production System Principles - Manufacturing Basics Determined, Business Premises Management Quality Notes. Quality Cost - Quality Role in Marketing and Corporate Strategy. The magic triangle is quality, cost, and regulation. Value approach and main losses. Continuous Quality - PDCA Cycle: Data Collection, Analysis, Measurement and Standardization, Problem Solving at the Reason, A3 Circuit, Control Plan. Example - Automatic translation of the original Poka Yoke. Employee involvement - team work and characteristics of interest. Statistical Methods - SPC, Six Sigma, FMEA. Quality Flow Crawl (QVSM). Quality and Logo - Just in Time and Just in Sequence.

15. Description of practices

16. Description of laboratory practices

17. Learning outcomes

- a) Knowledge:
 - Know the qualty processes in the automotive industry.
- b) Skills:
 - Able to use the quality tools.
- c) Attitude:
 - Openness to the new possibilities of the field.
- d) Autonomy and responsibility:
 - Participate in individual problem solving.

18. Requirements, way to determine a grade (obtain a signature)

During the semester 1 midterm test has to be completed with more the 50 % of the maximal points. The conditions for obtaining the credits are the completing the midterm test. The mark of the subject will be the result of midterm test.

19. Retake and delayed completion

The midterm test can be retaken once.

20. Learning materials

Version: 03. 12. 2019.

1. Subject name	Programming in C and Matlab						
2. Subject name in Hungarian	Programozás C- és Matlab nyelven			3. Role	k		
4. Code	KOKAM603	5. Evaluation type	f	6. Credits	4		
7. Weekly contact hours	1(10) lecture	0(0) practice	2(11) lab	8. Curriculum	AJ		
9. Working hours for fulfill	ing the requireme	nts of the subject			120 hours		
Contact hours	42 hours	Preparation for seminars	0 hours	Homework	0 hours		
Reading written materials	24 hours	Midterm preparation	54 hours	Exam preparation	0 hours		
10. Department	Department of C	ontrol for Transportatio	n and Vehicle S	Systems			
11. Responsible lecturer	Dr. Bécsi Tamás						
12. Lecturers	Dr. Bécsi Tamás	, Dr. Aradi Szilárd, Törő	ó Olivér				
12. Lecturers		, Dr. Aradi Ozilard, Tore	Olivei				
13. Prerequisites	-(-),-; -(-),-; -(-)-,						

14. Description of lectures

The subject aims the learning of the C and Matlab programming languages and environments. These tools aim the students in the implementation tasks required by other courses. The goal on one hand is the introduction of the syntax of the two languages: Types, variables, data structures. Flow control, if-then, loops, functions, complex types and data structures. On the other hand, through the learning of syntax, the design and application of basic algorithm design paradigms is also studied.

15. Description of practices

16. Description of laboratory practices

In the laboratory practice, the goal is to learn the independent use of the syntactic and algorithmic design skills that are known at the lecture. In doing so, students learn the programming of languages through prepared examples in their development environments.

17. Learning outcomes

a) Knowledge:

- Knows the basic syntax and structure of the two programming environments.
- Knows how the types, operators, and basic instructions work.
- Is familiar with the process control principles and syntax of structured programs, branches, sequences, cycles.
- Know the complex data structures, their use.
- Knows the basic algorithm design paradigms.

b) Skills:

- Can write simple standalone programs in the two program languages concerned.
- Can implement informally or formally specified algorithms.
- Can program source code interpretation, error correction.
- Is able to test and optimize ready-made programs and modules.

c) Attitude:

- Is interested in modern IT solutions.
- Capable of algorithmic thinking that can be applied in other areas.

d) Autonomy and responsibility:

- In addition to known environments, it is able to acquire other unknown program languages and development tools in autodidact.
- Capable of designing and implementing software modules alone, responsibly.
- Is able to consult in a team in algorithmic and programming tasks, to make independent decisions.

18. Requirements, way to determine a grade (obtain a signature)

Two midterm exams. The final grade is the rounded average of the exams.

19. Retake and delayed completion

One midterm exam can be retried in the delayed completion period.

20. Learning materials

Lecture Notes, Dennis Ritchie: The C programming language, Matlab help

transportation.bme.hu

Subject description

Version: 03. 12. 2019.

1. Subject name	Project				
2. Subject name in Hungarian	Projektmunka			3. Role	sp
4. Code	KOVRM633	5. Evaluation type	f	6. Credits	3
7. Weekly contact hours	0(0) lecture	1(5) practice	2(9) lab	8. Curriculum	J
9. Working hours for fulfill	ing the requiremen	nts of the subject			90 hours
Contact hours	42 hours	Preparation for seminars	18 hours	Homework	30 hours
Reading written materials	0 hours	Midterm preparation	0 hours	Exam preparation	0 hours
10. Department	Department of A	eronautics, Naval Archi	tecture and Rai	lway Vehicles	
11. Responsible lecturer	Dr. Veress Árpáo	1			
12. Lecturers	Dr. Beneda Káro Árpád, Jankovics		Or. Gáti Balázs,	Dr. Rohács Dániel, Dr. Ro	hács József, Dr. Veress
13. Prerequisites	-(-),-; -(-),-; -(-)-,				

14. Description of lectures

15. Description of practices

Get acquainted with the industrial and research activities of the Department. Selection of a project work fits with the profile of the hosting Department. Specify subtasks, determine the schedule and timeline. Complete the work by weekly consultations (revision, evaluation and next steps). Prepare and present the results in the requested format and extent including the results of the literature research, the evaluation, verification, plausibility check, validation (if any) and conditions (limitations) with highlighting next steps.

16. Description of laboratory practices

Depending on the task, it is possible to perform the task as well as to consult in the framework of laboratory activities.

17. Learning outcomes

- a) Knowledge:
 - Know the procedure of the given research, know how to prepare report.
- b) Skills:
 - Able to summarize and present the result achieved in the project, able to use the tools of informatics.
- c) Attitude:
 - Interested, motivated, responsive.
- d) Autonomy and responsibility:
 - Independent, takes care for the deadlines.

18. Requirements, way to determine a grade (obtain a signature)

Preparation of a report (or article with presentation) about the project work according to the specification of the supervisor.

19. Retake and delayed completion

The delivery is completed in the last week of the semester. Delayed delivering of the requested document(s) in the delayed completion period after the payment of the fine.

20. Learning materials

Literature based on the selected project, offered by the supervisor

transportation.bme.hu

Subject description

Version: 03. 12. 2019.

1. Subject name	Project w	Project work						
2. Subject name in Hungarian	Projekt feladat			3. Role	sp			
4. Code	KOVRM628	5. Evaluation type	f	6. Credits	2			
7. Weekly contact hours	0(0) lecture	1(3) practice	1(4) lab	8. Curriculum	J			
9. Working hours for fulfill	ing the requireme	ents of the subject			60 hours			
Contact hours	28 hours	Preparation for seminars	11 hours	Homework	21 hours			
Reading written materials	0 hours	Midterm preparation	0 hours	Exam preparation	0 hours			
10. Department	Department of A	eronautics, Naval Archi	tecture and Ra	ilway Vehicles				
11. Responsible lecturer	Dr. Simongáti G	yőző						
12. Lecturers	Dr. Simongáti G	Dr. Simongáti Győző, Dr. Hargitai L. Csaba						
11. Responsible lecturer 12. Lecturers	Dr. Simongáti G		aba	•				
13. Prerequisites	-(-),-; -(-),-; -(-)-,							

14. Description of lectures

15. Description of practices

Ship design or research poject according to the actual work of industrial partners or the department, preparation of a report of the project.

16. Description of laboratory practices

Work in a computer laboratory.

17. Learning outcomes

- a) Knowledge:
 - Know the procedure of the ship desig or the design related research, know how to prepare a report.
- b) Skills:
 - Able to summarize and present the result achieved in the project, able to use the tools of informatics.
- c) Attitude:
 - Interested, responsive, independent, take care for the deadlines.

18. Requirements, way to determine a grade (obtain a signature)

Preparation of 1 report about project work.

19. Retake and delayed completion

Delayed submission of the homework.

20. Learning materials

Related national and international scientific literature.

Subject description

Version: 03. 12. 2019.

1. Subject name	Projectmanagement in automotive industry					
2. Subject name in Hungarian	Járműipari projektirányítás			3. Role	k	
4. Code	KOKKM617	5. Evaluation type	f	6. Credits	2	
7. Weekly contact hours	2(7) lecture	0(0) practice	0(0) lab	8. Curriculum	J	
9. Working hours for fulfill	ing the requireme	ents of the subject			60 hours	
Contact hours	28 hours	Preparation for seminars	4 hours	Homework	10 hours	
Reading written materials	6 hours	Midterm preparation	12 hours	Exam preparation	0 hours	
10. Department	Department of 1	ransport Technology ar	nd Economics			
11. Responsible lecturer	Nagy Zoltán					
12. Lecturers	Nagy Zoltán					
13. Prerequisites	-(-),-; -(-)-,					

14. Description of lectures

Features of vehicle design projects. Defining project goals. Identifying stakeholders. Methodology for preparing preliminary feasibility studies. Accounting and defining the necessary resources, budget management, time management, scheduling. Risks analysis and management of implementation. Development of project strategy, external-internal communication.

15. Description of practices

16. Description of laboratory practices

17. Learning outcomes

a) Knowledge:

The student learns the basics and goals of project management, about the stakeholders in vehicle design projects and the rules, is aware of the processes of work breakdown structure (WBS), scheduling, resource and cost estimates, the methods of risk management, knows the applicable communication techniques.

b) Skills:

The student can define goals and project environment, has the capability of measuring progress, balancing project resources and risks and the capability of effective project communication.

c) Attitude:

The student thinks in komplex manner, recognizes the need for project management, works in a group independently on a high level, looks for cooperation with professionals in connected areas.

d) Autonomy and responsibility:

The student carries out own solutions, able to make responsible decisions independently, and execute them in consultation with the project stakeholders and attentive to the effects and consequences of the decisions.

18. Requirements, way to determine a grade (obtain a signature)

1 midterm test, 1 (team) homework, weights of requirements in final mark: result of midterm test (50%), homework document and presentation (50%).

19. Retake and delayed completion

Midterm test correction possibility for those not present on the test, possibility of delayed deadline for home work.

20. Learning materials

Presentation slides and electronic course material.

4. Code	Vasúti járműrend KOVRM608			3. Role	sp
	KOVRM608				
7 Weekly contact hours		5. Evaluation type	v	6. Credits	5
7. Weekly contact flours	3(16) lecture	1(5) practice	0(0) lab	8. Curriculum	J
9. Working hours for fulfilling	g the requiremer	nts of the subject			150 hours
Contact hours	56 hours	Preparation for seminars	10 hours	Homework	15 hours
Reading written materials	37 hours	Midterm preparation	12 hours	Exam preparation	20 hours
10. Department	Department of Ae	eronautics, Naval Archit	tecture and Rai	ilway Vehicles	
11. Responsible lecturer	Dr. Zábori Zoltán				
12. Lecturers	Dr. Zábori Zoltán				

14. Description of lectures

The railway vehicle as a dynamical system. Main motion and parasitic motions. Railway vehicle vibration analysis. Analysis of the spring and damper elements using the characteristic surface above the state space. The wheel-rail rolling contact. Eigen-frequencies and stability reserves, limit cycles and chaotic motions. The non-linear models. The wheel-rail wear process. The track-vehicle system dynamics. Definition and measurement of track irregularities. Spectral characteristics of the track irregularities. Parameter sensitivity of the track-vehicle system. Parameter optimization. Measurement procedures for examining the vehicle-track system processes.

15. Description of practices

Solving computation tasks connected with the themes of the lectures.

16. Description of laboratory practices

17. Learning outcomes

a) Knowledge:

- Understands and applies the mathematical and scientific principles, relations and procedures necessary to cultivate professional area of the railway vehicle-dynamic. Understands and can apply in a wide circle the theories and terminologies elaborated for professional area of railway vehicle-dynamics.
- In details knows and understands the data collection methods and problem solving techniques of the railway vehicle-dynamics.
- Knows and understands the methods of the computer modelling and simulation which are connected with the railway vehicledynamics. Knows the problem solving techniques which are applicable in the research or scientific work.

b) Skills:

- Able to apply the required mathematical and scientific principles and procedures for solving the problems coming up in the railway vehicle-dynamics.
- Able to apply in innovative way the principles and terminologies of the railway vehicle-dynamics.
- Able to identify, to evaluate and manage by system-approach the effect mechanism of the dynamical processes coming up in the railway vehicles.

c) Attitude:

- Open and receptive to know and to accept the developments and innovations which are taken place on the field of the speciality
 of railway vehicle dynamics.
- Accepts the professional and ethical values-system connected with the professional area of the railway.
- Pursuing to develop of the new methods and tools connected with the railway vehicles.
- Pursuing to use complex and on system-oriented mentality based approach to the processes.

d) Autonomy and responsibility:

- Pro-activity in the solution of professional tasks, the self-standing selection of the solution methods.

18. Requirements, way to determine a grade (obtain a signature)

The criterion of signature is both the active participation at the class (attitude), and the complete solving of the semester's tasks (knowledge, ability, autonomy). During the semester there is necessary to successfully write two midterm tests (knowledge, ability, autonomy). In the fields of attitudes and autonomy the results achieved in the semesters are included in the final classification by weight 50%. At the end of semester there is an examination (knowledge, ability, attitude).

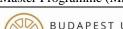
19. Retake and delayed completion

Possibility to refit the control works and the homeworks, to repeat the examination, properly to the Study and Exam Regulations.

20. Learning materials

Simonyi A.: Vasúti járművek dinamikája, Közlekedési dokumentációs Kft., Bp. 199-

Department's publications.



Subject description

Version: 03. 12. 2019.

1. Subject name	Reliability, Safety and Security in the Vehicle Industry					
2. Subject name in Hungarian	Biztonság és me	ság és megbízhatóság a járműiparban		3. Role	sp	
4. Code	KOKAM660	5. Evaluation type	f	6. Credits	3	
7. Weekly contact hours	2(7) lecture	0(0) practice	0(0) lab	8. Curriculum	J	
9. Working hours for fulfill	ing the requireme	ents of the subject			90 hours	
Contact hours	28 hours	Preparation for seminars	8 hours	Homework	0 hours	
Reading written materials	36 hours	Midterm preparation	18 hours	Exam preparation	0 hours	
10. Department	Department of C	Control for Transportatio	n and Vehicle S	Systems		
11. Responsible lecturer	Dr. Sághi Baláz	S				
12. Lecturers	Dr. Sághi Baláz	 S				

14. Description of lectures

Definition of the safety and the reliability, intoduction. Basic specification and analysis techniques. Introduction to vehicle industry standards with particular regard to the standard ISO 26262 . Safety levels, classification of functions. Safety issues of the information systems of vehicules (cyber security). Vehicle vulnerabilities through classic automotive networks. Safety risks and defense in the vehicles connected to the internet or using V2X communication.

15. Description of practices

16. Description of laboratory practices

17. Learning outcomes

a) Knowledge:

- Knows the guidelines of the ISO 26262 standard for the automotive industry.
- Is familiar with the concepts and mathematical apparatus of basic safety and risk analysis.
- Is familiar with the development methods of safety-critical systems and safety architectures.
- Is familiar with the numerical descriptive tools of reliability and the related calculation methods.

b) Skills:

- Capable of performing safety calculations based on a specification.
- Can perform risk analysis calculations.

c) Attitude:

- Is interested in the safety and reliability issues of autonomous vehicles.
- d) Autonomy and responsibility:
 - Does its work in autonomous and responsible way.

18. Requirements, way to determine a grade (obtain a signature)

For signature: successful completion of the midterm exam. The final grade is calculated as the average of the midterm exam and the verbal exam.

19. Retake and delayed completion

The midterm exam can be retried once.

20. Learning materials

Lecture Notes

1. Subject name	Requirements for superstructure designers					
2. Subject name in Hungarian	Felépítményezői ismeretek			3. Role	sp	
4. Code	KOJSM662	5. Evaluation type	v	6. Credits	4	
7. Weekly contact hours	0(0) lecture	2(10) practice	2(11) lab	8. Curriculum	J	
9. Working hours for fulfill	ing the requireme	ents of the subject			120 hours	
Contact hours	56 hours	Preparation for seminars	22 hours	Homework	20 hours	
Reading written materials	8 hours	Midterm preparation	4 hours	Exam preparation	10 hours	
10. Department	Department of \	/ehicle Elements and Ve	ehicle-Structure	Analysis		
11. Responsible lecturer	Dr. Béda Péter					
12. Lecturers	Dr. Galambosi f	rigyes				
	()					
13. Prerequisites	-(-),-; -(-),-; -(-)-,					

14. Description of lectures

15. Description of practices

Manufacturer's guidelines for superstructure makers. Differences and similarities among manufacturers. Manufacturers guidelines for different types of superstructures and vehicle assembling. Hungarian and international technical requirements, the legal environment. Programming the manufacturing. Requirements for pricing. Individual and guided practice lessons.

16. Description of laboratory practices

Individual and guided practice lessons

17. Learning outcomes

a) Knowledge:

- The student knows the truck makers' recommendations for the superstructure builders.
- Knows the national and european rules for superstructure application, vehicle transformation and vehicle building.
- Knows the national and european rules concerning trucks.

b) Skills:

- The student is able to understand the operation of the given superstructure.
- Is able to prepare the manufacturing of the sperstructure or that of a subassembly, is able to prepare its technical documentation.
- Knowing the manufacturing technology and having specific knowledge, he is able to prepare the quotation.
- Is able to participate the superstructure design process, to perform a subtask individually.

c) Attitude:

- The student makes an effort to gather all the available informations in a given domain.
- Cooperates with his fellow students and the teacher.
- Is open minded towards new and innovative ideas and researches.
- Uses informatical and computational devices for his work.

d) Autonomy and responsibility:

- The student is conscient about his responsibility towards the society and his company.
- Asks for the colleagues' expertise and judgement when working.
- Considers challenges with responsibility.

18. Requirements, way to determine a grade (obtain a signature)

The requirement of the signature determined by the points from 1 semestrial homework, and additionally 1 non-compulsory test. Final grade from exam (100%).

19. Retake and delayed completion

Second test possibility for those not present on the test, possibility of delayed deadline for project work.

20. Learning materials

Lecture notes

Subject description

1. Subject name	Research	and devlopn	nent prod	cess in the veh	icle industry
2. Subject name in Hungarian	Járműipari kutat	ás és fejlesztés folyama	ta	3. Role	k
4. Code	KOGGM614	5. Evaluation type	f	6. Credits	2
7. Weekly contact hours	2(7) lecture	0(0) practice	0(0) lab	8. Curriculum	J
9. Working hours for fulfill	ing the requireme	nts of the subject			60 hours
Contact hours	28 hours	Preparation for seminars	4 hours	Homework	0 hours
Reading written materials	16 hours	Midterm preparation	12 hours	Exam preparation	0 hours
10. Department	Department of A	utomotive Technologies	S		
11. Responsible lecturer	Dr. Zöldy Máté				
12. Lecturers	Wahl István				
13. Prerequisites	-(-),-; -(-),-; -(-)-,				

14. Description of lectures

Research, development and quality. Quality Function Deployment (QFD). Creativity and innovation in research development. The relationship between automotive research and development and continuous innovation activity. Innovation management. Production strategy, quality strategy. Process of product strategy development, product life cycle planning. Innovation management. Managing and evaluating new product ideas. Continuing product ideas into acquisition, development and serial projects. Concept and process of research projects. Features and steps of basic and applied research. List of requirements and product specification. Benchmarking. Concept and process of development projects. Set cost and quality goals. Concept development, concept decision. Preparing and evaluating a feasibility study. Concept of A, B and C patterns. Continuation of the pre-development project into series development. Making a business plan. The concept and process of serial development, product introduction. Steps of serial development, checking and certifying product requirements. V-model concept and steps. Tracking and monitoring the development steps and processes. Production approval process, steps. Raising production, production support. Feedback from experience and production to the research and development process.

15. Description of practices

16. Description of laboratory practices

17. Learning outcomes

- a) Knowledge:
 - Knowledge of the relationship between research and development and quality.
- b) Skills:
 - Ability to improve the relationship between Research and Development and quality.
- c) Attitude:
 - Openness to new opportunities in the field.
- d) Autonomy and responsibility:
 - Participate in solving independent tasks.

18. Requirements, way to determine a grade (obtain a signature)

During the semester 1 midterm test has to be completed with more the 50 % of the maximal points. The conditions for obtaining the midterm grade is the completing the midterm test, the midterm grade reflects the result of the midterm test.

19. Retake and delayed completion

The midterm test can be retaken once.

20. Learning materials

1. Subject name	Road safety, legislative environment, human factors						
2. Subject name in Hungarian	Közlekedésbiztonság, jogi környezet, emberi tényezők			3. Role	sp		
4. Code	KOGGM653	5. Evaluation type	v	6. Credits	4		
7. Weekly contact hours	2(10) lecture	0(0) practice	2(11) lab	8. Curriculum	J		
9. Working hours for fulfill	ing the requiremen	nts of the subject			120 hours		
Contact hours	56 hours	Preparation for seminars	18 hours	Homework	12 hours		
Reading written materials	18 hours	Midterm preparation	6 hours	Exam preparation	10 hours		
10. Department	Department of A	utomotive Technologies	3				
11. Responsible lecturer	Dr. Török Árpád						
12. Lecturers	Dr. Melegh Gábo	r, Dr. Török Árpád, Vid	a Gábor				
13. Prerequisites	-(-),-; -(-),-; -(-)-,						

14. Description of lectures

Legal knowledge: Summary of constitutional law, civil and procedural law, criminal law, criminal procedural law, traffic offenses, basic compensation issues. Human factors in transport: Personal characterisitcs, behavioral forms, health protection, age-related problems, weather effects, seasons, specifically related issues of vegetation and fauna, wild animal related issues. Injuries: Human body, physiological features, injury classification, accident investigation in the face of personal injury, blood alcohol tests, examples of medical accident analysis work.

15. Description of practices

16. Description of laboratory practices

In connection with the topics discussed, students can gain practical experience at external locations and institute visits and deepen their knowledge.

17. Learning outcomes

a) Knowledge:

- The student is familiar with the legal framework needed to understand the legal environment of road safety.
- The student has to know the basic components of the process of legislation and law enforcement.
- The student has to know the basic purpose and means of transport law.
- The student has to know the online and printed aids and applications needed to apply traffic law.

b) Skills:

The student is able to interpret the related legislation. The student is able to apply and use relevant traffic laws.

c) Attitude:

- titude:
- The student aims to cooperate with the instructor and the other students to improve knowledge.
- The student aims to continue to imrpove the knowledge of the material parts of the lessons through continuous independent learning. The student aims to provide accurate, error-free and precise work.

The student aims to maximize their abilities by making their studies at the highest possible level, proficient and independent.

The student aims to use the information technology and computing tools (word processing computer software, mathematical software, image editing software, etc.), but also seeks to use classical devices (paper, ruler, pencil, hand-held calculator, editing, etc.). The student aims to get to know and routinely use the tools needed to solve the tasks.

d) Autonomy and responsibility:

- The student is responsible for setting an example forthe other students rgarding the quality of its work and ethical standards.
- The student applies the knowledge acquired during the course in a responsible manner with regard to their validity limits.
- The student accepts openly the grounded critical remarks.
- The student accepts the framework for cooperation, can do its job independently or as part of a team, depending on the situation.

18. Requirements, way to determine a grade (obtain a signature)

During the semester 1 midterm test has to be completed with more the 50 % of the maximal points. The conditions for obtaining the signature are the completing the midterm test, attending all labs and submitting the homework on accepted level. Final outcome of the subject is defined by the result of the mid-term exam in 30% proportion, the homework in 20% proportion, and the final exam in 50% proportion. All requirements have to be fulfilled to successfully finish the subject.

19. Retake and delayed completion

The midterm test can be retaken once. The homework can be delivered once additionally. One lab can be done once additionally..

20. Learning materials

Master Programme (MSc) transportation.bme.hu Page 73/110 Version: 03. 12. 2019.



Subject description

4. Code K	Hajótervezés KOVRM615 2(10) lecture	5. Evaluation type	v	3. Role 6. Credits	sp 5
		5. Evaluation type	v	6. Credits	5
7. Weekly contact hours 2	2(10) lecture				J
	` '	2(11) practice	0(0) lab	8. Curriculum	J
9. Working hours for fulfilling	the requiremen	ts of the subject			150 hours
Contact hours 5	56 hours	Preparation for seminars	12 hours	Homework	40 hours
Reading written materials 2	22 hours	Midterm preparation	0 hours	Exam preparation	20 hours
10. Department	Department of Ae	ronautics, Naval Archit	tecture and Rai	ilway Vehicles	
11. Responsible lecturer	Or. Simongáti Gy	őző			
12. Lecturers	Or. Simongáti Gy	őző			

14. Description of lectures

Ship design methods. Design spiral. Conceptual design. Economical aspects of ship design. Determination of main dimensions. Weight estimation. Dedsign of Lines. Freeboard and subdivision. Design of propulsion systems, selection of machinery. Tender documentation.

15. Description of practices

Worked examples for supporting the theory.

16. Description of laboratory practices

17. Learning outcomes

a) Knowledge:

 Know and understand the theory and practice of merchant ship design, know the input parameters and boundary conditions, and the calculations and procedures for the preliminary design.

b) Skills:

 Based on the knowledge above the student is able to determine the main dimensions of a vessel for a given generally described scope of work, able to prepare a general arangement drawing, preliminary technical description, lines plan and other drawings repateed to preliminary design. Able to use the Internet and CAD software for his/her work.

c) Attitude:

- Interested, responsive, take care for the deadlines.
- d) Autonomy and responsibility:
 - The student makes responsible decisions, asks for the professional opinions of others, and takes care of the challenges responsibly.

18. Requirements, way to determine a grade (obtain a signature)

Requirements for signature: 1 semestrial home work. 1 exam measuring the theoretical knowledge. The final result is the average of the parts.

19. Retake and delayed completion

Second exam and delayed submission of the homework.

20. Learning materials

Péter Pál Lehel: Hajótervezés (in Hungarian)

Watson: Practical Ship Design (Elsevier, 1998)

Papanikolaou: Ship Design-Methodologies of Preliminary Design (Springer, 2014)

Case studies

1. Subject name	Ship hydrodynamics						
2. Subject name in Hungarian	Hajó-hidrodinamikai számítások 3. Role						
4. Code	KOVRM626	5. Evaluation type	f	6. Credits	4		
7. Weekly contact hours	1(4) lecture	1(5) practice	1(5) lab	8. Curriculum	J		
9. Working hours for fulfill	ling the requireme	nts of the subject			120 hours		
Contact hours	42 hours	Preparation for seminars	13 hours	Homework	23 hours		
Reading written materials	42 hours	Midterm preparation	0 hours	Exam preparation	0 hours		
10. Department	Department of A	eronautics, Naval Archi	tecture and Ra	ilway Vehicles			
11. Responsible lecturer	Dr. Hargitai L. C	saba					
12. Lecturers	Dr. Simongáti Győző, Dr. Hargitai L. Csaba						

14. Description of lectures

Introduction of numerical and analytical calculation methods for determining of hull resistance, wave, speed and pressure field around the hull. Basics of ship specific numerical fluid dynamics calculations, international recommendations for calculation parameters and methods. The method of propeller design and defining propeller open water characteristics.

15. Description of practices

In the exercises, the students practice the ship hydrodynamic calculations.

16. Description of laboratory practices

In laboratory practice, students are trained to determine ship resistance and rudder forces using computer programs.

17. Learning outcomes

a) Knowledge:

- Knows the basics of numerical and analytical flow calculation techniques to determine hull resistance, waveform, and vessel
 velocity and pressure field.
- He/She is familiar with basics of ship specific numerical fluid dynamics calculations, international recommendations for calculation parameters and methods.
- He/She knows method of propeller design and defining propeller open water characteristics.

b) Skills:

Able to use ship specific parameters in a finite element program, in determining the hull resistance and the rudder forces.

c) Attitude:

- Interested, responsive, independent, take care for the deadlines.
- d) Autonomy and responsibility:
 - Pro-activity in professional work, the self-standing selection of the relevant solution methods.
 - Making decision circumspectly.

18. Requirements, way to determine a grade (obtain a signature)

Mid-term requirement: preparing 1 semestrial home work, the final grade equals to the result of semestrial home work.

19. Retake and delayed completion

Delayed submission of the homework

20. Learning materials

Dr. Kovács A.-Dr. Benedek Z.: A hajók elmélete Volker Bertram: Practical ship hydrodynamics

ITTC recommendations

Scientific publications of the department

Master Programme (MSc) transportation.bme.hu Page 75/110 Version: 03. 12. 2019.

Subject description

1. Subject name	Ship motions						
2. Subject name in Hungarian	Hajók dinamikája			3. Role	sp		
4. Code	KOVRM624	5. Evaluation type	V	6. Credits	4		
7. Weekly contact hours	2(11) lecture	1(5) practice	1(5) lab	8. Curriculum	J		
9. Working hours for fulfill	ing the requiremer	nts of the subject			120 hours		
Contact hours	56 hours	Preparation for seminars	15 hours	Homework	15 hours		
Reading written materials	19 hours	Midterm preparation	0 hours	Exam preparation	15 hours		
10. Department	Department of Ae	eronautics, Naval Archi	tecture and Ra	ilway Vehicles			
11. Responsible lecturer	Dr. Hargitai L. Cs	aba					
12. Lecturers	Dr. Hargitai Csab	a					
<u> </u>							
13. Prerequisites	-(-),-; -(-),-; -(-)-,						

14. Description of lectures

Coordinate systems of ships and their relationship. Motion equations of ships based on Newtonian mechanics. The theory of maneuver, the theory of seakeeping. Concept and calculation of added masses. Methods for representation of forces acting on the hull in motion equations. Elemental maneuvers with motion equations. Basics of wave equations, wave spectra. Dynamics of propulsion system.

15. Description of practices

Students are practicing different ship dynamics calculations.

16. Description of laboratory practices

In laboratory practice, students use a computer program to calculate the seakeeping properties of a ship and analyze the results.

17. Learning outcomes

a) Knowledge:

- Knows and understand the coordinate systems that are used to describe ship motions and their relationships.
- She/he is familiar with the motion equations of ships based on Newtonian mechanics.
- She/he knows the concept of added masses and basic methods of calculation.
- She/ he knows the elementary oscillations of ships and their calculations with motion equations.
- Based on the linear maneuver theory, she/he knows how to calculate elementary maneuvers with motion equations.
- She /he knows the basics of wave equations and wave spectra.
- Knows the principles and structure of roll stabilisation systems used on ships.

b) Skills:

- She/he can perform seakeeping tests using a computer program.
- She/he can estimate the expected maneuverability characteristics of a ship.
- She/he can calculate the propulsion system dynamics.

c) Attitude:

- Interested, responsive, independent, take care for the deadlines.
- d) Autonomy and responsibility:
 - Pro-activity in professional work, the self-standing selection of the relevant solution methods.
 - Making decision circumspectly.

18. Requirements, way to determine a grade (obtain a signature)

Mid-term requirement: preparing 1 semestrial home work. Final grade: 1 exam (measuring the theoretical knowledge), 1 semestrial home work, the final grade is the average of the parts.

19. Retake and delayed completion

Second exam and delayed submission of the homework.

20. Learning materials

Dr. Kovács A.-Dr. Benedek Z.: A hajók elmélete

Komm F.: Hajók kézikönyv Hargitai Cs.: Hajók dinamikája

J. Brix: Manoeuvring Technical Manual

E. Trupper: Basic ship theory

E. Lewis: Principles of naval architectures

1. Subject name	Ship strength					
2. Subject name in Hungarian	Hajó-szilárdsági	számítások		3. Role	sp	
4. Code	KOVRM621	5. Evaluation type	f	6. Credits	4	
7. Weekly contact hours	1(4) lecture	1(5) practice	1(5) lab	8. Curriculum	J	
9. Working hours for fulfilli	ing the requireme	nts of the subject			120 hours	
Contact hours	42 hours	Preparation for seminars	13 hours	Homework	23 hours	
Reading written materials	42 hours	Midterm preparation	0 hours	Exam preparation	0 hours	
10. Department	Department of A	eronautics, Naval Archi	tecture and Ra	ilway Vehicles		
11. Responsible lecturer	Dr. Hargitai L. Cs	saba				
12. Lecturers	Dr. Simongáti Gy	∕őző, Dr. Hargitai L. Cs	aba			

14. Description of lectures

Ship structure model types. The ship specific details of numerical strength calculation methods, and its special parameters by ships. Numerical strength calculation methods to determine global and local ship structure loads. Conformity of hull strength in accordance with applicable laws, standards and rules of ship classification societies.

15. Description of practices

Students are practicing ship strength calculations based on rules of ship classification societies, national/international laws and standards.

16. Description of laboratory practices

Students are practicing hull strength calculation with computer programs.

17. Learning outcomes

a) Knowledge:

- Knows and understands the theoretical and practical process of hull strength calculation.
- Knows the hull structure modells for strength calculation, is familiar with the basics of numerical strength calculation methods, and the calculations of ship-specific parameters.
- Knows the methodology for defining global and local hull loads. He/She is familiar with the system and the structure of the laws, standards and classification regulations applicable to ship strength calculations.

b) Skills:

Based on his knowledge, he/she is able to check the strength of a ship's structure in accordance with the requirements of the regulations, laws and standards.

c) Attitude:

- Interested, responsive, independent, take care for the deadlines.
- d) Autonomy and responsibility:
 - Pro-activity in professional work, the self-standing selection of the relevant solution methods.
 - Making decision circumspectly.

18. Requirements, way to determine a grade (obtain a signature)

Mid-term requirement: preparing 1 semestrial home work. Final grade: 1 exam (measuring the theoretical knowledge), 1 semestrial home work, the final grade is the average of the parts.

19. Retake and delayed completion

Second exam and delayed submission of the homework.

20. Learning materials

Hadházi Dániel: Hajóépítés -

P. Rigo-E. Rizzuto: Analysis and Design of Ship Structure

ISO standards

Rules of ship classification societies Scientific publications of department

1. Subject name	Simulation of technical systems						
2. Subject name in Hungarian	Műszaki rendszerek szimulációja 3. Role				sp		
4. Code	KOALM645	5. Evaluation type	V	6. Credits	4		
7. Weekly contact hours	2(11) lecture	1(5) practice	1(5) lab	8. Curriculum	J		
9. Working hours for fulfill	ing the requireme	nts of the subject			120 hours		
Contact hours	56 hours	Preparation for seminars	15 hours	Homework	25 hours		
Reading written materials	3 hours	Midterm preparation	6 hours	Exam preparation	15 hours		
10. Department	Department of M	aterial Handling and Lo	gistics System	S			
11. Responsible lecturer	Dr. Bohács Gábo	or					
12. Lecturers	Gáspár Dániel, Szabó Péter, Dr. Rinkács Angéla						

14. Description of lectures

The basics of process modeling and simulation. Get to know the software background in the following areas: test material flow of production processes, bottlenecks in production lines; designing better factories with production element templates, avoiding installation problems with better visualization; supporting lean endeavors, local and global optimization of manufacturing and logistics processes; analyzing value flows for processes, production, logistics and suppliers; robotization design, minimizing downtime with off-line programming; designing safe and productive jobs from an ergonomic point of view.

15. Description of practices

During the exercises, the students practice each function through software.

16. Description of laboratory practices

During lab work, students perform tasks in a software environment.

17. Learning outcomes

- a) Knowledge:
 - Knows the problem areas of technical simulations.
 - Knows the specific technical software solutions.
- b) Skills:
 - Being able to work with the software.
- c) Attitude:
 - Working efficiently alone and in group.
 - Seeking for relations to other subjects.
- d) Autonomy and responsibility:
 - Finding solutions alone.
 - Taking into considereations the effects of the decisions.
 - Applying systematic approach.

18. Requirements, way to determine a grade (obtain a signature)

The end semester signature depends on the submission of the satisfactory home assignments, satisfactory midterm test and the acceptance of the lab records. The final grade is calculated as: 20% - midterm test, 15-15% of the homeworks and 50% of the written exam, which can be corrected orally by the students if necessary.

19. Retake and delayed completion

The homeworks' final submission and the midterm test both can be resubmitted once.

20. Learning materials

Students can download the subject notes in pdf format via Moodle.

1. Subject name	Structural vibrations						
2. Subject name in Hungarian	Szerkezetek lengései			3. Role	sp		
4. Code	KOJSM665	5. Evaluation type	v	6. Credits	4		
7. Weekly contact hours	2(10) lecture	0(0) practice	2(11) lab	8. Curriculum	J		
9. Working hours for fulfill	ing the requireme	ents of the subject			120 hours		
Contact hours	56 hours	Preparation for seminars	18 hours	Homework	20 hours		
Reading written materials	12 hours	Midterm preparation	4 hours	Exam preparation	10 hours		
10. Department	Department of V	ehicle Elements and Ve	ehicle-Structure	Analysis			
11. Responsible lecturer	Dr. Béda Péter						
12. Lecturers	Dr. Béda Péter,	Dr. Pápai Ferenc					
13. Prerequisites	Mechanics of su -(-),-; -(-)-,	perstructure materials (KOJSM663), st	trong;			

14. Description of lectures

Application of the Lagrange equation of second kind for holonomic and scleronomic conservative sytems. Study and conditions of existence of stable equilibrium. Small vibrations, approximative determination of natural frequencies. Oscillation of bars, axles, strings and membranes. Basics of modal analysis. Criterion of motion stability. Study methods for nonlinear problems. Bifurcation, post-critical states, soft and hard loss of stability.

15. Description of practices

16. Description of laboratory practices

Individual and guided practice lessons

17. Learning outcomes

a) Knowledge:

- The student knows the Lagrange equations of the second kind describing holonomic and scleronomic sytems.
- Knows the existence criteria of the stable equilibrium.
- Knows the equations describing longitudinal, torsional and bending vibrations of rods.
- Knows the vibration theory of shafts, cords and membranes.
- Knows the basics of modal analysis.
- Knows the motion stability criterium for both linear and nonlinear cases.
- Knows the notions of bifurcation and postcritic state, as well as the theory of stability loss.

b) Skills:

- The student is able to check the stability of a structure.
- Is able to analyze the possible vibrations.
- Is able to build linear and non-linear models.
- Is able to study models and to discuss results.

c) Attitude:

- The student makes an effort to gather all the available informations in a given domain.
- Cooperates with his fellow students and the teacher.
- Is open minded towards new and innovative ideas and researches.
- Uses informatical and computational devices for his work.

d) Autonomy and responsibility:

- The student is conscient about his responsibility towards the society and his company.
- Asks for the colleagues' expertise and judgement when working.
- Considers challenges with responsibility.

18. Requirements, way to determine a grade (obtain a signature)

For signature: 2 semestrial homeworks, 2 midter tests with 50% result. Final mark equals to the result of the exam.

19. Retake and delayed completion

Second test possibility for those not present on the test, possibility of delayed deadline for homework.

20. Learning materials

Lecture notes

1. Subject name	Structure analysis						
2. Subject name in Hungarian	Szerkezetanalízis			3. Role	k		
4. Code	KOJSM609	5. Evaluation type	v	6. Credits	4		
7. Weekly contact hours	1(10) lecture	0(0) practice	2(11) lab	8. Curriculum	J		
9. Working hours for fulfill	ing the requireme	nts of the subject			120 hours		
Contact hours	42 hours	Preparation for seminars	18 hours	Homework	20 hours		
Reading written materials	26 hours	Midterm preparation	4 hours	Exam preparation	10 hours		
10. Department	Department of V	ehicle Elements and Ve	ehicle-Structure	Analysis			
11. Responsible lecturer	Dr. Béda Péter						
12. Lecturers	Dr. Béda Péter,	Devecz János					
13. Prerequisites	-(-),-; -(-),-; -(-)-,						

14. Description of lectures

Notion of numerical structure analysis. Numerical model generation from a geometrical model. Theory and application of the finite element analysis in the vehicle technology. Theoretical background of the finite element analysis method (FEA). Improvement of the solution using discretization and polynomial degree increase, method of p-elements and h-elements. Material models: linear, elasto-plastic and hyperelastic ones. Structure of finite element models. Simplification possibilities of geometrical models. Geometry discretisation: mesh generation, notion of mesh independence. Structure of a stiffness analysis: load types, forces, torques, bearing-like loads. Constraints: ideally stiff constraints, elastic constraints. Evaluation of deformation and stress fields. The Galerkin method. Elliptical and parabolic partial differential equations and their solutions. Eigenvalue exercises. The Navier equation and the convection-diffusion energy equation. Matrices of the discretized equations (mass, damping, stiffness). Unicity conditions of the result, initial and limit conditions. Structure of a thermal (convective-diffusive) analysis. Load types, heat sources, convection, heat radiation. Constraints, fixation of temperatures and gradients. Evaluation of temperature and thermal flux fields. Structure of a natural frequency analysis. Evaluation of natural frequencies and vibration modes. Application of FEA for lifetime optimisation for load varying in time. Bases of structure optimisation (size, shape, topology) theory. Methods for gradient free optimum seeking in the structure optimization. Model building, setup of design variables, parameters and conditions. Evaluation of the optimization result. New model building from the result of the optimization process. Consideration of ability for manufacturing and realisation. Application of reverse engineering methods during rebuilding the model. Comparative FEA of the original and the optimised model.

15. Description of practices

16. Description of laboratory practices

Guided and individual problem solving

17. Learning outcomes

a) Knowledge:

- The student knows the finite elements theory and the model building.
- Knows the limits of the approximative solution and methods to increase precision.
- Knows the various material models and their application.
- Knows the methods for loading and constraining.
- Knows the mathematical background of the solution and the convergence properties.
- Knows the variuos modeling techniques to extract a given physical quantity as result.
- Knows methods for part optimisation.

b) Skills:

- The student is able to build a finite elements model that suits the geometry of the given structure.
- Is able to build up a model that produces the results that have to be studied.
- Is able to get a result with required precision and to estimate its plausibility.
- Is able to optimize the model upon the given conditions.
- Is able to create a new geometry based on the optimisation results.
- Is able to evaluate the realized work upon the numerical results.

c) Attitude:

- The student makes an effort to gather all the available informations in a given domain.
- Cooperates with his fellow students and the teacher.
- Is open minded towards new and innovative ideas and researches.
- Uses informatical and computational devices for his work.

d) Autonomy and responsibility:

The student is conscient about his responsibility towards the society and his company.

Master Programme (MSc) transportation.bme.hu Page 80/110 Version: 03. 12. 2019.

- Asks for the colleagues' expertise and judgement when working.
- Considers challenges with responsibility.

18. Requirements, way to determine a grade (obtain a signature)

For signature: determined points from 1 semestrial project (teamwork), 1 non-compulsory test, 1 shorter homework. Final grade equals to the result of the exam.

19. Retake and delayed completion

Second test possibility for those not present on the test, possibility of delayed deadline for project work.

20. Learning materials

Slides and examples in electronic format

BUDAPEST UNIVERSITY OF TECHNOLOGY AND ECONOMICS Faculty of Transportation Engineering and Vehicle Engineering

Subject description

Version: 03. 12. 2019.

	Superstructure control technics						
2. Subject name in Hungarian	Felépítmények vezérléstechnikája			3. Role	sp		
4. Code	KOJSM666	5. Evaluation type	f	6. Credits	5		
7. Weekly contact hours	2(10) lecture	0(0) practice	2(11) lab	8. Curriculum	J		
9. Working hours for fulfill	ing the requireme	nts of the subject			150 hours		
Contact hours	56 hours	Preparation for seminars	18 hours	Homework	50 hours		
Reading written materials	12 hours	Midterm preparation	14 hours	Exam preparation	0 hours		
10. Department	Department of Vo	ehicle Elements and Ve	hicle-Structure	Analysis			
11. Responsible lecturer	Dr. Béda Péter						
12. Lecturers	Dr. Pápai Ferenc	;					

14. Description of lectures

Basics of hydraulic, electrohydraulic control and sensors. Basics of built in electrical devices. Recognition of limit cases for stability and load, impeachment of overloading, accident prevention.

15. Description of practices

16. Description of laboratory practices

Individual and guided practice lessons

17. Learning outcomes

a) Knowledge:

- The student knows the theory of the purely hydraulic control.
- Knows the elements of the hydrostatic drives: motors, pumps, cylinders, valves.
- Knows the electrhydraulic sensors, actuators and command units.
- Knows the layout and specifications of a superstructure electric network.
- Knows the stability and load limits of the superstructure.
- Knows about the rules for avoiding failures and accidents.

b) Skills:

- The student is able to understand the requirements for the electric, electronic and hydraulic systems of the superstructure.
- Is able to design electrical and hydraulic systems for a superstructure.
- Is able to recognize the stability and safety limit situations during the superstructure operation.
- Is able to design systems fulfilling the actual safelty rules.

c) Attitude:

- The student makes an effort to gather all the available informations in a given domain.
- Cooperates with his fellow students and the teacher.
- Is open minded towards new and innovative ideas and researches.
- Uses informatical and computational devices for his work.

d) Autonomy and responsibility:

- The student is conscient about his responsibility towards the society and his company.
- Asks for the colleagues' expertise and judgement when working.
- Considers challenges with responsibility.

18. Requirements, way to determine a grade (obtain a signature)

For midterm grade: 2 semestrial homeworks, 2 midterm tests with min. 50% result. Final mark is their average.

19. Retake and delayed completion

Second test possibility for those not present on the test, possibility of delayed deadline for homework.

20. Learning materials

Lecture notes

1. Subject name	Superstructure preliminary design						
2. Subject name in Hungarian	Felépítmény előtervezés			3. Role	sp		
4. Code	KOJSM664	5. Evaluation type	v	6. Credits	4		
7. Weekly contact hours	2(10) lecture	0(0) practice	2(11) lab	8. Curriculum	J		
9. Working hours for fulfill	ing the requireme	ents of the subject			120 hours		
Contact hours	56 hours	Preparation for seminars	18 hours	Homework	20 hours		
Reading written materials	12 hours	Midterm preparation	4 hours	Exam preparation	10 hours		
10. Department	Department of V	ehicle Elements and Ve	ehicle-Structure	Analysis			
11. Responsible lecturer	Dr. Lovas László)					
12. Lecturers	Dr. Galambosi F	rigyes, Dr. Susánszki Z	oltán				
12. Lecturers	Dr. Galambosi F	rigyes, Dr. Susánszki Z	oltán				
13. Prerequisites	Requirements for -(-),-; -(-)-,	r superstructure design	ers (KOJSM66	2), strong;			

14. Description of lectures

Construction layouts, special links. Connections among tubular profiles, metal sheets and elastic coverings. Cooperation between vehicle frame and rigid superstructure with special function.

15. Description of practices

16. Description of laboratory practices

Conception of the geometry and kinematics of a given superstructure. Preliminary stress computation with CAD tools.

17. Learning outcomes

a) Knowledge:

- The student knows the usual superstructure construction layouts.
- Knows about joining and linking tubes, sheet metals and elastic coverings.
- Knows about the application of thermally insulating composit structures for superstructures.
- Knows the description of the vehicle-superstructure cooperation even for a superstructure with individual function, either when working together or separately.

b) skills:

- The student is able to understand the working principle of a superstructure layout of given type.
- Can undestand and modelize the vehicle-superstructure connection.
- Is able to participate to the superstructure design process, to solve an individual subtask.
- Is able to build a model of a superstructure main unit with enough details.

c) Attitude:

- The student makes an effort to gather all the available informations in a given domain.
- Cooperates with his fellow students and the teacher.
- Is open minded towards new and innovative ideas and researches.
- Uses informatical and computational devices for his work.

d) Autonomy and responsibility:

- The student is conscient about his responsibility towards the society and his company.
- Asks for the colleagues' expertise and judgement when working.
- Considers challenges with responsibility.

18. Requirements, way to determine a grade (obtain a signature)

1 semestrial project work, 1 non-compulsory test, 1 exam. Details for computing the final mark can be find in the subject requirements.

19. Retake and delayed completion

Second test possibility for those not present on the test, possibility of delayed deadline for homework

20. Learning materials

Lecture notes

BUDAPEST UNIVERSITY OF TECHNOLOGY AND ECONOMICS Faculty of Transportation Engineering and Vehicle Engineering

Subject description

Version: 03. 12. 2019.

1. Subject name	Surface E	ingineering			
2. Subject name in Hungarian	Felületi technológ	giák		3. Role	sp
4. Code	KOGGM647	5. Evaluation type	v	6. Credits	4
7. Weekly contact hours	2(10) lecture	0(0) practice	2(11) lab	8. Curriculum	J
9. Working hours for fulfill	ing the requiremen	nts of the subject			120 hours
Contact hours	56 hours	Preparation for seminars	18 hours	Homework	12 hours
Reading written materials	20 hours	Midterm preparation	4 hours	Exam preparation	10 hours
10. Department	Department of A	utomotive Technologies	3		
11. Responsible lecturer	Dr. Markovits Tai	más			
12. Lecturers	Dr. Markovits Tai	más, dr. Takács János,	Hlinka József		
13. Prerequisites	-(-),-; -(-),-; -(-)-,				

14. Description of lectures

Interpretation of surface properties. Function and role in the vehicle constructions. Surface preparation and modification processes. Plasma processes and laser technologies (laser basics, beam sources, beam guiding, laser-material interaction, laser surface treatments). Advanced investigation techniques of layers and surfaces.

15. Description of practices

-

16. Description of laboratory practices

Investigation of laser technologies (preparation, interactions, quality, safety). Wetting tests. Surface examination methods.

17. Learning outcomes

- a) Knowledge:
 - Understanding the role of the presented surface properties and technologies.
- b) Skills:
 - Ability to develop the processes.
- c) Attitude:
 - Openness to the new possibilities of the field.
- d) Autonomy and responsibility:
 - Participate in individual problem solving.

18. Requirements, way to determine a grade (obtain a signature)

During the semester 1 midterm test has to be completed with more the 50 % of the maximal points. The requirements for obtaining the signature are the taking part on labs, submit the independent task in satisfactory level, completing the midterm test. The grade can be obtained from the written exam.

19. Retake and delayed completion

The midterm test and the submission of individual task can be retaken once.

20. Learning materials

Slides and presentation notes

BUDAPEST UNIVERSITY OF TECHNOLOGY AND ECONOMICS Faculty of Transportation Engineering and Vehicle Engineering

transportation.bme.hu

Subject description

Version: 03. 12. 2019.

1. Subject name	Suspensi	Suspension design						
2. Subject name in Hungarian	Futómű-tervezés	3		3. Role	sp			
4. Code	KOGJM613	5. Evaluation type	v	6. Credits	4			
7. Weekly contact hours	2(10) lecture	0(0) practice	2(11) lab	8. Curriculum	J			
9. Working hours for fulfill	ing the requireme	nts of the subject			120 hours			
Contact hours	56 hours	Preparation for seminars	18 hours	Homework	0 hours			
Reading written materials	26 hours	Midterm preparation	10 hours	Exam preparation	10 hours			
10. Department	Department of A	utomotive Technologies	S					
11. Responsible lecturer	Dr. Zöldy Máté							
12. Lecturers	Harth Péter, Sza	bó Bálint						
13. Prerequisites	-(-),-; -(-),-; -(-)-,							

14. Description of lectures

The analysis of the forces acting on the wheel of the vehicle is a function of modern wheel models, the static and dynamic geometric characteristics of the wheel for planning. Geometric design of wheel suspension, strength dimensioning of individual suspension elements (rods, arms, ball joints, rubber pads). Vibration analysis of the vehicle for the requirements of the design of the suspension, geometry and strength dimensioning of the elements of the springs (springs, shock absorbers, stabilizers, limiting elements). Dynamic testing of vehicle braking to determine design requirements, methods of dividing brake force per axle, designing the braking system in principle, geometry, strength, heat and flow geometry of each element. Based on dynamic analysis of steering, defining the starting data required for the design of the steering system, constructing the steering mechanism, geometric and strength dimensioning of each element (trapezoidal arm, track bar, steering wheel, steering wheel and shaft, ball joints).

15. Description of practices

16. Description of laboratory practices

Semester planning task desgin on computer, consultation.

17. Learning outcomes

- a) Knowledge:
 - Knowledge of vehicle dynamics.
- b) Skills:
 - Able to improve vehicle dynamics.
- c) Attitude:
 - Openness to new opportunities in the field.
- d) Autonomy and responsibility:
 - Participate in solving independent tasks.

18. Requirements, way to determine a grade (obtain a signature)

During the semester 1 midterm test has to be completed with more the 50 % of the maximal points. The conditions for obtaining the signature are the completing the midterm test. Final grade equals to the result of the written exam.

19. Retake and delayed completion

The midterm test can be retaken once.

20. Learning materials

Slides and presentation notes

1. Subject name	System technique and analysis							
2. Subject name in Hungarian	Rendszertechnika és rendszeranalízis 3. Role				k			
4. Code	KOVRM129	5. Evaluation type	f	6. Credits	4			
7. Weekly contact hours	2(9) lecture	1(5) practice	0(0) lab	8. Curriculum	J			
9. Working hours for fulfill	ing the requireme	nts of the subject			120 hours			
Contact hours	42 hours	Preparation for seminars	12 hours	Homework	0 hours			
Reading written materials	54 hours	Midterm preparation	12 hours	Exam preparation	0 hours			
10. Department	Department of A	eronautics, Naval Archi	tecture and Ra	ilway Vehicles				
11. Responsible lecturer	Dr. Zobory Istvár	1						
12. Lecturers	Dr. Zobory Istvár	ı						
	-(-),- ;							
13. Prerequisites	-(-),-; -(-)-,							

14. Description of lectures

Characterisation of engineering systems by block-diagrams, structure graps and siginal-flow graphs. Construction of the input-output system equations. Application of Lagrangean procedure. The theoryh of linear dynamic systems. Weighting function, transition function in the time domain. Convolution theorem. Complex frequency function in the frequency domain. Periodic, aperiodic and stationary stochastic excitations. Determination of the system response. Elements of the coherency analysis.

15. Description of practices

Exercising of the theoretical material by the solving of the numerical examples.

16. Description of laboratory practices

17. Learning outcomes

a) Knowledge:

- Understands and applies the mathematical and scientific principles and procedures of system technique and system analysis.
- Understands and can apply in a wide circle the theories and terminologies elaborated for professional area of system technique and system analysis.
- Knows and understands the basic facts, limits and development possibilities of system technique and system analysis.
- Knows and is capable to understand in details the methods of modelling in system technique and system analysis.

b) Skills:

- Able to apply in an innovative way the required mathematical and scientific principles as well as procedures for solving problems connected with system technique.
- Able to apply, analyze and evaluate the methods applied in the field of system analysis.
- Shows ability to apply integrated knowledges in the field of system analysis.

c) Attitude:

- Open and receptive to know and to pass on the developments and innovations which are taken place on the field of system technique. The sense of vocation is depth.
- Accepts the professional and ethical values-system connected with the professional area of vehicle engineering.
- Pursuing to use complex and on system-oriented mentality based approach to technical processes.

d) Autonomy and responsibility:

- Pro-activity in professional work, self-standing selection and application of solution methods.
- Making decision circumspectly and with responsibility.

18. Requirements, way to determine a grade (obtain a signature)

During the semester necessary the active participation at the class (attitude), and during the semester there is two midterm tests for evaluating the knowledge, the ability, the autonomy and the attitude. The attitude and the autonomy mean 15-15 % and the knowledge and the ability mean 35-35 % in the final classification.

19. Retake and delayed completion

Possibility to refit the midterm tests.

20. Learning materials

Zobory I.: Rendszertechnika és rendszeranalízis. Department's publication of BME VJT. Budapest, 20-

Zobory I.: Gépészeti rendszertechnika. Jegyzet.Department's publication of BME VJT, Bp. 199-

Szabó I. szerk.: Gépészeti rendszertechnika. Technical Publisher, Bp. 198-

Further publications od Department.

Version: 03. 12. 2019.

1. Subject name	Theory of Ships III.						
2. Subject name in Hungarian	Hajók elmélete I	III.		3. Role	sp		
4. Code	KOVRM616	5. Evaluation type	V	6. Credits	3		
7. Weekly contact hours	2(9) lecture	1(5) practice	0(0) lab	8. Curriculum	J		
9. Working hours for fulfill	ing the requireme	ents of the subject			90 hours		
Contact hours	42 hours	Preparation for seminars	8 hours	Homework	15 hours		
Reading written materials	10 hours	Midterm preparation	0 hours	Exam preparation	15 hours		
0. Department	Department of A	veronautics, Naval Archi	tecture and Ra	ailway Vehicles			
11. Responsible lecturer	Dr. Simongáti G	yőző					
12. Lecturers	Dr. Simongáti G	yőző					
	()						
13. Prerequisites	-(-),-; -(-),-; -(-)-,						

14. Description of lectures

Floatation and stability of damaged and grounded ships. Floodable length calculation. Deterministic and probabilistic methods for calculation of damaged stability. Stability of unconventional ships (such as split barges, floating cranes, etc.).

15. Description of practices

Stability calculations of different vessel types.

16. Description of laboratory practices

17. Learning outcomes

a) Knowledge:

Know and understand the methods for damaged stability calculations, know and understand the methods for grounded ship flotation and stability calculations, know and understand the methods for calculation of floodable length, know and understand the methods for deterministic and probabilistic damaged stability calculations, know and understand the calculation methods for floating cranes, split barges, know the softwares supporting the above calculations, know and understand the rules and regulations for damaged stability calculations, know the methods for preparing damaged stability documentation.

b) Skills:

Able to find and interpret relevant rules, able to perform damaged stability calculations and prapare documentation, and able to interpret the results of calculations from the designers point of view.

c) Attitude:

Interested, responsive, take care for the deadlines.

d) Autonomy and responsibility:

The student makes responsible decisions, asks for the professional opinions of others, and takes care of the challenges responsibly.

18. Requirements, way to determine a grade (obtain a signature)

Requirements for signature: 1 report and submission of the seminar report. 1 exam measuring the theoretical knowledge. The final result is the average of the parts.

19. Retake and delayed completion

Second exam and delayed submission of the homework.

20. Learning materials

Related national and international scientific literature.

Subject name in Hungarian Code	Vonattovábbítás	mechanikája		3. Role	
4. Code		*	J. Noie	sp	
	KOVRM619	5. Evaluation type	V	6. Credits	3
7. Weekly contact hours	2(9) lecture	1(5) practice	0(0) lab	8. Curriculum	J
9. Working hours for fulfillin	g the requiremer	nts of the subject			90 hours
Contact hours	42 hours	Preparation for seminars	8 hours	Homework	0 hours
Reading written materials	13 hours	Midterm preparation	12 hours	Exam preparation	15 hours
10. Department	Department of A	eronautics, Naval Archi	tecture and Ra	ilway Vehicles	
11. Responsible lecturer	Dr. Zobory István				
12. Lecturers	Dr. Zobory István				

14. Description of lectures

Movement factors of the train: the traction force, the brake force, the track-force. The control of the traction and brake effort by the control of the torsion affairs of the rotational system. Determination of the train mass which can be start-moved by traction unit; the construction of the Koreff-diagram. Determination of the velocity-time diagram by dynamical model based simulation. Consideration of the limit-force which can be transferred in the rolling contact. The train as a longitudinal swingsystem. The dynamic of the train-tear. The dynamic of the special train movements: the shunting, the sorting, the sorting hump. Energy requirement to move the train, the simulation of the energy consumption in cases of the diesel and electric traction. Outlook on the question of the energy-optimal train-control, the principle of the determination of the optimal tractive and brake effort, the numerical implementation of the latter.

15. Description of practices

Processing of the numerical data and characteristic curves of the vehicles and tracks. Integration methods of the train motion equation in MATLAB environment. Computation of the energy consumption of the train motion realized by the diesel and electric vehicles. Numerical processing and graphical representation of the characteristic surfaces of the longitudinal structure connections. Numerical realization of the optimal train movement in MATLAB environment. Determination and analyzation of the movement diagrams of the special train movements. Determining data for construction of the schedule.

16. Description of laboratory practices

17. Learning outcomes

a) Knowledge:

- Understands and applies the mathematical and scientific principles and procedures of the train traction mechanics.
- Understands and can apply in a wide circle the theories and terminologies elaborated for professional area of train forwarding.
- Knows and understands the basic facts, limits and development possibilities of the train forwarding.
- Knows and understands the traffic, logistic, environment-, work- and fire protection viewpoints of the train forwarding.
- Knows and understands the information and communication technology which are connected with the train forwarding.
- Knows and understands the methods of the computer modelling and simulation which are connected with the train forwarding.

b) Skills:

- Able to apply in innovative way the required mathematical and scientific principles and procedures for solving the problems connected with the train forwarding.
- Able to apply, to analyze and to evaluate the methods applied in the field of the train forwarding.
- Shows ability to apply integrated knowledges in the field of the train forwarding.

c) Attitude:

- Open and receptive to know and to pass on the developments and innovations which are taken place on the field of the train forwarding. The sense of vocation is depth.
- Accepts the professional and ethical values-system connected with the professional area of the railway.
- Pursuing to use complex and on system-oriented mentality based approach to the processes.
- Pro-activity in professional work, the self-standing selection and application of the solution methods.
- Making decision circumspectly and responsibility.

d) Autonomy and responsibility:

Takes into account in the decisions the regulations of the environment, the law and the engineering ethics.

18. Requirements, way to determine a grade (obtain a signature)

During the semester there is necessary the individual solving of some tasks (ability, attitude, responsibility). The criterion of signature is both the active participation at the class (attitude), and the complete solving of the semester's tasks (knowledge, ability, autonomy). During the semester there is necessary to successfully write two midterm tests (knowledge, ability, autonomy). In the fields of attitudes and

Master Programme (MSc) transportation.bme.hu Page 88/110 Version: 03. 12. 2019.

autonomy the results achieved in the semesters are included in the final classification by weight 50%. At the end of semester there is an examination (knowledge, ability, attitude).

19. Retake and delayed completion

Possibility to refit the control works and the homeworks, to repeat the examination, properly to the Study and Exam Regulations.

20. Learning materials

Kopasz Károly: A vonattovábbítás mechanikája.

Wende, D.: Fahrdynamik. Verlag für Verkehrswesen. Berlin, 200-

Version: 03. 12. 2019.

1. Subject name	Transmis				
2. Subject name in Hungarian	Erőátvitel tervez	ése		3. Role	sp
4. Code	KOGJM612	5. Evaluation type	v	6. Credits	4
7. Weekly contact hours	2(10) lecture	0(0) practice	2(11) lab	8. Curriculum	J
9. Working hours for fulfill	ing the requireme	ents of the subject			120 hours
Contact hours	56 hours	Preparation for seminars	18 hours	Homework	0 hours
Reading written materials	26 hours	Midterm preparation	10 hours	Exam preparation	10 hours
10. Department	Department of A	automotive Technologies	3		
11. Responsible lecturer	Dr. Zöldy Máté				
12. Lecturers	Vass Sándor				

14. Description of lectures

13. Prerequisites

Design of a selected power transmission unit (camshaft, gearbox or driven bridge) for an internal combustion engine, hybrid drive chain, or electric vehicle. Determination of main dimensions based on vehicle dynamics calculations, geometric dimensioning of individual components, gears, shafts, bearing strength and lifetime of bearings, design and dimensioning of actuating mechanisms, design of enclosure housings, mounting elements.

15. Description of practices

16. Description of laboratory practices

Semester planning task desgin on computer, consultation.

-(-),-;

17. Learning outcomes

- a) Knowledge:
 - Knowledge of power units.
- b) Skills:
 - Ability to develop power units.
- c) Attitude:
 - Openness to new opportunities in the field.
- d) Autonomy and responsibility:
 - Participate in solving independent tasks.

18. Requirements, way to determine a grade (obtain a signature)

During the semester 1 midterm test has to be completed with more the 50 % of the maximal points. The conditions for obtaining the signature are the completing the midterm test. Final grade equals to the result of the written exam.

19. Retake and delayed completion

The midterm test can be retaken once.

20. Learning materials

Slides and presentation notes

BUDAPEST UNIVERSITY OF TECHNOLOGY AND ECONOMICS Faculty of Transportation Engineering and Vehicle Engineering

transportation.bme.hu

Subject description

Version: 03. 12. 2019.

1. Subject name	Vehicle automation systems						
2. Subject name in Hungarian	Járművek autom	atizálási rendszerei	3. Role	sp			
4. Code	KOGGM659	5. Evaluation type	v	6. Credits	4		
7. Weekly contact hours	2(10) lecture	0(0) practice	2(11) lab	8. Curriculum	J		
9. Working hours for fulfill	ing the requireme	nts of the subject			120 hours		
Contact hours	56 hours	Preparation for seminars	18 hours	Homework	16 hours		
Reading written materials	20 hours	Midterm preparation	0 hours	Exam preparation	10 hours		
10. Department	Department of A	utomotive Technologies	3				
11. Responsible lecturer	Dr. Szalay Zsolt						
12. Lecturers	Dr. Szalay Zsolt,	Dr. Török Árpád, Dr. T	ihanyi Viktor				
13. Prerequisites	-(-),-; -(-),-; -(-)-,						

14. Description of lectures

Presentation of the framework for vehicle automation, architectures built into electronic control units, sensors, actuators and communication systems, and their classification. Description of vehicle control systems. Functions and tasks of the different control layers, elements of the sensor layer, driver interface, trajectory planning, decision making, command line design, and intelligent actuators for executive systems. The need for redundancy based on functional and safety requirements.

Introducing and classifying in-vehicle communications technology used in the automotive industry. Control unit communication (serial, I2C, SPI), communication between control units (CAN, LIN, MOST, FlexRay, OPEN), vehicle-vehicle connection (V2V) and vehicleinfrastructure communication (V2I), telemetry systems. Structure and operation of vehicle diagnostics protocols (K-Line, KWP, UDS).

15. Description of practices

16. Description of laboratory practices

The task is to work out an network and communication related topic including realization, testing and documentation

17. Learning outcomes

- a) Knowledge:
 - Knowledge of network and communication systems.
- b) Skills:
 - Ability to develop network and communication systems.
- c) Attitude:
 - Openness to new opportunities in the field.
- d) Autonomy and responsibility:
 - Participate in solving independent tasks.

18. Requirements, way to determine a grade (obtain a signature)

Signature: Individual task fullfilment. Final grade equals to the result of exam.

19. Retake and delayed completion

Individual taks replacement one.

20. Learning materials

Slides

Contact hours 56 hours Preparation for seminars 18 hours Homework 10 hours Reading written	1. Subject name	Vehicle evaluation, traffic environment						
7. Weekly contact hours 2(10) lecture 0(0) practice 2(11) lab 8. Curriculum J 9. Working hours for fulfilling the requirements of the subject 150 h Contact hours 56 hours Preparation for seminars 18 hours Homework 10 hours Reading written materials 58 hours Midterm preparation 8 hours Exam preparation 0 hours		Járműértékelés, l	3. Role	sp				
9. Working hours for fulfilling the requirements of the subject Contact hours 56 hours Preparation for seminars Reading written materials 58 hours Midterm preparation 8 hours Exam preparation 0 hours	4. Code	KOGJM640	5. Evaluation type	f	6. Credits	5		
Contact hours 56 hours Preparation for seminars 18 hours Homework 10 hours Reading written materials 58 hours Midterm preparation 8 hours Exam preparation 0 hours	7. Weekly contact hours	2(10) lecture	0(0) practice	2(11) lab	8. Curriculum	J		
Reading written materials 58 hours Seminars Midterm preparation 8 hours Exam preparation 0 hours	9. Working hours for fulfill	ing the requiremen	nts of the subject			150 hours		
materials 58 nours preparation 8 nours Exam preparation 0 nour	Contact hours	56 hours	_	18 hours	Homework	10 hours		
10. Department Department of Automotive Technologies	_	58 hours		8 hours	Exam preparation	0 hours		
	10. Department	Department of Au	Itomotive Technologies	3				
11. Responsible lecturer Dr. Török Árpád	11. Responsible lecturer	Dr. Török Árpád						
12. Lecturers Dr. Melegh Gábor, Dr. Török Árpád, Vida Gábor	12. Lecturers	Dr. Melegh Gábo	r, Dr. Török Árpád, Vid	a Gábor				
	13. Prerequisites	-(-),-; -(-),-; -(-)-,						

14. Description of lectures

The students listen to the auditions, the calculation of the damage, the limitation of the damage, the technical tasks and expectations concerning the change of value. Information is provided on the key areas of expertise, issues and mediation. Insurance Knowledge (GFB, Casco). Getting to know the catalog system commonly used for vehicle evaluation and repair calculations. Special repairability, depreciation issues, individual assessment methodology. Demonstration and analysis of human factors, reaction, perception of the vehicle.

15. Description of practices

16. Description of laboratory practices

To deepen the knowledge of the methods and procedures of the presentations by solving practical examples.

17. Learning outcomes

a) Knowledge:

- The student has to know the main cornerstones of the legislative environment that determines the process of vehicle evaluation.
- The student has to know the steps of the vehicle evaluation process. The student has to know the purpose and means of vehicle evaluation. The student has to know the online and printed guidlines and applications supporting vehicle evaluation. The student has to know the related technical/instrumental analysis. The student has to know the methods of vehicle evaluation analysis.

b) Skills:

The student is able to evaluate the documentation related to the vehicle evaluation. The student is able to describe and calculate vehicle value indicators. The student is able to apply the necessary tools to determine vehicle evaluation.

c) Attitude:

- The student aims to maximize their abilities by making their studies at the highest possible level, proficient and independent.
- The student aims to cooperate with the instructor and the other students to improve knowledge. The student aims to continue to
 improve the knowledge of the material parts of the lessons through continuous independent learning.
- The student aims to use the information technology and computing tools (word processing computer software, mathematical software, image editing software, etc.), but also seeks to use classical devices (paper, ruler, pencil, hand-held calculator, editing, etc.). The student aims to get to know and routinely use the tools needed to solve the tasks.
- The student aims to provide accurate, error-free and precise work.

d) Autonomy and responsibility:

- The student is responsible for setting an example forthe other students rgarding the quality of its work and ethical standards.
- The student applies the knowledge acquired during the course in a responsible manner with regard to their validity limits.
- The student accepts openly the grounded critical remarks.
- The student accepts the framework for cooperation, can do its job independently or as part of a team, depending on the situation.

18. Requirements, way to determine a grade (obtain a signature)

During the semester 1 midterm test has to be completed with more the 50 % of the maximal points. The conditions for obtaining the signature are the completing the midterm test, attending all labs and submitting the homework on accepted level. Final outcome of the subject is defined by the result of the mid-term exam in 30% proportion, the homework in 20% proportion, and the final exam in 50% proportion. All requirements have to be fulfilled to successfully finish the subject.

19. Retake and delayed completion

The midterm test can be retaken once. The homework can be delivered once additionally. One lab can be done once additionally.

20. Learning materials

Slides and presentation notes

	Vehicle operation, reliability and diagnostics							
2. Subject name in Hungarian	Járműüzem, megbízhatóság és diagnosztika			3. Role	k			
4. Code	KOVRM602	5. Evaluation type	f	6. Credits	2			
7. Weekly contact hours	2(7) lecture	0(0) practice	0(0) lab	8. Curriculum	J			
9. Working hours for fulfilli	ing the requireme	ents of the subject			60 hours			
Contact hours	28 hours	Preparation for seminars	4 hours	Homework	0 hours			
Reading written materials	16 hours	Midterm preparation	12 hours	Exam preparation	0 hours			
10. Department	Department of A	veronautics, Naval Archi	tecture and Ra	ilway Vehicles				
11. Responsible lecturer	Dr. Csiba Józse	f						
12. Lecturers	Németh István							

14. Description of lectures

Chronology, maintenance-, energetic-, mass- and info technical environment of the vehicle operation. Basics of probability analysis of vehicle reliability. Practical methods to analysing the vehicle reliability: block-diagram and fault-tree analysis. Solving of the design and operation problems using the methods of the reliability-theory. Data collection and information systems which are the basis of the vehicle reliability analysis. Specialities of the up-to-date RCM systems. Analysis of the vehicle servicing systems by semi-Markovian approach, negotiation of the questions of the mass service and storage sytems. Basis of the vehicle system diagnostic: the observation, the measurement, the automatic diagnostic evaluation, the statement of the operability. Using the databases based on system technical simulation to authorise the operation of the vehicles which are have suitable for transportation-safety criterions technical conditions. Exploring of the weaknesses by using diagnostic test.

15. Description of practices

16. Description of laboratory practices

17. Learning outcomes

a) Knowledge:

- Understands and applies the mathematical and scientific principles and procedures of the operation and reliability of the vehicle.
- Understands and can apply in a wide circle the theories and terminologies elaborated for professional area of vehicle operation, reliability and diagnostic.
- Knows and understands the basic facts, limits and development possibilities of the vehicle operation, reliability and diagnostic.
- Knows and understands the traffic, logistic, environment-, work- and fire protection viewpoints which are connected with the vehicles operation.
- Knows and understands the information and communication techniques which are connected with the vehicle operation, reliability and diagnostic.
- Knows and understands the methods of the computer modelling and simulation which are connected with the vehicle operation, reliability and diagnostic.

b) Skills:

- Able to apply in innovative way the required mathematical and scientific principles and procedures for solving the problems connected with the vehicle operation, reliability and diagnostic.
- Able to apply, to analyze and to evaluate the methods applied in the field of the vehicle operation, reliability and diagnostic.
- Shows ability to apply integrated knowledges in the field of the vehicle operation, reliability and diagnostic.

c) Attitude:

- Open and receptive to know and to pass on the developments and innovations which are taken place on the field of the speciality.
 The sense of vocation is depth.
- Accepts the professional and ethical values-system connected with the technical professional area.
- Pursuing to use complex and on system-oriented mentality based approach to the processes.

d) Autonomy and responsibility:

- Pro-activity in professional work, the self-standing selection and application of the solution methods.
- Making decision circumspectly and responsibility.
- Takes into account in the decisions the regulations of the environment, the safety, the economy and the engineering ethics.

18. Requirements, way to determine a grade (obtain a signature)

During the semester necessary the active participation at the class (attitude), and during the semester there is two midterm tests for evaluating the knowledge, the ability, the autonomy and the attitude. The attitude and the autonomy mean 15-15 % and the knowledge and the ability mean 35-35 % in the final classification.

Master Programme (MSc) transportation.bme.hu Page 93/110 Version: 03. 12. 2019.

19. Retake and delayed completion

Possibility to refit the midterm tests.

20. Learning materials

Benedek T.- Győri J.- Zobory I.: Járműrendszer diagnosztika. Publication of the BME VRHT., Budapest 200-

Gál Z.- Kovács Z.: Megbízhatóság, karbantartás. Publisher of University of Veszprém. Veszprém 2000.

Zobory I.: Járműüzem, megbizhatóság és diagnosztika . Department's publication., 20-

1. Subject name	Vehicle simulation and optimisation						
2. Subject name in Hungarian	Járműszimuláció	3. Role	sp				
4. Code	KOVRM638	5. Evaluation type	f	6. Credits	5		
7. Weekly contact hours	2(10) lecture	2(11) practice	0(0) lab	8. Curriculum	J		
9. Working hours for fulfill	ing the requireme	nts of the subject			150 hours		
Contact hours	56 hours	Preparation for seminars	12 hours	Homework	0 hours		
Reading written materials	60 hours	Midterm preparation	22 hours	Exam preparation	0 hours		
10. Department	Department of A	eronautics, Naval Archi	tecture and Ra	ilway Vehicles			
11. Responsible lecturer	Dr. Zobory Istvár	1					
12. Lecturers	Dr. Zobory Istvár	1					

14. Description of lectures

The real vehicle system and its investigation model. The discrete and distributed parameter models, hybrids. Formulation of the system model giving the basis of the simulation procedura. Typical techniques: linearization, considering the non-linearities. Parameter space, state space, and excitation space. The stair-like simulation technology. Possibilities for the solution of the system equations: time-domain and frequency-domain analyses. Numerical solutions by using digital simulation. Special solvers for differential equations. Real-time simulations. Prediction of the motion and loading conditions of vehicles. Statistical analysis of the simulation results. Stochastic simulation. The problem of system optimization. Selection of the optimization objective function, action-parameters and constraint conditions. Analytical and numerical optimization techniques. Problems leading linear programming (LP). Algorithm of the generalized gradient method. Procedure in case of a random variable valued objective function (stochastic field).

15. Description of practices

Solving tasks connected with the theoretical material. Application and comparison of the linearization methods. Model construction. Comparison and evaluation of the solutions given by the different system prameters.

16. Description of laboratory practices

17. Learning outcomes

a) Knowledge:

- Understands and applies the mathematical and scientific principles and procedures of vehicle simulation and optimization.
- Understands and can apply in a wide circle the theories and terminologies elaborated for professional area of vehicle simulation and optimization. In details knows and understands the modeling methods of the vehicle simulation and optimization.
- Knows and understands the basic facts, limits and development possibilities of the vehicle simulation and optimization.

b) Skills:

- Able to apply in innovative way the required mathematical and scientific principles and procedures for solving the problems connected with the vehicle simulation and optimization.
- Able to apply, to analyze and to evaluate the methods applied in the field of the vehicle simulation and optimization.
- Shows ability to apply integrated knowledges in the field of the vehicle simulation and optimization.

c) Attitude:

- Open and receptive to know and to accept the developments and innovations which are taken place on the field of the vehicle simulation and optimization. The sense of vocation is depth.
- Accepts the professional and ethical values-system connected with the professional area of the vehicle engineering.
- Pursuing to use complex and on system-oriented mentality based approach to the processes.

d) Autonomy and responsibility:

- Pro-activity in professional work, the self-standing selection and application of the solution methods.
- Making decision circumspectly and responsibility.

18. Requirements, way to determine a grade (obtain a signature)

The criterion of signature is both the active participation at the class (attitude), and during the semester successfully written two midterm tests (knowledge, ability, autonomy). In the fields of attitudes and autonomy the results achieved in the semesters are included in the final classification by weight 50%. At the end of semester there is an examination (knowledge, ability, attitude).

19. Retake and delayed completion

Possibility to refit the midterm exams, to repeat the examination, properly to the Study and Exam Regulations.

20. Learning materials

Zobory i.: Járműszimuláció és optimálás. Deparment's publication.. Bp. 2000.

Department's publication about of special simulation problems of the vehicle systems.

B E

BUDAPEST UNIVERSITY OF TECHNOLOGY AND ECONOMICS Faculty of Transportation Engineering and Vehicle Engineering

transportation.bme.hu

Subject description

Version: 03. 12. 2019.

1. Subject name	Vehicle superstructure design						
2. Subject name in Hungarian	Járműfelépítmén	y tervezés	3. Role	sp			
4. Code	KOJSM667	5. Evaluation type	f	6. Credits	5		
7. Weekly contact hours	2(10) lecture	0(0) practice	2(11) lab	8. Curriculum	J		
9. Working hours for fulfill	ing the requiremen	nts of the subject			150 hours		
Contact hours	56 hours	Preparation for seminars	18 hours	Homework	50 hours		
Reading written materials	22 hours	Midterm preparation	4 hours	Exam preparation	0 hours		
10. Department	Department of Ve	ehicle Elements and Ve	ehicle-Structure	Analysis			
11. Responsible lecturer	Dr. Lovas László						
12. Lecturers	Dr. Galambosi Fr	igyes, Dr. Susánszki Z	oltán				
12. Lecturers							
13. Prerequisites	Superstructure pi -(-),-; -(-)-,	reliminary design (KOJ	SM664),strong	;			

14. Description of lectures

Construction layouts, regarding manufacturing and tooling. Optimisation of superstructures (manufacturing, weight, stiffness).

15. Description of practices

· ·

16. Description of laboratory practices

Complete superstructure design using CAD tools.

17. Learning outcomes

a) Knowledge:

- The student knows the usual processes in superstructure manufacturing.
- Knows the special requirements for manufacturing tubes, sheet metals, elastic covers.
- Knows the superstructure optimisation possibilities concerning shape, size and weight.
- Knows the principles fo the continous improvement in vehicle industry.

b) Skills:

- The student is able to prepare the core of a superstructure design of a given type.
- Is able to prepare a design for easy manufacturing.
- Is able to optimize the superstructure layout upon given requirements.
- Is able to perform a superstructure design task alone.
- Is able to realize the sufficiently detailed numerical model of a superstructure.

c) Attitude:

- The student makes an effort to gather all the available informations in a given domain.
- Cooperates with his fellow students and the teacher.
- Is open minded towards new and innovative ideas and researches.
- Uses informatical and computational devices for his work.

d) Autonomy and responsibility:

- The student is conscient about his responsibility towards the society and his company.
- Asks for the colleagues' expertise and judgement when working.
- Considers challenges with responsibility.

18. Requirements, way to determine a grade (obtain a signature)

1 semestrial project work, 1 non-compulsory test, 1 exam. Details for computing the final mark can be find in the subject requirements.

19. Retake and delayed completion

Second test possibility for those not present on the test, possibility of delayed deadline for homework

20. Learning materials

Lecture notes

1. Subject name	Vehicle system dynamics and control						
2. Subject name in Hungarian	Járműrendszerdi	3. Role	sp				
4. Code	KOVRM636	5. Evaluation type	V	6. Credits	8		
7. Weekly contact hours	3(14) lecture	2(9) practice	1(5) lab	8. Curriculum	J		
9. Working hours for fulfill	ing the requireme	nts of the subject			240 hours		
Contact hours	84 hours	Preparation for seminars	21 hours	Homework	60 hours		
Reading written materials	50 hours	Midterm preparation	0 hours	Exam preparation	25 hours		
10. Department	Department of A	eronautics, Naval Archi	tecture and Ra	ilway Vehicles			
11. Responsible lecturer	Dr. Zobory Istvár	1					
12. Lecturers	Dr. Zobory Istvár	ı, Dr. Gáspár Péter					
	()						
13. Prerequisites	-(-),-; -(-),-; -(-)-,						

14. Description of lectures

Analysis of dynamical models apt for examining the main motion of vehicles and vehicle-strings, as well as traffic flows. The non-linear dynamic model of the force transfer in rolling contact with regard to stochasticity coming from tribological properties. Motion equations of lumped parameter models capable for vibrations describing vehicle system. The forces and motion excitation, as well as parametric excitations. The stochastic ordinary differential equation system of the discrete dynamical system. Construction of motion equation systems of distributed parameter vehicle systems. The stochastic partial differential equation system of the distributed parameter dynamical system. The vehicle dynamical systems as a controlled or regulated section. Formulation of some typical vehicle dynamical task for control, with operation-technical explanation of the control signals. The vehicle control problem formulated by model based methods. Methods apt for designing vehicle control. Failure detecting in the vehicle control system. Design of vehicle control of reconfigurating and fault-toleranting character. Design of integrated control and inspection control. Case studies concerning controlled vehicle dynamical systems.

15. Description of practices

Exercising of the theoretical material by the solving of the numerical examples in MATLAB computation environment.

16. Description of laboratory practices

Analysis, comparison and evaluation of the simulation procedures in MATLAB environment.

17. Learning outcomes

a) Knowledge:

- Understands and applies the mathematical and scientific principles, relations and procedures necessary to cultivate professional area of the vehicle system dynamic and the vehicle control.
- Understands and can apply in a wide circle the theories and terminologies elaborated for professional area of vehicle system dynamics and vehicle control.
- In details knows and understands the methods and problem solving techniques of the vehicle system dynamics and vehicle control.
- Knows and understands the tools and methods of the computer modelling and simulation which are usable in the vehicle system
 dynamics and vehicle control.
- Knows the problem solving techniques which are applicable in the research or scientific work.

b) Skills:

- Able to apply the required mathematical and scientific principles and procedures for solving the problems connected with the vehicle system dynamics and vehicle control.
- Able to apply in innovative way the principles and terminologies of the vehicle system dynamics and vehicle control.
- Able to identify, to evaluate and manage by system-approach the effect mechanism of the vehicle system dynamics and vehicle control processes.

c) Attitude:

- Open and receptive to know and to accept the technology developments and innovations which are taken place on the field of the speciality of vehicle system dynamics and vehicle control.
- Accepts the professional and ethical values-system connected with the technical professional area.
- Pursuing to use complex and on system-oriented mentality based approach to the processes.
- Pursuing to use complex and on system-oriented mentality based approach to the processes.

d) Autonomy and responsibility:

Pro-activity in the solution of professional tasks, the self-standing selection of the solution methods.

18. Requirements, way to determine a grade (obtain a signature)

During the semester there is necessary to solve some simulational subtasks (for the evaluation of the knowledge, ability, attitude and autonomy)(2 pieces). The final evaluation of the knowledge and ability will be at in the framework of an examiantion, at the end of the semester. The criterion of signature is the complete solving of all tasks of the semester.

Master Programme (MSc) transportation.bme.hu Page 97/110 Version: 03. 12. 2019.

19. Retake and delayed completion

Possibility to refit the homeworks, to repeat the examination, properly to the Study and Exam Regulations.

20. Learning materials

Zobory I.: Járműrendszerdinamika. (Lineáris időinvariáns rendszerek)

Bokor J., Gáspár P., Kohut M., Kurutz K.: Szabályozástechnika I.

Gillespie, T.D.: Fundamentals of vehicle dynamics Kiencke U., Nielsen L.: Automotive control systems

1. Subject name	Vehicle system informatics						
2. Subject name in Hungarian	Járműinformatika	Járműinformatika			sp		
4. Code	KOVJM437	5. Evaluation type	f	6. Credits	5		
7. Weekly contact hours	2(10) lecture	0(0) practice	2(11) lab	8. Curriculum	J		
9. Working hours for fulfill	ing the requiremer	nts of the subject			150 hours		
Contact hours	56 hours	Preparation for seminars	18 hours	Homework	30 hours		
Reading written materials	46 hours	Midterm preparation	0 hours	Exam preparation	0 hours		
10. Department	Department of Ae	eronautics, Naval Archi	tecture and Ra	ilway Vehicles			
11. Responsible lecturer	Dr. Kolonits Fere	nc					
12. Lecturers	Dr. Kolonits Fere	nc					
	()						
13. Prerequisites	-(-),-; -(-),-; -(-)-,						

14. Description of lectures

Vehicle Computing System as info. storage, transmission, grouping, sorting, processing: data representation, data input, storage, retrieval, transmission, distribution. Determining document structure. Document description of the main tools: SGML, HTML, XML and DTD. XSL. DTD: name structure, syntax, terminal descriptors. Standard and generic items. Attribute syntax. Namespace applications. Application type descriptor (entity). Vehicle-document hierarchical structure and structural levels battery unit, structure, group, division, sub vehicle. Enlargement of the structure. The event codes ordering parts. XML editors: XML mind morph, Xerlin, Web download software use. Clarity. Document Processing: XSL various tools: Finding the XML document elements, navigating structural axes. Implementation mechanism of the template. Targeted info. Extraction. Processing Software: COOKTOP (free downloadable software) review of the principal lines. Using XSL-generator program. The Xtract software. Vehicle Document Management: performing elementary operations XSLT routines scenarios and bills of withdrawal of the document specified. Description of vehicle structural links: contact and containment relations. The functional areas and roads setting - the possibilities and the processing pathes. Graph theoretical analysis of the failure groups. Production data structures for vehicle system reliability analysis. The statistical processing programs to connect preparation.

15. Description of practices

16. Description of laboratory practices

In the framework of the computer laboratory practice solution of the concrete vehicle-informatic tasks of the data-sorting, the vehicle-reliability and the maintenance.

17. Learning outcomes

a) Knowledge:

- Understands and applies the mathematical and scientific principles and procedures of the vehicle informatics.
- Understands and can apply in a wide circle the theories and terminologies elaborated for professional area of informatics.
- Knows and understands the basic facts, limits and development possibilities of the vehicles informatics.
- Knows and understands the information and communication technology which are connected with the vehicles informatics.

b) Skills:

Able to apply in innovative way the required mathematical and informatics principles and procedures for solving the problems connected with the vehicle informatics. Able to apply, to analyze and to evaluate the methods applied in the field of the vehicle informatics. Shows ability to apply integrated knowledges in the field of the vehicle informatics.

c) Attitude:

 Open and receptive to know and to pass on the developments and innovations which are taken place on the field of the vehicle informatics. The sense of vocation is depth. Accepts the professional and ethical values-system connected with the professional area of the vehicle informatics. Pursuing to use complex and on system-oriented mentality based approach to the processes.

d) Autonomy and responsibility:

 Pro-activity in professional work, the self-standing selection and application of the solution methods. Making decision circumspectly and responsibility. Takes into account in the decisions the regulations of the law and the engineering ethics.

18. Requirements, way to determine a grade (obtain a signature)

The criterion of signature is both the active participation at the class (attitude), and the complet solving of the semester's tasks (knowledge, ability, autonomy). In the fields of attitudes and autonomy the results achieved in the semesters are included in the final classification by weight 50%. At the end of semester there is an examination (knowledge, ability, attitude).

19. Retake and delayed completion

Possibility to refit the homeworks, to repeat the examination, properly to the Study and Exam Regulations.

20. Learning materials

Department's publications.

List of offered elective economics courses

Master Programme (MSc) transportation.bme.hu Page 100/110 Version: 03. 12. 2019.

Subject description

1. Subject name	Argumentation, Negotiation and Persuasion							
2. Subject name in Hungarian	Érvelés, tárgyalás, meggyőzés			3. Role	ес			
4. Code	GT41MS01	5. Evaluation type	m	6. Credits	2			
7. Weekly contact hours	2 lecture	0 practice	0 lab	8. Curriculum	JKL			
9. Working hours for fulfill	ing the requireme	ents of the subject			60 hours			
Contact hours	28 hours	Preparation for seminars	8 hours	Homework	0 hours			
Reading written materials	0 hours	Midterm preparation	24 hours	Exam preparation	0 hours			
10. Department	Department of F	Philosophy and History o	f Science					
11. Responsible lecturer	Dr. Láng Bened	ek István						
12. Lecturers	Szabó Krisztina							
13. Prerequisites	-(-)-; -(-)-; -(-)-							

14. Description of lectures

During the course of Argumentation, Negotiation, Persusion, students can acquire the basic theoretical and practical knowledge of all three subjects. In the persuasion-technical block we examine the techniques, psychological assumptions and social significance of manipulation, influence and persuasion. The lessons will be about rational decision-making processes, inter-group conflicts, norm-tracking and group thinking from the point of view of social psychology. Students will become familiar with the concepts of dissonance theories, perception, remembrance, framing, social categorization and attitude change through everyday examples and case studies, so they will be able to recognize and correctly interpret the relevant processes of the media and advertising industry. During the argumentation technique we discuss the peculiarities of the various types of disputes, especially the rational discussion. Students can develop their reasoning, discussion, and lecture skills by analyzing real-world dialogues, video details and personal examples, using the toolbox of logic to be able to stand their place in both the argument and rhetoric of work and private life. In negotiation techniques, we discuss the basic types and strategies of negotiation, the pitfalls of negotiating situations, and the proposed ways of avoiding them. During the lessons, the theory is put into practice through case studies and small group exercises, simulating real negotiating situations, where students can sharply "test, improve their negotiating skills, and thus prepare for the challenges of the labor market."

15. Description of practices

16. Description of laboratory practices

17. Learning outcomes

a) Knowledge:

- Knows the widely used problem-solving techniques for research or scientific work.
- Knows the management tools and methods related to management, and the legislation needed to practice the profession.

b) Skills:

Being able to design and manage the use of technical, economic, environmental, and human resources.

c) Attitude

- Being open and responsive to the knowledge and acceptance of professional, technological development and innovation in the field, and to the provision of authentic mediation.
- Seeks to adhere to and adhere to the ethical principles of work and organizational culture, and to compliance with quality requirements.

d) Autonomy and responsibility:

- Takes decisions carefully, in consultation with representatives of other fields of expertise (primarily legal, economic, energy and environmental), with full responsibility.
- Being responsible for sustainability, health and environmental awareness.
- Decisions take into account the principles and principles of environmental protection, quality, consumer protection, product liability, equal access, health and safety at work, technical, economic and legal regulations, and engineering.

18. Requirements, way to determine a grade (obtain a signature)

To complete the course, 2 midterm tests must be written during the semester. Type of midterms: multiple choice test and essay. 1st midterm: max. 40 points available. 2nd midterm: max. 60 points available. So a total of 100 points can be collected from the two midterms. Student can earn extra points for midterm scores as follows: Visiting lectures is not a must, there is no catalog, but anyone who enters and enriches the lesson with the sessions of the curriculum has an extra point, which is recorded at the end of each hour. It is important that students have to come and write down their points after every hour. You cannot enter a point backwards. If students send links, advertisements, a few paragraph analyzes, etc. to the curriculum, we can also reward them with extra points. Plus points can be earned no later than the last hour, then no longer.

Master Programme (MSc) transportation.bme.hu Page 101/110 Version: 03. 12. 2019.

19. Retake and delayed completion

Up to one of the 2 midterm tests can be replaced or improved during the delayed completion period.

20. Learning materials

https://www.filozofia.bme.hu/

1. Subject name	Economic Analysis of Technological Processes						
2. Subject name in Hungarian	Műszaki folyamatok közgazdasági elemzése			3. Role	ec		
4. Code	GT30MS02	5. Evaluation type	m	6. Credits	2		
7. Weekly contact hours	2 lecture	0 practice	0 lab	8. Curriculum	JKL		
9. Working hours for fulfill	ing the requiremer	nts of the subject			60 hours		
Contact hours	28 hours	Preparation for seminars	0 hours	Homework	0 hours		
Reading written materials	20 hours	Midterm preparation	12 hours	Exam preparation	0 hours		
10. Department	Department of Ed	conomics					
11. Responsible lecturer	Dr. Major Iván						
12. Lecturers	Dr. Vigh László						
	-(-)-;						
13. Prerequisites	-(-)-; -(-)-						

14. Description of lectures

In everyday practice - unfortunately - a technical and economic solution to a problem they are looking separately, in extreme cases, the experts of the two areas do not understand each other's language. The object In this context, we are trying to link these two disciplines, primarily from the economic point of view. In doing so, several technical processes (production, innovation, raw material management (costs), etc.) from an economic point of view, we show the relevant economic aspects. In addition, we examine the market environment of companies, which has a decisive impact on product sales and revenue. Our goal is for future engineers to recognize the economic elements of their activities, which will certainly make the acceptance of their products easier.

15. Description of practices

16. Description of laboratory practices

17. Learning outcomes

a) Knowledge:

- Knows the role of the production process, the cost of technology.
- Knows the benefits of capacity utilization and economies of scale.
- Knows the market environment of companies and its impact on production and sales activities.
- Knows the relationship between technology and market structures.
- Knows the potential and benefits of technological innovation, innovation in the markets.

b) Skills:

- Ability to design, organize and conduct independent learning.
- Is able to apply the general and specific economics principles, rules, relationships, procedures in solving problems in the technical field.
- Is capable of complex planning and management of the use of technical and economic resources.
- Is able to identify the external market environment and its changes.
- Is able to analyze and evaluate market opportunities.
- Is able to theoretically base economic decisions.

c) Attitude:

- Collaborates with the instructor and student fellows to expand knowledge.
- Expands your knowledge through continuous knowledge.
- Open to the use of information technology tools.
- Seek to understand the economic tools needed to solve technical problems.
- Strives for accurate and error-free task solving.

d) Autonomy and responsibility:

- Openly accepts well-founded critical remarks.
- Independently performs the analysis of economic problems, the evaluation of related tools.
- Openly accept well-founded critical remarks.
- Uses his systemic approach in his thinking.

18. Requirements, way to determine a grade (obtain a signature)

Learning outcomes are assessed on the basis of two mid-term tests: a complex, written assessment of knowledge, skills, attitudes, and independence and responsibility types of the subject in the form of midterm tests. The tests are on the one hand test questions, which are

Master Programme (MSc) transportation.bme.hu Page 103/110 Version: 03. 12. 2019.

the interpretation of certain concepts and the connection between them, as well as the calculation tasks, which examine the problem-solving-ability. The topic of tests is determined by the lecturer, the available working time is 45 minutes/test. A prerequisite for obtaining a midterm grade is that the student does not have to make a replacement in the case of half of the midterm tests (i.e. one student has to reach at least 40% from one midterm test). If the student does not participate in any of the midterm tests, the course will be assessed as "Not fulfilled" (based on Code of Studies). 50-50% of the results of the two midterm test scores are counted in the final grade.

19. Retake and delayed completion

Midterm tests can be replaced once during the term. In the delayed completion period, according to the Code of Studies, the midterm tests may be supplemented by the paying a delayed completion fee.

20. Learning materials

http://kgt.bme.hu/

1. Subject name	Investme	nts			
2. Subject name in Hungarian	Befektetések			3. Role	ec
4. Code	GT35M004	5. Evaluation type	m	6. Credits	2
7. Weekly contact hours	2 lecture	0 practice	0 lab	8. Curriculum	JKL
9. Working hours for fulfilli	ing the requiremer	nts of the subject			60 hours
Contact hours	28 hours	Preparation for seminars	8 hours	Homework	0 hours
Reading written materials	0 hours	Midterm preparation	24 hours	Exam preparation	0 hours
10. Department	Department of Fi	nance			
11. Responsible lecturer	Dr. Bethlendi And	Irás			
12. Lecturers	Póra András				
13. Prerequisites	-(-)-; -(-)-; -(-)-				

14. Description of lectures

The main objective of the course is to familiarize students with: the operation of stock markets, stock exchanges, institutions and indexes on the market, the basic theoretical background of stock analysis, its main methods, and the main portfolio management strategies. During the semester, emphasis will be placed on the methodology of fundamental stock analysis.

15. Description of practices

16. Description of laboratory practices

17. Learning outcomes

a) Knowledge:

- Knows the widely used problem-solving techniques for research or scientific work.
- Knows the management tools and methods related to management, and the legislation needed to practice the profession.

b) Skills:

Being able to design and manage the use of technical, economic, environmental, and human resources.

c) Attitude:

- Being open and responsive to the knowledge and acceptance of professional, technological development and innovation in the field, and to the provision of authentic mediation.
- Seeks to adhere to and adhere to the ethical principles of work and organizational culture, and to compliance with quality requirements.

d) Autonomy and responsibilit:

- Takes decisions carefully, in consultation with representatives of other fields of expertise (primarily legal, economic, energy and environmental), with full responsibility.
- Being responsible for sustainability, health and environmental awareness.
- Decisions take into account the principles and principles of environmental protection, quality, consumer protection, product liability, equal access, health and safety at work, technical, economic and legal regulations, and engineering.

18. Requirements, way to determine a grade (obtain a signature)

1st midterm test from the first quarter. 2nd midterm test from the second quarter. All midterm test are 45 minutes long for 50 points; Multiple choice tests and calculation tasks.

19. Retake and delayed completion

Both midterm test can be rewritten by once.

20. Learning materials

http://www.finance.bme.hu/

Version: 03. 12. 2019.

BUDAPEST UNIVERSITY OF TECHNOLOGY AND ECONOMICS Faculty of Transportation Engineering and Vehicle Engineering

1. Subject name	Leadership and Applied Management Psychology						
2. Subject name in Hungarian	Alkalmazott vezetéspszichológia 3. Role				ес		
4. Code	GT52MS01	5. Evaluation type	m	6. Credits	2		
7. Weekly contact hours	2 lecture	0 practice	0 lab	8. Curriculum	JKL		
9. Working hours for fulfill	ing the requireme	ents of the subject			60 hours		
Contact hours	28 hours	Preparation for seminars	0 hours	Homework	32 hours		
Reading written materials	0 hours	Midterm preparation	0 hours	Exam preparation	0 hours		
10. Department	Department of E	rgonomics and Psychol	ogy				
11. Responsible lecturer	Dr. Répáczki Rita						
12. Lecturers	Dr. Hámornik Ba	alázs Péter					
13. Prerequisites	-(-)-; -(-)-; -(-)-						

14. Description of lectures

The aim of the subject is to develop practical skills in addition to the theoretical knowledge of leadership psychology. Within this, the issues of the process of managerial maturity, the managerial personality, the role and the role are also elaborated. The aim is also to develop practical skills, the importance of which is important for effective leadership.

15. Description of practices

16. Description of laboratory practices

17. Learning outcomes

a) Knowledge:

- Knows the widely used problem-solving techniques for research or scientific work.
- Knows the management tools and methods related to management, and the legislation needed to practice the profession.

b) Skills:

Being able to design and manage the use of technical, economic, environmental, and human resources.

c) Attitude:

- Being open and responsive to the knowledge and acceptance of professional, technological development and innovation in the field, and to the provision of authentic mediation.
- Seeks to adhere to and adhere to the ethical principles of work and organizational culture, and to compliance with quality requirements.
- d) Autonomy and responsibility:
 - Takes decisions carefully, in consultation with representatives of other fields of expertise (primarily legal, economic, energy and environmental), with full responsibility.
 - Being responsible for sustainability, health and environmental awareness.
 - Decisions take into account the principles and principles of environmental protection, quality, consumer protection, product liability, equal access, health and safety at work, technical, economic and legal regulations, and engineering.

18. Requirements, way to determine a grade (obtain a signature)

Participation in 70% of the lessons, preparation of two individual reports.

19. Retake and delayed completion

According to Code of Studies.

20. Learning materials

http://www.erg.bme.hu/

9. Working hours for fulfilling the requirements of the subject Contact hours 28 hours Preparation for seminars Reading written materials 0 hours Midterm preparation 12 hours Exam preparation 0 hours	1. Subject name	Managerial Accounting						
7. Weekly contact hours 2 lecture 0 practice 0 lab 8. Curriculum JKL 9. Working hours for fulfilling the requirements of the subject 60 h Contact hours 28 hours Preparation for seminars 0 hours Homework 12 h Reading written materials 0 hours Preparation 12 hours Exam preparation 0 hours	•	Vezetői számvitel 3. Role						
9. Working hours for fulfilling the requirements of the subject Contact hours 28 hours Preparation for seminars Reading written materials 0 hours Midterm preparation 12 hours Exam preparation 0 hours	4. Code	GT35M005	5. Evaluation type	m	6. Credits	2		
Contact hours 28 hours Preparation for seminars 0 hours Homework 12 hours Reading written materials 0 hours Midterm preparation 12 hours Exam preparation 0 hours	7. Weekly contact hours	2 lecture	0 practice	0 lab	8. Curriculum	JKL		
Reading written materials 0 hours 5 seminars 0 hours 12 hours 13 hours 14 hours 15 hours 15 hours 15 hours 15 hours 15 hours 15 hours 16 hours 16 hours 16 hours 16 hours 17 h	9. Working hours for fulfill	ing the requirem	ents of the subject			60 hours		
materials 0 hours preparation 12 hours Exam preparation 0 ho	Contact hours	28 hours		0 hours	Homework	12 hours		
10. Department Department of Finance		0 hours		12 hours	Exam preparation	0 hours		
Department of Finance	10. Department	Department of F	inance					
11. Responsible lecturer Dr. Böcskei Elvira	11. Responsible lecturer	Dr. Böcskei Elvi	ra					
12. Lecturers Dr. Böcskei Elvira	12. Lecturers	Dr. Böcskei Elvi	ira					
	12. Lecturers 13. Prerequisites	Dr. Böcskei Elvi -(-)-; -(-)-; -(-)-	ira					

14. Description of lectures

Systematic, practice-oriented acquisition of close and contact topics in managerial accounting from theoretical and methodological knowledge of traditional cost management and responsible management accounting to new approaches.

15. Description of practices

16. Description of laboratory practices

17. Learning outcomes

a) Knowledge:

- Knows the widely used problem-solving techniques for research or scientific work.
- Knows the management tools and methods related to management, and the legislation needed to practice the profession.

b) Skills:

Being able to design and manage the use of technical, economic, environmental, and human resources.

c) Attitude:

- Being open and responsive to the knowledge and acceptance of professional, technological development and innovation in the field, and to the provision of authentic mediation.
- Seeks to adhere to and adhere to the ethical principles of work and organizational culture, and to compliance with quality requirements.

d) Autonomy and responsibility:

- Takes decisions carefully, in consultation with representatives of other fields of expertise (primarily legal, economic, energy and environmental), with full responsibility.
- Being responsible for sustainability, health and environmental awareness.
- Decisions take into account the principles and principles of environmental protection, quality, consumer protection, product liability, equal access, health and safety at work, technical, economic and legal regulations, and engineering.

18. Requirements, way to determine a grade (obtain a signature)

Semester tasks:

- 1. A midterm grade can be obtained with a substantial mid-term job, which means that students will attend 70% of the lecture, and the lesson tasks received at the moodle will be solved on the day of the lecture, no later than midnight. (The hourly tasks allow you to reach 15 * 4 = 60 points, this is already sufficient. You can upload individual and group standalone tasks in the moodle until the deadline for each task. (You can also get 60 points for independent tasks that can be added in full. for points earned from hourly work if it reaches or exceeds 40 points The marks of the semester's performance that can be assessed in this way will be added to Neptune by end of last but one week and students will be exempt from writing in their home.
- 2. If during the semester you are unable or unwilling to obtain the task in the manner described in point 1, you can complete the subject with a successful solution of at least 50% on a midterm test what is located on the moodle interface. In this case, a midterm grade can be improved by one grade from the acquired intermediate points.

19. Retake and delayed completion

The midterm can be rewritten once.

20. Learning materials

http://www.finance.bme.hu/

Master Programme (MSc) transportation.bme.hu Page 107/110 Version: 03. 12. 2019.

Subject description

1. Subject name	Quality Management						
2. Subject name in Hungarian	Minőségmenedz	sment	3. Role	ес			
4. Code	GT20M002	5. Evaluation type	m	6. Credits	2		
7. Weekly contact hours	2 lecture	0 practice	0 lab	8. Curriculum	JKL		
9. Working hours for fulfill	ing the requireme	ents of the subject			60 hours		
Contact hours	28 hours	Preparation for seminars	4 hours	Homework	12 hours		
Reading written materials	0 hours	Midterm preparation	16 hours	Exam preparation	0 hours		
10. Department	Department of M	lanagement and Corpor	ate Economics	3			
11. Responsible lecturer	Dr. Kövesi János						
12. Lecturers	Dr. Topár József, Erdei János						
	().						
13. Prerequisites	-(-)-; -(-)-; -(-)-						

14. Description of lectures

Within the framework of the subject, students will become familiar with current issues and methods of developing quality management systems. They get an overview of the quality philosophies applied in the production sectors and the basics of quality management methods that support their implementation.

15. Description of practices

16. Description of laboratory practices

17. Learning outcomes

a) Knowledge:

- Knows the widely used problem-solving techniques for research or scientific work.
- Knows the management tools and methods related to management, and the legislation needed to practice the profession.

b) Skills:

Being able to design and manage the use of technical, economic, environmental, and human resources.

c) Attitude:

- Being open and responsive to the knowledge and acceptance of professional, technological development and innovation in the field, and to the provision of authentic mediation.
- Seeks to adhere to and adhere to the ethical principles of work and organizational culture, and to compliance with quality requirements.

d) Autonomy and responsibility:

- Takes decisions carefully, in consultation with representatives of other fields of expertise (primarily legal, economic, energy and environmental), with full responsibility.
- Being responsible for sustainability, health and environmental awareness.
- Decisions take into account the principles and principles of environmental protection, quality, consumer protection, product liability, equal access, health and safety at work, technical, economic and legal regulations, and engineering.

18. Requirements, way to determine a grade (obtain a signature)

The subject ends with a mid-term grade. 80% of the grade will be determined by the results of the midterm tests held in the semester and 20% by the group or individual task result. Information about the task will be published on the presentations and on the briefings available on the website. The task is mandatory. Without this, the requirements of the subject cannot be met. The task must be submitted electronically (by e-mail) by the deadline set by the lecturer. Midterm test are 50-50 point each, task is with a maximum of 20 points. Criteria: a minimum of 45 points from the two midterms and a minimum of 18 points on each midterm test, submission of the task. Final grade: sum of midterm scores * 0.8 + task score.

19. Retake and delayed completion

Midterms can be rewritten during the delayed completion period in accordance with the regulations of Code of Studies. There is no possibility to delayed complete the semester task.

20. Learning materials

http://mvt.bme.hu/

Master Programme (MSc) transportation.bme.hu Page 108/110 Version: 03. 12. 2019.

Subject description

1. Subject name	Social and	d Visual Com	municat	ion	
2. Subject name in Hungarian	Társadalmi és viz	zuális kommunikáció		3. Role	ec
4. Code	GT43MS02	5. Evaluation type	m	6. Credits	2
7. Weekly contact hours	2 lecture	0 practice	0 lab	8. Curriculum	JKL
9. Working hours for fulfilli	ing the requiremer	nts of the subject			60 hours
Contact hours	28 hours	Preparation for seminars	8 hours	Homework	0 hours
Reading written materials	0 hours	Midterm preparation	24 hours	Exam preparation	0 hours
10. Department	Department of Sc	ociology and Communic	cation		
11. Responsible lecturer	Dr. Bárány Tibor				
12. Lecturers	Dr. Szabó Levent	te			
13. Prerequisites	-(-)-; -(-)-; -(-)-				

14. Description of lectures

It is impossible to communicate! And it is impossible to communicate... The general and social framework of communication. What is communication? Possible definitions, concepts. Disaster images. Representations in the media. Communication as an exchange of information. The information that is unlikely ... And the disorder that increases the information? Shannon's model. Communication as reporting property. Information you didn't want to inform? Communicative pictures? Barnlund's model. Communication as interaction. The group is above all... Illusion that consensus is emerging? Newcomb's model. Communication as participation. The ingenious stupid ants. Participation in incomprehensible group communication. Horányi's theory. Communicated. The user of the device is communicating, revolutionizing the pegasus and arbitrary symbols. Code and social systems. Politics, science, economy, art speak different languages? The institutional reality. When money is not in the tree. Image theory, perception theory. Why is the image effective? What are visual illusions about? The formation of writing. From pictorial representation to no-show signs. The agents of social communication. Rational roles and irrational individuality? A summary of social communication.

15. Description of practices

16. Description of laboratory practices

17. Learning outcomes

a) Knowledge:

- He / she knows all the important elements of the concept of social science, understands the relationships that underlie the scientific interpretation of society and social communication.
- You know and understand the operating mechanisms of social phenomena and subsystems studied by communication and media science.

b) Skills:

- Is able to compare the basic theories and concepts of social communication, to elaborate rational arguments, ie to form opinions and defend their opinions during the various stages of communication.
- In the field of communication and media research, it is able to make realistic value judgments based on the processed information and to formulate independent proposals based on the conclusions drawn from them.

c) Attitude:

- It accepts that cultural phenomena are historically and socially defined and variable.
- Consciously represents the methods he uses in his own profession and accepts the different methodological features of other disciplines.
- Open to all forms of professional innovation, inclusive, but not mindful of theoretical, practical and methodological innovations.
 d) Autonomy and responsibility:
 - It displays its views as a sovereign player in professional and social forums, and represents its profession, organization and professional team responsibly.

18. Requirements, way to determine a grade (obtain a signature)

Two midterm tests must be written (with at least pass (2) assessments) in the course of the study period, and all of the processed texts can be downloaded on the website of the course. The curriculum processed at each lecture will appear separately on the website of the course after the given lecture (so the obligatory readings for the given midterm test will be gathered here).

Points for each midterm test can be increased by 1-1, 3-3, by answering the question in hours (1st midterm can be increased by one of the 3 hours prior to 1st midterm, the 2nd midterm can be increased by one of the 3 between 1st and 2nd midterm) with an hourly response). Individual performance with a thesis: discussed in individual consultations. This option is for those who want to deal with some of the topics in addition to the opportunities provided by the lessons, they need extra performance (eg I would like to present my thesis at a Scientific

Master Programme (MSc) transportation.bme.hu Page 109/110 Version: 03. 12. 2019.

Student Conference (TDK)). Conditions: until the time of the first midterm, the choice of this alternative must be agreed with the instructor, a sketch of the ideas must be prepared, and the possibility of writing the thesis should be discussed in a personal consultation. After that, at least two times the subject has to be consulted on the process, the progress of the text, and at the end of the semester the completed thesis will be discussed, evaluated and, if necessary, additional opportunities beyond the semester will be assessed (eg participation in TDK). The thesis must be submitted by the specified date. Visiting the lessons: according to Code of Studies.

The components of the semester grade are: 1st midterm 50% and 2nd midterm 50%.

19. Retake and delayed completion

The condition for participating in the supplementary midterm test is to fulfill the 1st midterm test (with a minimum of pass (2) result). Replacement options: 2 (see Semester Scheduled Program). Both midterms are rewritable for the purpose of increasing the purpose of increasing the mark, and the final mark takes the best results. The results can be viewed on the course website and discussed at the weekly consultation time or by email consultation.

20. Learning materials

https://szoc.bme.hu/

1. Subject name	Technolo	gy Managem	ent		
2. Subject name in Hungarian	Technológiamenedzsment			3. Role	ес
4. Code	GT20M005	5. Evaluation type	m	6. Credits	2
7. Weekly contact hours	2 lecture	0 practice	0 lab	8. Curriculum	JKL
9. Working hours for fulfill	ing the requireme	nts of the subject			60 hours
Contact hours	28 hours	Preparation for seminars	4 hours	Homework	0 hours
Reading written materials	12 hours	Midterm preparation	16 hours	Exam preparation	0 hours
10. Department	Department of M	lanagement and Corpor	ate Economics	.	
11. Responsible lecturer	Dr. Pataki Béla				
12. Lecturers	Dr. Pataki Béla				
13. Prerequisites	-(-)-; -(-)-; -(-)-				

14. Description of lectures

Course objectives:

- highlight the fundamental importance of technology for the successful operation of the organization;
- to promote a deeper understanding of the competitive nature of technology;
- introduce some of the best practices in technology management.

15. Description of practices

16. Description of laboratory practices

17. Learning outcomes

a) Knowledge:

- You will be aware of the competitive nature of technology.
- Understand the role of technology and engineering in the success of organizations.
- You will know some of the best practices in technology management.

b) Skills:

- Will be able to carry out his engineering tasks taking into account business, economic and management aspects.
- Being in a technology area with a lower level managerial position will be able to perform basic engineering manager tasks.

c) Attitude:

- He strives to put his engineering skills into a business, economic, and management context.
- Responsive to innovation, constant monitoring of technical progress, active participation in development.
- d) Autonomy and responsibility:
 - He can make his decisions carefully, in consultation with representatives of other disciplines.

18. Requirements, way to determine a grade (obtain a signature)

To complete the subject, students need to write two, 30-minute long, max. 50-50-point midterm tests. The midterm grade is the total score available for the two midterm tests. There is no score limit to be met in any midterm tests.

19. Retake and delayed completion

Each midterm tests can be written immediately after each other.

20. Learning materials

http://mvt.bme.hu/